Children and AIDS Country Fact Sheets 2009





Children and AIDS: Country Fact Sheets 2009

Companion to the Fourth Stocktaking Report

These country fact sheets were prepared by Priscilla Akwara, Danielle Burke and Carl-Johan Lundgren, Statistics and Monitoring Section, Division of Policy and Practice, UNICEF.

Cover photo: © UNICEF/NYHQ2009-0332/Nesbitt.

UNAIDS, the Joint United Nations Programme on HIV/AIDS, brings together the efforts and resources of 10 UN system organizations to the global AIDS response. Co-sponsors include UNHCR, UNICEF, WFP, UNDP, UNFPA, UNODC, ILO, UNESCO, WHO and the World Bank. Based in Geneva, the UNAIDS secretariat works on the ground in more than 75 countries worldwide.





CONTENTS

Page iii	Note on the estimates
Page iv	Definitions and methodology
Page v	Notes on country data
Page vi	Note on zeros in charts
Page 1	Country fact sheets
Page 1	Afghanistan
Page 2	Albania
Page 3	Algeria
Page 4	Angola
Page 5	Antigua and Barbuda
Page 6	Argentina
Page 7	Armenia
Page 8	Azerbaijan
Page 9	Bahamas
Page 10	Bahrain
Page 11	Bangladesh
Page 12	Barbados
Page 13	Belarus
Page 14	Belize
Page 15	Benin
Page 16	Bhutan
Page 17	Bolivia (Plurinational State of)
Page 18	Bosnia and Herzegovina
Page 19	Botswana
Page 20	Brazil
Page 21	Brunei Darussalam
Page 22	Bulgaria
Page 23	Burkina Faso
Page 24	Burundi
Page 25	Cambodia
Page 26	Cameroon
Page 27	Cape Verde
Page 28	Central African Republic
Page 29	Chad
Page 30	Chile
Page 31	China
Page 32	Colombia
Page 33	Comoros
Page 34	Cook Islands
Page 35	Costa Rica
Page 36	Côte d'Ivoire
Page 37	Croatia
Page 38	Cuba
Page 39	Democratic People's Republic of Korea
Page 40	Democratic Republic of the Congo
Page 41	Djibouti
Page 42	Dominica
Page 43	Dominican Republic
Page 44	Ecuador
Page 45	Egypt

Page 46	El Salvador	Page 103	Palau
Page 47	Equatorial Guinea	Page 104	Panama
Page 48	Eritrea	Page 105	Papua New Guinea
Page 49	Ethiopia	Page 106	Paraguay
Page 50	Fiji	Page 107	Peru
Page 51	Gabon	Page 108	Philippines
Page 52	Gambia	Page 109	Qatar
Page 53	Georgia	Page 110	Republic of the Congo
Page 54	Ghana	Page 111	Republic of Korea
Page 55	Grenada	Page 112	Republic of Moldova
Page 56	Guatemala	Page 113	Romania
Page 57	Guinea	Page 114	Russian Federation
Page 58	Guinea-Bissau	Page 115	Rwanda
Page 59	Guyana	Page 116	Saint Kitts and Nevis
Page 60	Haiti	Page 117	Saint Lucia
Page 61	Honduras	Page 118	Saint Vincent and the Grenadines
Page 62	India	Page 119	Samoa
Page 63	Indonesia	Page 120	Sao Tome and Principe
Page 64	Iran (Islamic Republic of)	Page 121	Saudi Arabia
Page 65	Iraq	Page 122	Senegal
Page 66	Jamaica	Page 123	Serbia
Page 67	Jordan	Page 124	Seychelles
Page 68	Kazakhstan	Page 125	Sierra Leone
Page 69	Kenya	Page 126	Singapore
Page 70	Kiribati	Page 127	Solomon Islands
Page 71	Kuwait	Page 128	Somalia
Page 72	Kyrgyzstan	Page 129	South Africa
Page 73	Lao People's Democratic Republic	Page 130	Sri Lanka
Page 74	Lebanon	Page 131	Sudan
Page 75	Lesotho	Page 132	Suriname
Page 76	Liberia	Page 133	Swaziland
Page 77	Libyan Arab Jamahiriya	Page 134	Syrian Arab Republic
Page 78	Madagascar	Page 135	Tajikistan
Page 79	Malawi	Page 136	Thailand
Page 80	Malaysia	Page 137	The former Yugoslav Republic of Macedonia
Page 81	Maldives Mali	Page 138	Timor-Leste
Page 82	Marshall Islands	Page 139	Togo
Page 83	Mauritania	Page 140	Tonga
Page 84	Mauritius	Page 141	Trinidad and Tobago
Page 85	Mexico	Page 142	Tunisia
Page 86	Micronesia (Federated States of)	Page 143	Turkey
Page 87	Mongolia	Page 144	Turkmenistan
Page 88	Mongona Montenegro	Page 145	Tuvalu
Page 89 Page 90	Morocco	Page 146	Uganda
Page 90 Page 91	Mozambique	Page 147	Ukraine
Page 92	Myanmar	Page 148	United Arab Emirates
Page 93	Namibia	Page 149	United Republic of Tanzania
Page 94	Nauru	Page 150	Uruguay Uzbekistan
Page 95	Nepal	Page 151	
Page 96	Nicaragua	Page 152	Vanuatu Venezuela (Bolivarian Republic of)
Page 97	Niger	Page 153	Viet Nam
Page 98	Nigeria	Page 154 Page 155	Yemen
Page 99	Niue	Page 155 Page 156	Zambia
Page 100	Occupied Palestinian Territory	Page 156 Page 157	Zimbabwe
Page 100	Oman	Page 157	
Page 102	Pakistan		List of Asymptot
		Page 158	List of Acronyms

CHILDREN AND AIDS: COUNTRY FACT SHEETS 2009

The Children and AIDS Fact Sheets in this publication reflect the situation of children affected by AIDS in low- and middle-income countries and territories. They capture the minimum data needed to monitor progress associated with Unite for Children, Unite against AIDS in relation to the 'Four Ps': Prevent mother-to-child transmission of HIV; Provide paediatric treatment; Prevent infection among adolescents and young people; and Protect and support children affected by HIV and AIDS. The fact sheets contain statistics currently available in UNICEF global databases on key indicators for children and AIDS. These databases contain only statistically sound and nationally representative data from household surveys, including Multiple Indicator Cluster Surveys (MICS) and Demographic and Health Surveys (DHS), and national programme statistics.

The statistics in the fact sheets include estimates and indicators:

- The estimates are generated from statistical models and are used to establish the magnitude of the problem; they are included in the fact sheets for informational purposes.
- The indicators are collected at the country level through population-based surveys or programme data. They provide data regarding a country's response to a particular issue associated with the epidemic and are used to monitor changes over time. The indicators included in the fact sheets are the primary indicators required for the United Nations General Assembly Special Session (UNGASS) on HIV and AIDS reporting or other global commitments. Where trend data exist, graphs are included in the fact sheets to show changes in coverage or service delivery over time for selected indicators.

NOTE ON THE ESTIMATES

In 2009, the Joint United Nations Programme on HIV/AIDS (UNAIDS) and the World Health Organization (WHO) refined the HIV and AIDS estimation methodology to reflect more reliable data available from population-based surveys, expanded national sentinel surveillance systems and programme service statistics in a number of countries. As a result, UNAIDS has retrospectively generated new estimates for prevention of mother-to-child transmission (PMTCT) and paediatric HIV treatment needs for past years based on the refined methodology. To achieve consistency and establish a comparative measurement of progress, trend analyses must be recalculated using only the newly generated estimates. As new data become available, however, estimates are regularly updated. New country estimates of the numbers of people living with HIV, rates of HIV prevalence, and the estimated numbers of children who have lost one or both parents due to all causes or to AIDS will be published in the forthcoming 2010 Report on the Global AIDS Epidemic. However, with the release of the 2009 AIDS Epidemic Update, global and regional estimates on these items were updated and published in the Children and AIDS: Fourth Stocktaking Report, 2009. Similarly, global estimates of the number of women needing PMTCT services have been refined, and the coverage rates reported for 2004, 2005, 2006 and 2007 have thus been recalculated using the newly generated estimates. These estimates include the most recent countryreported data from 2008. The methods and assumptions of the UNAIDS and WHO estimation model continue to evolve and are regularly updated as new data become available. Improved country data on HIV prevalence also contribute to revising and updating the model over time. Estimates on the HIV treatment needs of children under 15 years old are now available and have been included; these estimates are based on the best available data at the time of publication. Guidelines on antiretroviral treatment to prevent mother-to-child transmission of HIV and on antiretroviral therapy for children will be reviewed at the end of 2009 in the light of new evidence, which may lead to changes in the estimation assumptions and methods. The improvements in data collection may also allow the model parameters to be better adjusted to reflect the programmatic impact of PMTCT interventions on the number of children newly infected with HIV.

Overall, the latest estimates by UNAIDS and WHO of PMTCT need and the number of children living with HIV for 2008 are lower than estimates published in previous reports. The differences between these newly generated estimates and previously published estimates are not related to trends over time, and are therefore not comparable. Further, updated regional estimates on the numbers of people living with HIV, rates of HIV prevalence and estimated numbers of children who have lost one or both parents due to all causes or to AIDS are not comparable to estimates published in previous years. Trends over time may be assessed, however, using UNAIDS methodological revisions applied retrospectively to earlier HIV prevalence data.

More details about the data and specific countries' reporting can be found in *Towards Universal Access: Scaling up priority HIV/AIDS interventions in the health sector – Progress Report 2009, the 2009 AIDS Epidemic Update, and Children and AIDS: Fourth Stocktaking Report, 2009*; details about methodology for HIV estimates are available at <www.unaids.org>.

DEFINITIONS AND METHODOLOGY

General

• Estimated adult HIV prevalence rate: Percentage of adults aged 15–49 living with HIV as of 2007.

Prevent mother-to-child transmission of HIV

- Antenatal care coverage: Percentage of women aged 15–49 who were attended at least once during pregnancy by skilled health personnel, i.e., doctors, nurses or midwives. These data are collected from household surveys, including DHS and MICS.
- Estimated number of births per year: Estimated number of live births in 2008.
- Estimated number of HIV+ pregnant women: Estimated number of pregnant women living with HIV as of 2008.
- Number and % of HIV+ pregnant women receiving ARVs for PMTCT: Number of pregnant women who tested positive for HIV during visits to antenatal clinics and were provided with antiretroviral (ARV) drugs to prevent motherto-child transmission of HIV. The percentage of HIV-infected women who received ARVs for PMTCT is calculated by dividing the reported number of HIV-infected pregnant women who received ARVs for PMTCT by the estimated unrounded number of HIV-infected pregnant women in 2008. The point estimates and ranges are given for countries with a generalized epidemic, whereas only ranges are given for countries with a low or concentrated epidemic. Ranges in coverage estimates are based on plausibility (uncertainty) bounds in the denominator, i.e., the low and high estimated numbers of HIV-infected pregnant women. Because the numerator and denominator are derived from different sources and developed utilizing different methods, care should be taken in interpreting changes over time with respect to this indicator. This is an UNGASS indicator.

Provide paediatric HIV treatment

- Estimated number of children living with HIV: Estimated number of children 0–14 years old living with HIV as of 2007.
- Number and % of infants born to HIV+ women receiving cotrimoxazole prophylaxis within two months of birth: These data are collected from national programme records that include public and private providers. The denominator of the percentage is the estimated number of HIV-positive pregnant women as a proxy for infants in need of cotrimoxazole, while the numerator reflects programme data. Because the numerator and denominator are derived from different sources and developed utilizing different methods, care should be taken in interpreting changes over time with respect to this indicator.
- Number and % of infants born to HIV+ women receiving a virological test for HIV diagnosis within two months of birth: These data are collected from national programme records including public and private providers. The denominator of the percentage is the estimated number of children born to HIVpositive pregnant women. Assuming the ratio of 1 child to 1 mother, the number of HIVexposed children is assumed to be equal to the number of HIV-positive pregnant women.

In addition, because the denominator is based on an estimate, while the numerator is based on programme data, care should be taken in interpreting changes over time with respect to this indicator.

- Estimated number of children in need of ART: Estimated number of children 0–14 years old living with HIV in need of antiretroviral treatment (ART) as of 2008.
- Number and % of children in need receiving ART: Number of children 0–14 years old living with HIV receiving ART as of 2008. These data are collected from national programme records and should include data from public and private providers. The denominator of the percentage is the estimated number of children in need of ART, while the numerator reflects programme data. Because the numerator and denominator are derived from different sources and developed utilizing different methods, care should be taken in interpreting changes over time with respect to this indicator.

Prevent infection among adolescents and young people

- Estimated HIV prevalence among young people aged 15–24: Percentage of young men and women aged 15–24 living with HIV as of 2007. These estimates are generated from statistical models for most countries. More recently, an increasing number of countries that include HIV testing in population-based surveys are reporting from these sources.
- HIV prevalence among most-at-risk populations: Behavioural Surveillance Surveys (BSS) of groups with behaviours that put them at high risk of HIV infection collect these data. These data are also compiled in UNAIDS' 2008 Report on the Global AIDS Epidemic. This is an UNGASS indicator.
- Knowledge of HIV prevention among young people aged 15–24: Percentage of young men and women aged 15–24 who correctly identify the two major ways of preventing the sexual transmission of HIV (using condoms and limiting sex to one faithful, uninfected partner); who reject the two most common local misconceptions about HIV transmission; and who know that a healthy-looking person can transmit HIV. This is an UNGASS and MDG indicator and is collected in household surveys.
- Sex before age 15 among young people aged 15–19: Percentage of young people aged 15–19 who say they had sex before age 15. This is an UNGASS indicator and is collected in household surveys.
- % of young people aged 15–24 who had sex with more than one partner in the last 12 months: Percentage of young men and women aged 15–24 who have had sexual intercourse with more than one partner during the past 12 months. This is an UNGASS indicator and is collected in household surveys.
- % of young people aged 15–24 with multiple partners and who used a condom at last sex: Percentage of young men and women aged 15–24 who had more than one partner during the past 12 months reporting the use of a condom during their last sexual intercourse. This is an UNGASS and MDG indicator and is collected in household surveys.
- % of sex workers who used a condom with their most recent client: Percentage of female and male sex workers reporting the use of a condom with their most recent client. Data for this indicator are collected by BSS. This is an UNGASS indicator.
- % of injecting drug users (IDUs) who used sterile equipment at last injection: Percentage of IDUs reporting the use of sterile injecting equipment the last time they injected. Data for this indicator are collected by BSS. This is an UNGASS indicator.
- % of men who used a condom the last time they had sex with a male partner: Percentage of men reporting the use of a condom the last time they had sexual intercourse with a male partner. Data for this indicator are collected by BSS. This is an UNGASS indicator.

Protect and support children affected by HIV and AIDS

• Estimated number of children orphaned by all causes: Estimated number of children 0–17 years old who have lost one or both parents to any cause as of 2007.

- Estimated number of children orphaned by AIDS: Estimated number of children 0–17 years old who have lost one or both parents to AIDS as of 2007.
- Estimated number of double orphans due to all causes: Estimated number of children 0–17 years old who have lost both their biological mother and father to any cause as of 2007.
- Orphan school attendance ratio: Percentage of children 10–14 years old who have lost both biological parents and are currently attending school as a percentage of children of the same age whose parents are both alive, are living with at least one parent and are attending school. This is an UNGASS and MDG indicator and is collected in household surveys.
- % of orphans receiving external support: Percentage of orphaned and vulnerable children whose households received free basic external support in caring for the child. These data are collected from household surveys.

NOTES ON COUNTRY DATA

For indicators where data are from surveys, the country fact sheets in this publication include data only for countries that conducted nationally representative surveys between 2003 and 2008.

Estimated number of HIV+ pregnant women

 Belarus, Brazil, China, Malawi, Republic of Moldova, Russian Federation, Tajikistan, United Republic of Tanzania, Uruguay: Estimates of the number of pregnant women living with HIV needing antiretrovirals to prevent mother-tochild transmission are currently being reviewed and will be adjusted, as appropriate, based on ongoing data collection and analysis. Therefore, some countries have requested only a range to be published or no needs at all.

Number of HIV+ pregnant women receiving ARVs for PMTCT

- Data for several countries reporting in 2007 were reported from January 2007, but not for the full year to December. The projection to a 12-month period is based on the monthly value (see the following table for these countries and the reported values).
- Armenia (2006): Data source is World Health Organization, Sexually Transmitted Infections and HIV/AIDS Programme, WHO/Europe Survey on HIV/AIDS and Antiretroviral Therapy, 31 December 2006, WHO Regional Office for Europe, Copenhagen, 2007.
- Bangladesh (2006): Data were provided by a non-governmental organization and are not national-level data.
- **Bangladesh** (2008): Data are from the International Centre for Diarrhoeal Disease Research, Bangladesh, prevention of parent-tochild transmission pilot site.
- **Bolivia (Plurinational State of)** (2008): Data are for women diagnosed in Departmental Centres of Reference and Surveillance.

Countries for which the numbers of HIV-infected pregnant women who received ARVs for PMTCT are projected

Country	Date and month of reported value	Reported value
Cameroon	January–October 2007	6,263
Central African Republic	January–June 2007	1,857
Côte d'Ivoire	January–July 2007	1,890
Eritrea	January–October 2007	140
Gambia	January–September 2007	100
Guinea	January–September 2007	509
Jamaica	January–June 2007	146
Kenya	January–June 2007	26,429
Myanmar	January–October 2007	1,067
Niger	January–June 2007	503
Panama	January–September 2007	53
Paraguay	January-November 2007	129
Rwanda	January-November 2007	5,945
South Africa	January–September 2007	95,373

- Burundi (2008) and Iran (Islamic Republic of) (2008): Reporting period is from September 2007–August 2008.
- China (2007): From 271 programme counties, January–September 2007.
- China (2008): Data are collected from 333 priority counties out of a total of 2,860.
- Fiji (2008): Data are from the three antenatal care clinics based at the three tertiary level hospitals, January–December 2008.
- Haiti (2008): Data sources are from the United States President's Emergency Plan for AIDS Relief (PEPFAR) database and the Sogebank Foundation (Global Fund), January–December 2008.
- **Malawi** (2008): The 2008 reporting system for PMTCT services did not provide for combination antiretroviral regimen prophylaxis. However, through the 2008 National HIV Situation Analysis, data on combination regimens were collected from five health centres.
- **Papua New Guinea** (2006): Data were collected only from Port Moresby Hospital; these data do not reflect national-level data.
- Sudan (2007): Northern Sudan reported 3 HIV-positive pregnant women receiving ARVs for PMTCT for August–December 2007, and Southern Sudan reported 6 for January–December 2007, giving a total of 9.
- Sudan (2008): Two separate reports were received from the Sudan: Northern Sudan reported 68 HIV-positive pregnant women receiving ARVs for PMTCT for the period between 2007 and 2008; Southern Sudan was not able to report on this indicator because the PMTCT programme is just being implemented.
- **Swaziland** (2008): Data may include 'double-counting', i.e., if a woman's CD4 count falls below the normal level (350 per mm2), she will be initiated on ART, which means she will be counted twice.
- **Thailand** (2006): In 2006, Thailand indicated that only 80 per cent of data were reported.
- **Thailand** (2008) and **Uganda** (2008): Reporting period is from October 2007–September 2008.

Number of infants born to HIV+ women receiving cotrimoxazole prophylaxis within two months of birth

• **Cameroon (2008)**: Cotrimoxazole prophylaxis is given to mothers upon delivery with instructions to be administered when the baby is 2 months old.

- Democratic Republic of the Congo (2008): This strategy is in the early stages of implementation, and some sites are not yet collecting significant data.
- Liberia (2007): The latest reported data are to September 2007.
- Mozambique (2008): Data are not available due to lack of age-disaggregated data; however, cotrimoxazole prophylaxis is routinely provided to HIV-exposed newborns.
- Myanmar (2008): Data are incomplete. This strategy is in the early stages of implementation, and some sites are not yet collecting significant data.
- **Panama** (2008): Data are from three of four paediatric care clinics.
- Sudan (2007): The most recent data available are from WHO, UNAIDS and UNICEF, Towards Universal Access: Scaling up priority HIV/AIDS interventions in the health sector Progress Report 2008.

Number of infants born to HIV+ women receiving a virological test for HIV diagnosis within two months of birth

- Guinea (2007): Data are reported for January 2007–November 2007.
- Liberia (2007): The latest reported data are to September 2007.

Estimated number of children in need of ART

 Belarus, Brazil, China, Dominican Republic, Malawi, Republic of Moldova, Russian
 Federation, Tajikistan, Uruguay: Estimates of the number of children needing antiretroviral therapy are currently being reviewed and will be adjusted, as appropriate, based on ongoing data collection and analysis. Therefore, some countries have requested only a range to be published or no needs at all.

Number of children in need receiving ART

- Albania (2006), Armenia (2006), Bulgaria (2006) and Croatia (2006): Data source is WHO, Sexually Transmitted Infections and HIV/AIDS Programme, WHO/Europe Survey on HIV/ AIDS and Antiretroviral Therapy, 31 December 2006, WHO Regional Office for Europe, Copenhagen, 2007.
- China (2007): From 271 programme counties, January–September 2007.
- Côte d'Ivoire (2006): Only partial data are reported, from Elizabeth Glaser Pediatric AIDS Foundation and ACONDA-VS, an NGO; nationallevel data are not reflected.
- Eritrea (2007): Data reported for January– October 2007.
- Gabon (2007): Data reported for September– December 2007.
- Guatemala (2007), Guinea (2007), Nicaragua (2007): Data reported for January–November 2007.
- Indonesia (2006) and Lao People's Democratic Republic (2006): Data source is Expanded Inter-Agency Task Team (IATT) on Prevention of HIV Infection in Pregnant Women, Mothers and their

Children, A Report Card on Prevention of Mother-to-ChildTransmission of HIV and Paediatric HIV Care and Treatment in Low- and Middle-Income Countries: Scaling up progress from 2004 to 2005, UNICEF, New York, February 2007.

- Iran (Islamic Republic of) (2007): Data reported for March 2006– February 2007.
- Iran (Islamic Republic of) (2006), Oman (2006) and Russian Federation (2006): Data source is WHO, UNAIDS and UNICEF, Towards Universal Access: Scaling up priority HIV/AIDS interventions in the health sector – Progress Report 2007, WHO, Geneva, 2007.
- Kenya (2007): Data reported for April–September 2007.
- Liberia (2007) and Mali (2007): Data reported for January–August 2007.
- **Papua New Guinea** (2006): Only Port Moresby Hospital data were reported; these data do not reflect national-level data.
- Thailand (2006): Data are from 66 out of 76 provinces.
- Ukraine (2007): Ukrainian legislation states that virological tests for HIV diagnosis are provided to newborns at two and six months from birth. These data include the number of tests, not infants, because a system of monitoring is not in place to collect the number of infants tested.
- Venezuela (Bolivarian Republic of) (2006): Data are reported from WHO Region of the Americas.

% of young people aged 15–24 who have comprehensive knowledge of HIV

- Egypt (2005) and Jordan (2002): Sample included 'ever married women' (instead of all 'all women').
- Indonesia (2007): Sample included 'ever married women' and 'currently married men' (instead of 'all women and men').
- Jordan (2007): Sample included 'ever married women' (instead of 'all women').
- **Republic of Moldova** (2008) and **Romania** (2004): Did not include one component of the indicator.
- **Yemen** (2006): Differs from the standard definition; used 'abstaining from sex' instead of 'limiting sex to one uninfected partner'.

% of young people aged 15–24 with multiple partners and who used a condom at last sex

 Reporting is based on small denominators (typically 25–49 unweighted cases) by the following countries: Armenia (2000), Benin (female value only, 2001), Burkina Faso (2006), Chad (female value only, 1997), Gambia (2006), Ghana (female value only, 2003; and both male and female values, 2006), India (female value only, 2005–2006), Marshall Islands (2007), Nepal (2006), Niger (2006), Peru (2007), Sao Tome and Principe (2006), Serbia (2005), Swaziland (female value only, 2007), The former Yugoslav Republic of Macedonia (2005), Zambia (female value only, 2007) and Zimbabwe (female value only, 2005–2006).

Orphan school attendance ratio

- Reporting of the proportion of orphans aged 10–14 attending school is based on small denominators (typically 25–49 unweighted cases) in the following countries: Bolivia (Plurinational State of) (2003), Burkina Faso (2006), Ghana (1998, 2003 and 2006), Madagascar (1997), Mauritania (2007), Mongolia (2005), Niger (1992), Nigeria (2003) and Senegal (1992–1993 and 2000).
- Indonesia (2002–2003): Sample included 'ever married women' and 'currently married men' (instead of 'all women and men').
- Zambia (2005): Non-orphan rate is based on children 0–14 years old living in households with both biological parents present.

NOTE ON ZEROS IN CHARTS

Where zero was reported as the number of HIV+ pregnant women receiving ARVs for PMTCT and number of children in need receiving ART, please note that only the year of the data – not the zero – is shown in the charts.

Children and AIDS fact sheet: Afghanistan

Estimated adult HIV prevalence rate

PREVENT MOTHER-TO-CHILD TRANSMISSION OF HIV	V	
Antenatal care coverage Source: MICS, 2003		16%
Estimated number of births per year Source: UN Population Division, 2008		1,269,000
Estimated number of HIV+ pregnant women		-
Number and % of HIV+ pregnant women receiving ARVs for PMTCT	-	-

PROVIDE PAEDIATRIC HIV TREATMENT

Estimated number of children living with HIV		-
Number and % of infants born to HIV+ women receiving cotrimoxazole prophylaxis within 2 months of birth	_	_
Number and % of infants born to HIV+ women receiving a virological test for HIV diagnosis within 2 months of birth	-	-
Estimated number of children in need of ART		-
Number and % of children in need receiving ART Source: MOH, 2008	0	-

PREVENT INFECTION AMONG ADOLESCENTS AND YOUNG PEOPLE

Estimated HIV prevalence among young people aged 15–24	M:	-	F:	-	
HIV prevalence among most-at-risk populations Source: UNAIDS, 2008	FSW:	0.0%	IDU:	3.0%	
Knowledge of HIV prevention among young people aged 15–24	M:	-	F:	-	
Sex before age 15 among young people aged 15–19	M:	-	F:	-	
% of young people aged 15–24 who had sex with more than one partner in the last 12 months	M:	-	F:	-	
Condom use at last sex among young people aged 15–24 with multiple partners	M:	-	F:	-	
% of sex workers who used a condom with their most recent client Source: UNAIDS, 2008	M:	-	F:	50%	
% of IDUs who used sterile equipment at last injection Source: UNAIDS, 2008				46%	
% of men who used a condom the last time they had sex with a male partner				_	

PROTECT AND SUPPORT CHILDREN AFFECTED BY HIV AND AIDS

Estimated number of children orphaned by all causes Source: UNAIDS, 2008	2,100,000
Estimated number of children orphaned by AIDS	-
Estimated number of double orphans by all causes Source: UNAIDS, 2008	370,000
Orphan school attendance ratio	-
% of orphans receiving external support	-

M/F = male/female; FSW = female sex workers; IDU = injecting drug users. Dash (-) means data not available.
* Represents the uncertainty range around the estimates.

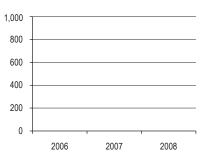
Rev. December 2009

Number of HIV+ pregnant women receiving ARVs for PMTCT

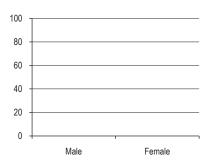
_

1,000 -	
800 -	
600 -	
400 -	
200 -	
0 -	· · · · · · · · · · · · · · · · · · ·

Number of children in need receiving ART



% of young people aged 15–24 with multiple partners and who used a condom at last sex



HIV prevalence among female sex workers (%)

100	1
80	
60	
40	
20	
0	ļ,
	2007

Orphan school attendance ratio 1.5 1.0 0.5

0.0

Children and AIDS fact sheet: Albania

Estimated adult HIV prevalence rate

.

PREVENT MOTHER-TO-CHILD TRANSMISSION OF HIV	,	
Antenatal care coverage Source: MICS, 2005		97%
Estimated number of births per year Source: UN Population Division, 2008		46,000
Estimated number of HIV+ pregnant women		-
Number and % of HIV+ pregnant women receiving ARVs for PMTCT	-	-

PROVIDE PAEDIATRIC HIV TREATMENT

6 . I. M. I.

Estimated number of children living with HIV		-
Number and % of infants born to HIV+ women receiving cotrimoxa prophylaxis within 2 months of birth	zole –	-
Number and % of infants born to HIV+ women receiving a virologion test for HIV diagnosis within 2 months of birth	cal –	-
Estimated number of children in need of ART		-
Number and % of children in need receiving ART Source: MOH-National AIDS Programme, 2008	12	-

PREVENT INFECTION AMONG ADOLESCENTS AND YOUNG PEOPLE

Estimated HIV prevalence among young people aged 15-24	M:	-	F:	-	
HIV prevalence among most-at-risk populations	FSW:	-	IDU:	-	
Knowledge of HIV prevention among young people aged 15–24 Source: MICS, 2005	M:	-	F:	5.6%	
Sex before age 15 among young people aged 15–19	M:	-	F:	-	
% of young people aged 15–24 who had sex with more than one partner in the last 12 months	M:	-	F:	-	
Condom use at last sex among young people aged 15–24 with multiple partners	M:	-	F:	-	
% of sex workers who used a condom with their most recent client	M:	-	F:	-	
% of IDUs who used sterile equipment at last injection Source: BSS, 2005				46%	
% of men who used a condom the last time they had sex with a male partner Source: BSS, 2005				61%	

PROTECT AND SUPPORT CHILDREN AFFECTED BY HIV AND AIDS


Estimated number of children orphaned by all causes	-
Estimated number of children orphaned by AIDS	-
Estimated number of double orphans by all causes	-
Orphan school attendance ratio	-
% of orphans receiving external support	-

M/F = male/female; FSW = female sex workers; IDU = injecting drug users. Dash (-) means data not available. * Represents the uncertainty range around the estimates.

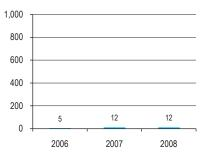
2

Number of HIV+ pregnant women receiving ARVs for PMTCT

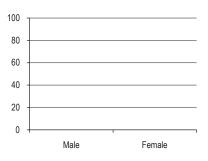
_



Number of children in need receiving ART




% of young people aged 15-24 with multiple partners and who used a condom at last sex



HIV prevalence among female sex workers (%)

100	1
80	
60	
40	
20	
0	ļ

Orphan school attendance ratio



UNICEF, UNAIDS and WHO, Children and AIDS: Country Fact Sheets 2009

Children and AIDS fact sheet: Algeria

e e e e e e e e e e e e e e e e e e e			
Estimated adult HIV prevalence rate		0.1%	_
Source: UNAIDS, 2008			
PREVENT MOTHER-TO-CHILD TRANSMISSION OF HIV			
Antenatal care coverage Source: MICS, 2006		89%	
Estimated number of births per year Source: UN Population Division, 2008		714,000	
Estimated number of HIV+ pregnant women Source: UNAIDS/WHO, 2009		<500 [<200 – 1,600]*	
Number and % of HIV+ pregnant women receiving ARVs for PMTCT Source: MOH, 2008	18	* [1% – 9%]*	
PROVIDE PAEDIATRIC HIV TREATMENT Estimated number of children living with HIV		-	
Number and % of infants born to HIV+ women receiving cotrimoxazole prophylaxis within 2 months of birth	_	_	
Number and % of infants born to HIV+ women receiving a virological test for HIV diagnosis within 2 months of birth	_	_	
Estimated number of children in need of ART Source: UNAIDS/WHO, 2009			
Number and % of children in need receiving ART Source: MOH, 2008	61	* [11% –79%]*	

PREVENT INFECTION AMONG ADOLESCENTS AND YOUNG PEOPLE

Estimated HIV prevalence among young people aged 15–24 Source: UNAIDS, 2008	M:	0.1%	F:	0.1%	
HIV prevalence among most-at-risk populations Source: UNAIDS, 2008	FSW:	4.0%	IDU:	-	
Knowledge of HIV prevention among young people aged 15–24 Source: MICS, 2006	M:	-	F:	13.1%	
Sex before age 15 among young people aged 15–19	M:	-	F:	-	
% of young people aged 15–24 who had sex with more than one partner in the last 12 months	M:	-	F:	-	
Condom use at last sex among young people aged 15–24 with multiple partners	M:	-	F:	-	
% of sex workers who used a condom with their most recent client	M:	-	F:	-	
% of IDUs who used sterile equipment at last injection				-	
% of men who used a condom the last time they had sex with a male partner				_	

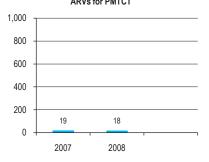
PROTECT AND SUPPORT CHILDREN AFFECTED BY HIV AND AIDS

Estimated number of children orphaned by all causes Source: UNAIDS, 2008	570,000
Estimated number of children orphaned by AIDS	-
Estimated number of double orphans by all causes Source: UNAIDS, 2008	26,000
Orphan school attendance ratio	-
% of orphans receiving external support	-

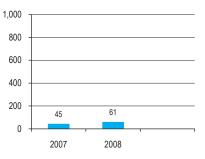
M/F = male/female; FSW = female sex workers; IDU = injecting drug users. Dash (-) means data not available.
* Represents the uncertainty range around the estimates.

Rev. December 2009

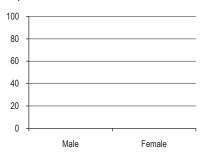
Number of HIV+ pregnant women receiving ARVs for PMTCT



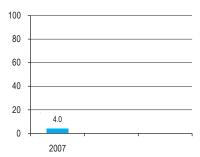
Number of children in need receiving ART

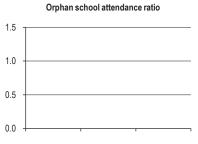


% of young people aged 15-24 with multiple partners and who used a condom at last sex



HIV prevalence among female sex workers (%)





Children and AIDS fact sheet: Angola

Estimated adult HIV prevalence rate	2.1%
Source: UNAIDS, 2008	

FREVENT MOTHER-TO-CHILD TRANSMISSION OF I	11 V		
Antenatal care coverage		80%	
Source: MIS, 2006–2007			
Estimated number of births per year		774,000	
Source: UN Population Division, 2008			
Estimated number of HIV+ pregnant women		16,000	
Source: UNAIDS/WHO, 2009	0.000	[8,000 - 24,000]*	
Number and % of HIV+ pregnant women receiving ARVs for PMTCT Source: MOH. 2008	2,962	19% [12% - 37%]*	
		[.=]	

PROVIDE PAEDIATRIC HIV TREATMENT

Estimated number of children living with HIV Source: UNAIDS, 2008		17,000
Number and % of infants born to HIV+ women receiving cotrimoxazole prophylaxis within 2 months of birth	-	-
Number and % of infants born to HIV+ women receiving a virological test for HIV diagnosis within 2 months of birth	_	-
Estimated number of children in need of ART Source: UNAIDS/WHO, 2009		7,400 [3,900 – 12,000]*
Number and % of children in need receiving ART Source: MOH, 2008	702	9% [6% – 18%]*

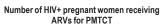
PREVENT INFECTION AMONG ADOLESCENTS AND YOUNG PEOPLE

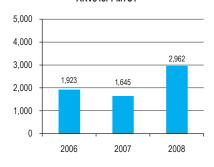
					-
Estimated HIV prevalence among young people aged 15–24 Source: UNAIDS, 2008	M:	0.2%	F:	0.3%	
HIV prevalence among most-at-risk populations Source: UNAIDS, 2008	FSW:	23.1%	IDU:	-	
Knowledge of HIV prevention among young people aged 15–24	M:	-	F:	-	
Sex before age 15 among young people aged 15–19	M:	-	F:	-	
% of young people aged 15–24 who had sex with more than one partner in the last 12 months	M:	-	F:	-	
Condom use at last sex among young people aged 15–24 with multiple partners	M:	-	F:	-	
% of sex workers who used a condom with their most recent client Source: UNAIDS, 2008	M:	-	F:	78%	
% of IDUs who used sterile equipment at last injection				-	
% of men who used a condom the last time they had sex with a male partner				_	

PROTECT AND SUPPORT CHILDREN AFFECTED BY HIV AND AIDS

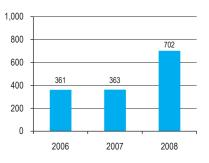
Estimated number of children orphaned by all causes Source: UNAIDS, 2008	1,200,000
Estimated number of children orphaned by AIDS Source: UNAIDS, 2008	50,000
Estimated number of double orphans by all causes Source: UNAIDS, 2008	210,000
Orphan school attendance ratio	-
% of orphans receiving external support	-

M/F = male/female; FSW = female sex workers; IDU = injecting drug users. Dash (-) means data not available.
* Represents the uncertainty range around the estimates.

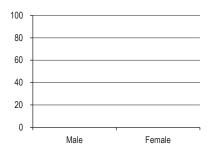




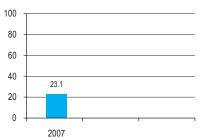
Number of children in need receiving ART

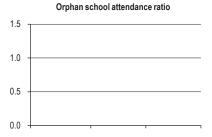


% of young people aged 15–24 with multiple partners and who used a condom at last sex



HIV prevalence among female sex workers (%)





Children and AIDS fact sheet: Antigua and Barbuda

Estimated adult HIV prevalence rate

PREVENT MOTHER-TO-CHILD TRANSMISSION OF HIV		
Antenatal care coverage	100)%
Source: Health Situation in the Americas, PAHO/WHO, 2008		
Estimated number of births per year Source: UN Population Division, 2008	1,0	00
Estimated number of HIV+ pregnant women		-
Number and % of HIV+ pregnant women receiving ARVs for PMTCT		-

PROVIDE PAEDIATRIC HIV TREATMENT

Estimated number of children living with HIV		-
Number and % of infants born to HIV+ women receiving cotrimoxazole prophylaxis within 2 months of birth	-	_
Number and % of infants born to HIV+ women receiving a virological test for HIV diagnosis within 2 months of birth	-	_
Estimated number of children in need of ART		-
Number and % of children in need receiving ART	-	-

PREVENT INFECTION AMONG ADOLESCENTS AND YOUNG PEOPLE

Estimated HIV prevalence among young people aged 15–24	M:	-	F:	-	
HIV prevalence among most-at-risk populations	FSW:	-	IDU:	-	
Knowledge of HIV prevention among young people aged 15–24	M:	-	F:	-	
Sex before age 15 among young people aged 15–19	M:	-	F:	-	
% of young people aged 15–24 who had sex with more than one partner in the last 12 months	M:	_	F:	-	
Condom use at last sex among young people aged 15–24 with multiple partners	M:	-	F:	-	
% of sex workers who used a condom with their most recent client	M:	-	F:	-	
% of IDUs who used sterile equipment at last injection				-	
% of men who used a condom the last time they had sex with a male partner				-	

PROTECT AND SUPPORT CHILDREN AFFECTED BY HIV AND AIDS

Estimated number of children orphaned by all causes	-
Estimated number of children orphaned by AIDS	-
Estimated number of double orphans by all causes	-
Orphan school attendance ratio	-
% of orphans receiving external support	_

M/F = male/female; FSW = female sex workers; IDU = injecting drug users. Dash (-) means data not available.
* Represents the uncertainty range around the estimates.

Rev. December 2009

Number of HIV+ pregnant women receiving ARVs for PMTCT			
1,000 -			
800 -			
600 -			
400 -			
200 -			

_

Number of children in need receiving ART

0


1,000	
800	
600	
400	
200	
0	

% of young people aged 15-24 with multiple partners and who used a condom at last sex

100	1	
80		
60		
40		
20		
0		Т
	Male	Female

HIV prevalence among female sex workers (%)

100 -	
80 -	
60 -	
40 -	
20 -	
0 -	



Children and AIDS fact sheet: Argentina

Estimated adult HIV prevalence rate	0.5%
Source: UNAIDS, 2008	
PREVENT MOTHER-TO-CHILD TRANSMISSION OF HIV	

TREVENT MOTHER TO-OTHED TRANSMISSION OF			
Antenatal care coverage		99%	
Source: Encuesta Nacional de Nutrición y Salud, 2007			
Estimated number of births per year		689,000	
Source: UN Population Division, 2008			
Estimated number of HIV+ pregnant women		1,100	
Source: UNAIDS/WHO, 2009		[<1,000 - 1,800]*	
Number and % of HIV+ pregnant women receiving ARVs for PMTCT	2,463	-	
Source: MOH, 2008		[>95%]*	

PROVIDE PAEDIATRIC HIV TREATMENT

Number and % of infants born to HIV+ women receiving cotrimoxazole prophylaxis within 2 months of birth Source: MOH, 2008	2,160	>95%
Number and % of infants born to HIV+ women receiving a virological test for HIV diagnosis within 2 months of birth	-	_
Estimated number of children in need of ART Source: UNAIDS/WHO, 2009		_ [<500]*
Number and % of children in need receiving ART Source: MOH, 2008	2,000	

PREVENT INFECTION AMONG ADOLESCENTS AND YOUNG PEOPLE

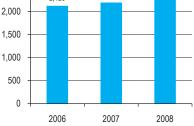
Estimated HIV prevalence among young people aged 15–24 Source: UNAIDS, 2008	M:	0.6%	F:	0.3%	
HIV prevalence among most-at-risk populations Source: UNAIDS, 2008	FSW:	-	IDU:	6.7%	
Knowledge of HIV prevention among young people aged 15–24	M:	-	F:	-	
Sex before age 15 among young people aged 15–19	M:	-	F:	-	
% of young people aged 15–24 who had sex with more than one partner in the last 12 months	M:	-	F:	-	
Condom use at last sex among young people aged 15–24 with multiple partners	M:	-	F:	-	
% of sex workers who used a condom with their most recent client	M:	-	F:	-	
% of IDUs who used sterile equipment at last injection Source: UNAIDS, 2008				65%	
% of men who used a condom the last time they had sex with a male partner Source: UNAIDS, 2008				91%	

PROTECT AND SUPPORT CHILDREN AFFECTED BY HIV AND AIDS

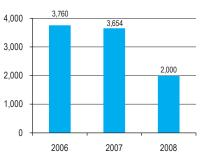
Estimated number of children orphaned by all causes Source: UNAIDS, 2008	610,000
Estimated number of children orphaned by AIDS	-
Estimated number of double orphans by all causes Source: UNAIDS, 2008	15,000
Orphan school attendance ratio	-
% of orphans receiving external support	-

M/F = male/female; FSW = female sex workers; IDU = injecting drug users. Dash (-) means data not available. * Represents the uncertainty range around the estimates.

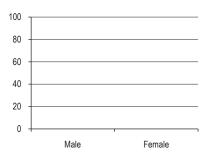
Rev. December 2009




Number of children in need receiving ART



% of young people aged 15–24 with multiple partners and who used a condom at last sex



HIV prevalence among female sex workers (%)



Orphan school attendance ratio 1.5 1.0 0.5

0.0

UNICEF, UNAIDS and WHO, Children and AIDS: Country Fact Sheets 2009

Children and AIDS fact sheet: Armenia

Estimated adult HIV prevalence rate		0.1%
Source: UNAIDS, 2008		
PREVENT MOTHER-TO-CHILD TRANSMISSION OF HIV		
Antenatal care coverage Source: DHS, 2005		93%
Estimated number of births per year Source: UN Population Division, 2008		47,000
Estimated number of HIV+ pregnant women Source: UNAIDS/WHO, 2009		<100 [<100]*
Number and % of HIV+ pregnant women receiving ARVs for PMTCT Source: MOH, 2008	6	[9% – 40%]*
PROVIDE PAEDIATRIC HIV TREATMENT		
Estimated number of children living with HIV		-
Number and % of infants born to HIV+ women receiving cotrimoxazole prophylaxis within 2 months of birth Source: MOH, 2008	4	11%
Number and % of infants born to HIV+ women receiving a virological test for HIV diagnosis within 2 months of birth Source: MOH, 2008	0	0%
Estimated number of children in need of ART Source: UNAIDS/WHO, 2009		_ [<100]*
Number and % of children in need receiving ART Source: MOH, 2008	4	[27% - 67%]*

PREVENT INFECTION AMONG ADOLESCENTS AND YOUNG PEOPLE

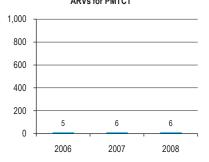
Estimated HIV prevalence among young people aged 15–24M:0.2%F:0.1%Source: UNAIDS, 2008FSW:0.4%IDU:6.8%HIV prevalence among most-at-risk populations Source: UNAIDS, 2008FSW:0.4%IDU:6.8%Knowledge of HIV prevention among young people aged 15–24 Source: DHS, 2005M:15.1%F:22.6%Sex before age 15 among young people aged 15–19 Source: DHS, 2005M:2.6%F:0.3%% of young people aged 15–24 who had sex with more than one partner in the last 12 months Source: DHS, 2005M:12.5%F:0.0%Condom use at last sex among young people aged 15–24 with multiple partners Source: UNAIDS, 2005M:78.6%F:-% of sex workers who used a condom with their most recent client Source: UNAIDS, 2008M:-F:91%% of IDUs who used sterile equipment at last injection Source: UNAIDS, 200895%5%% of men who used a condom the last time they had sex with a male partner Source: UNAIDS, 200884%	TREVENT IN LOTION AMONG ADDELSCENT				LOFI	
Knowledge of HIV prevention among young people aged 15–24 M: 15.1% F: 22.6% Source: DHS, 2005 Sex before age 15 among young people aged 15–19 M: 2.6% F: 0.3% Source: DHS, 2005 M: 12.5% F: 0.0% % of young people aged 15–24 who had sex with more than one partner in the last 12 months M: 12.5% F: 0.0% Source: DHS, 2005 M: 12.5% F: 0.0% Condom use at last sex among young people aged 15–24 with multiple partners M: 78.6% F: - Source: DHS, 2005 M: 78.6% F: - 91% Source: UNAIDS, 2008 M: 78.6% F: - 91% % of Sex workers who used a condom with their most recent client Source: UNAIDS, 2008 95% 95% % of IDUs who used sterile equipment at last injection Source: UNAIDS, 2008 95% 84%		M:	0.2%	F:	0.1%	
Source: DHS, 2005 M: 2.6% F: 0.3% Source: DHS, 2005 M: 2.6% F: 0.3% % of young people aged 15–24 who had sex with more than one partner in the last 12 months M: 12.5% F: 0.0% Source: DHS, 2005 M: 12.5% F: 0.0% Condom use at last sex among young people aged 15–24 with multiple partners M: 78.6% F: - Source: DHS, 2005 M: 78.6% F: - 91% Source: UNAIDS, 2005 % of sex workers who used a condom with their most recent client Source: UNAIDS, 2008 M: - F: 91% % of IDUs who used sterile equipment at last injection Source: UNAIDS, 2008 95% \$3000000000000000000000000000000000000		FSW:	0.4%	IDU:	6.8%	
Source: DHS, 2005 % of young people aged 15–24 who had sex with more than one partner in the last 12 months M: 12.5% F: 0.0% Source: DHS, 2005 Condom use at last sex among young people aged 15–24 with multiple partners M: 78.6% F: - Source: DHS, 2005 % of sex workers who used a condom with their most recent client M: - F: 91% Source: UNAIDS, 2008 95% % of IDUs who used sterile equipment at last injection 95% % of men who used a condom the last time they had sex with a male 84%		M:	15.1%	F:	22.6%	
partner in the last 12 months M: 12.5% F: 0.0% Source: DHS, 2005 Condom use at last sex among young people aged 15–24 with multiple minut a set last sex among young people aged 15–24 with multiple partners M: 78.6% F: - Source: DHS, 2005 M: 78.6% F: - % of sex workers who used a condom with their most recent client M: - F: 91% Source: UNAIDS, 2008 95% % of IDUs who used sterile equipment at last injection 95% Source: UNAIDS, 2008 84%		M:	2.6%	F:	0.3%	
partners M: 78.6% F: - Source: DHS, 2005 M: - F: 91% % of sex workers who used a condom with their most recent client Source: UNAIDS, 2008 M: - F: 91% % of IDUs who used sterile equipment at last injection Source: UNAIDS, 2008 95% 95% % of men who used a condom the last time they had sex with a male partner 84%	partner in the last 12 months	M:	12.5%	F:	0.0%	
% of IDUs who used sterile equipment at last injection 95% Source: UNAIDS, 2008 95% % of men who used a condom the last time they had sex with a male 84%	partners	M:	78.6%	F:	-	
Source: UNAIDS, 2008 % of men who used a condom the last time they had sex with a male partner 84%		M:	-	F:	91%	
partner 84%					95%	
	partner				84%	

PROTECT AND SUPPORT CHILDREN AFFECTED BY HIV AND AIDS

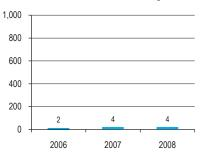
Estimated number of children orphaned by all causes Source: UNAIDS, 2008	50,000	
Estimated number of children orphaned by AIDS	-	
Estimated number of double orphans by all causes Source: UNAIDS, 2008	1,900	
Orphan school attendance ratio	-	
% of orphans receiving external support	-	

M/F = male/female; FSW = female sex workers; IDU = injecting drug users. Dash (-) means data not available.
* Represents the uncertainty range around the estimates.

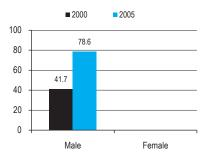
Number of HIV+ pregnant women receiving ARVs for PMTCT



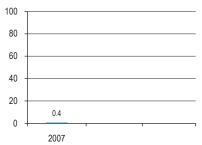
Number of children in need receiving ART

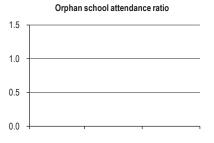


% of young people aged 15–24 with multiple partners and who used a condom at last sex



HIV prevalence among female sex workers (%)





Rev. December 2009

Children and AIDS fact sheet: Azerbaijan

Estimated adult HIV prevalence rate		0.2%
PREVENT MOTHER-TO-CHILD TRANSMISSION OF HI Antenatal care coverage Source: DHS, 2006	V	77%
Estimated number of births per year Source: UN Population Division, 2008		166,000
Estimated number of HIV+ pregnant women Source: UNAIDS/WHO, 2009		<100 [<100]*
Number and % of HIV+ pregnant women receiving ARVs for PMTCT Source: MOH, 2008	17	* [25% – >95%]*
PROVIDE PAEDIATRIC HIV TREATMENT		
Estimated number of children living with HIV		-
Number and % of infants born to HIV+ women receiving cotrimoxazole prophylaxis within 2 months of birth Source: MOH, 2008	13	34%
Number and % of infants born to HIV+ women receiving a virological test for HIV diagnosis within 2 months of birth Source: MOH, 2008	15	39%
Estimated number of children in need of ART Source: UNAIDS/WHO, 2009		*
Number and % of children in need receiving ART Source: MOH, 2008	0	 [0%]*

PREVENT INFECTION AMONG ADOLESCENTS AND YOUNG PEOPLE

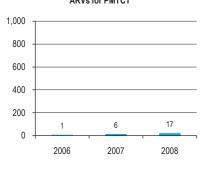
THEFEIT IN ECHONAMONO ADDEEDDENT					
Estimated HIV prevalence among young people aged 15–24 Source: UNAIDS, 2008	M:	0.3%	F:	0.1%	
HIV prevalence among most-at-risk populations Source: UNAIDS, 2008	FSW:	-	IDU:	13.0%	
Knowledge of HIV prevention among young people aged 15–24 Source: DHS, 2006	M:	5.3%	F:	4.8%	
Sex before age 15 among young people aged 15–19 Source: DHS, 2006	M:	0.6%	F:	0.4%	
% of young people aged 15–24 who had sex with more than one partner in the last 12 months Source: DHS, 2006	M:	9.0%	F:	0.0%	
Condom use at last sex among young people aged 15–24 with multiple partners Source: DHS, 2006	M:	28.6%	F:	-	
% of sex workers who used a condom with their most recent client	M:	-	F:	-	
% of IDUs who used sterile equipment at last injection Source: UNAIDS, 2008				77%	
% of men who used a condom the last time they had sex with a male partner				_	

PROTECT AND SUPPORT CHILDREN AFFECTED BY HIV AND AIDS

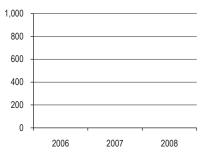
Estimated number of children orphaned by all causes Source: UNAIDS, 2008	190,000	
Estimated number of children orphaned by AIDS	-	
Estimated number of double orphans by all causes Source: UNAIDS, 2008	9,100	
Orphan school attendance ratio	-	
% of orphans receiving external support	-	

M/F = male/female; FSW = female sex workers; IDU = injecting drug users. Dash (-) means data not available.
* Represents the uncertainty range around the estimates.

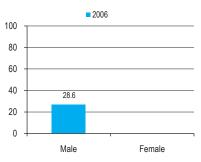
Number of HIV+ pregnant women receiving ARVs for PMTCT




Number of children in need receiving ART




% of young people aged 15-24 with multiple partners and who used a condom at last sex



HIV prevalence among female sex workers (%)





Children and AIDS fact sheet: Bahamas

Estimated adult HIV prevalence rate	3.0%	
Source: UNAIDS, 2008		
PREVENT MOTHER-TO-CHILD TRANSMISSION OF HIV		
Antenatal care coverage	98%	
Source: Health Situation in the Americas, PAHO/WHO, 2008		
Estimated number of births per year	6,000	
Source: UN Population Division, 2008		
Estimated number of HIV+ pregnant women	-	
Number and % of HIV+ pregnant women receiving ARVs for PMTCT		

PROVIDE PAEDIATRIC HIV TREATMENT

Estimated number of shildren living with LUV

Estimated number of children living with HIV		-	
Number and % of infants born to HIV+ women receiving cotrimoxazole prophylaxis within 2 months of birth	-	-	
Number and % of infants born to HIV+ women receiving a virological test for HIV diagnosis within 2 months of birth	-	-	
Estimated number of children in need of ART		-	
Number and % of children in need receiving ART	-	-	

PREVENT INFECTION AMONG ADOLESCENTS AND YOUNG PEOPLE

Estimated HIV prevalence among young people aged 15–24 Source: UNAIDS, 2008	M:	3.2%	F:	1.5%	
HIV prevalence among most-at-risk populations	FSW:	-	IDU:	-	
Knowledge of HIV prevention among young people aged 15–24	M:	-	F:	-	
Sex before age 15 among young people aged 15–19	M:	-	F:	-	
% of young people aged 15–24 who had sex with more than one partner in the last 12 months	M:	-	F:	-	
Condom use at last sex among young people aged 15–24 with multiple partners	M:	-	F:	-	
% of sex workers who used a condom with their most recent client	M:	-	F:	-	
% of IDUs who used sterile equipment at last injection				-	
% of men who used a condom the last time they had sex with a male partner Source: UNAIDS, 2008				69%	

PROTECT AND SUPPORT CHILDREN AFFECTED BY HIV AND AIDS

Estimated number of children orphaned by all causes Source: UNAIDS, 2008	6,600	
Estimated number of children orphaned by AIDS	-	
Estimated number of double orphans by all causes Source: UNAIDS, 2008	<500	
Orphan school attendance ratio	-	
% of orphans receiving external support	-	

M/F = male/female; FSW = female sex workers; IDU = injecting drug users. Dash (-) means data not available.
* Represents the uncertainty range around the estimates.

Rev. December 2009

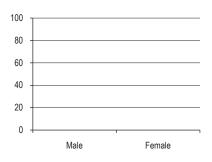
	ARVs for PMTCT
1,000	1
800	
600	
400	
200	
0	ļ

Number of HIV+ pregnant women receiving

Number of children in need receiving ART


1,000	1
800	
600	
400	
200	
0	ļ

% of young people aged 15–24 with multiple partners and who used a condom at last sex



HIV prevalence among female sex workers (%)





Children and AIDS fact sheet: Bahrain

Estimated adult HIV prevalence rate

PREVENT MOTHER-TO-CHILD TRANSMISSION OF HIV

Antenatal care coverage		-
Estimated number of births per year Source: UN Population Division, 2008		14,000
Estimated number of HIV+ pregnant women		-
Number and % of HIV+ pregnant women receiving ARVs for PMTCT	-	-

PROVIDE PAEDIATRIC HIV TREATMENT

Estimated number of children living with HIV		-	
Number and % of infants born to HIV+ women receiving cotrimoxazole prophylaxis within 2 months of birth	-	-	
Number and % of infants born to HIV+ women receiving a virological test for HIV diagnosis within 2 months of birth	-	-	
Estimated number of children in need of ART		-	
Number and % of children in need receiving ART	-	-	

PREVENT INFECTION AMONG ADOLESCENTS AND YOUNG PEOPLE

M:	-	F:	-	
FSW:	-	IDU:	-	
M:	-	F:	-	
M:	-	F:	-	
M:	-	F:	-	
M:	_	F:	-	
M:	-	F:	-	
			-	
			_	
	FSW: M: M: M: M:	FSW: - M: - M: - M: - M: -	FSW: – IDU: M: – F: M: – F: M: – F: M: – F:	FSW: - IDU: - M: - F: - M: - F: - M: - F: - M: - F: -

PROTECT AND SUPPORT CHILDREN AFFECTED BY HIV AND AIDS

Estimated number of children orphaned by all causes	-
Estimated number of children orphaned by AIDS	-
Estimated number of double orphans by all causes	-
Orphan school attendance ratio	-
% of orphans receiving external support	-

M/F = male/female; FSW = female sex workers; IDU = injecting drug users. Dash (-) means data not available. * Represents the uncertainty range around the estimates.

_

Number of children in need receiving ART


0

1,000	1
800	
600	
400	
200	
0	

% of young people aged 15-24 with multiple partners and who used a condom at last sex


100	1	
80		
60		
40		
20		
0		·i
	Male	Female

HIV prevalence among female sex workers (%)



Orphan school attendance ratio

1.5



Children and AIDS fact sheet: Bangladesh

Estimated adult HIV prevalence rate

PREVENT	MOTHER-TO	-CHILD TI	RANSMISSION	OF HIV

PREVENT MOTHER-TO-CHILD TRANSMISSION OF HIV Antenatal care coverage Source: DHS, 2007		51%
Estimated number of births per year Source: UN Population Division, 2008		3,430,000
Estimated number of HIV+ pregnant women Source: UNAIDS/WHO, 2009		<100 [<100 - <200]*
Number and % of HIV+ pregnant women receiving ARVs for PMTCT Source: MOH, 2008	6	
PROVIDE PAEDIATRIC HIV TREATMENT Estimated number of children living with HIV		_
Number and % of infants born to HIV+ women receiving cotrimoxazole prophylaxis within 2 months of birth Source: MOH, 2008	4	5%
Number and % of infants born to HIV+ women receiving a virological test for HIV diagnosis within 2 months of birth	_	-
Estimated number of children in need of ART Source: UNAIDS/WHO, 2009		_ [<100]*
Number and % of children in need receiving ART Source: MOH, 2008	6	 [13% – 35%]*

PREVENT INFECTION AMONG ADOLESCENTS AND YOUNG PEOPLE

Estimated HIV prevalence among young people aged 15–24	M:	-	F:	-	
HIV prevalence among most-at-risk populations Source: UNAIDS, 2008	FSW:	0.2%	IDU:	6.4%	
Knowledge of HIV prevention among young people aged 15–24 Source: DHS, 2007	M:	17.9%	F:	8.0%	
Sex before age 15 among young people aged 15–19	M:	-	F:	-	
% of young people aged 15–24 who had sex with more than one partner in the last 12 months	M:	-	F:	-	
Condom use at last sex among young people aged 15–24 with multiple partners	M:	-	F:	_	
% of sex workers who used a condom with their most recent client Source: UNAIDS, 2008	M:	44%	F:	67%	
% of IDUs who used sterile equipment at last injection Source: UNAIDS, 2008				34%	
% of men who used a condom the last time they had sex with a male partner Source: UNAIDS, 2008				24%	

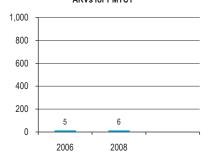
PROTECT AND SUPPORT CHILDREN AFFECTED BY HIV AND AIDS

Estimated number of children orphaned by all causes Source: UNAIDS, 2008	5,000,000
Estimated number of children orphaned by AIDS	-
Estimated number of double orphans by all causes Source: UNAIDS, 2008	380,000
Orphan school attendance ratio Source: MICS, 2006	0.84
% of orphans receiving external support	-

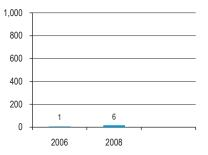
M/F = male/female; FSW = female sex workers; IDU = injecting drug users. Dash (-) means data not available.
* Represents the uncertainty range around the estimates.

Number of HIV+ pregnant women receiving ARVs for PMTCT

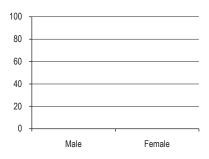
_



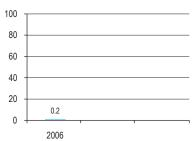
Number of children in need receiving ART




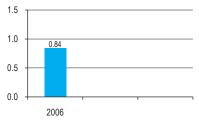
% of young people aged 15-24 with multiple partners and who used a condom at last sex



HIV prevalence among female sex workers (%)







Children and AIDS fact sheet: Barbados

Estimated adult HIV prevalence rate		1.2%
Source: UNAIDS, 2008		
PREVENT MOTHER-TO-CHILD TRANSMISSION OF HIV Antenatal care coverage Source: Health Situation in the Americas, PAHOWHO, 2008		100%
Estimated number of births per year Source: UN Population Division, 2008		3,000
Estimated number of HIV+ pregnant women		-
Number and % of HIV+ pregnant women receiving ARVs for PMTCT	-	-
PROVIDE PAEDIATRIC HIV TREATMENT Estimated number of children living with HIV		-
Number and % of infants born to HIV+ women receiving cotrimoxazole prophylaxis within 2 months of birth	-	-
Number and % of infants born to HIV+ women receiving a virological test for HIV diagnosis within 2 months of birth	-	-
Estimated number of children in need of ART		-
Number and % of children in need receiving ART	-	-
PREVENT INFECTION AMONG ADOL ESCENTS AND VO		
PREVENT INFECTION AMONG ADOLESCENTS AND YO Estimated HIV prevalence among young people aged 15–24 M: 1.3%	F:	0.6%

Source: UNAIDS, 2008					
HIV prevalence among most-at-risk populations	FSW:	-	IDU:	-	
Knowledge of HIV prevention among young people aged 15–24	M:	-	F:	-	
Sex before age 15 among young people aged 15–19	M:	-	F:	-	
% of young people aged 15–24 who had sex with more than one partner in the last 12 months	M:	_	F:	_	
Condom use at last sex among young people aged 15–24 with multiple partners	M:	_	F:	-	
% of sex workers who used a condom with their most recent client Source: UNAIDS, 2008	M:	-	F:	80%	
% of IDUs who used sterile equipment at last injection				-	
% of men who used a condom the last time they had sex with a male partner				_	

PROTECT AND SUPPORT CHILDREN AFFECTED BY HIV AND AIDS

Estimated number of children orphaned by all causes Source: UNAIDS, 2008	2,700	
Estimated number of children orphaned by AIDS	-	
Estimated number of double orphans by all causes Source: UNAIDS, 2008	<100	
Orphan school attendance ratio	-	
% of orphans receiving external support	-	

M/F = male/female; FSW = female sex workers; IDU = injecting drug users. Dash (–) means data not available. * Represents the uncertainty range around the estimates.

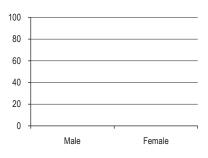
1

,000	1
800	
600	
400	
200	
0	·

Number of children in need receiving ART


1,000	
800	
600	
400	
200	
0	

% of young people aged 15–24 with multiple partners and who used a condom at last sex



HIV prevalence among female sex workers (%)

100	1
80	
60	
40	
20	
0	ļ,



Children and AIDS fact sheet: Belarus

Estimated adult HIV prevalence rate Source: UNAIDS, 2008	0.2%
PREVENT MOTHER-TO-CHILD TRANSMISSION OF HIV	
Antenatal care coverage Source: MICS, 2005	99%
Estimated number of births per year Source: UN Population Division, 2008	96,000
Estimated number of HIV+ pregnant women	-
Number and % of HIV+ pregnant women receiving ARVs for PMTCT 15 Source: MOH, 2008	3 –
PROVIDE PAEDIATRIC HIV TREATMENT	
Estimated number of children living with HIV	-
Number and % of infants born to HIV+ women receiving cotrimoxazole	
prophylaxis within 2 months of birth 17 Source: MOH, 2008	- C
Number and % of infants born to HIV+ women receiving a virological	
test for HIV diagnosis within 2 months of birth 11. Source: MOH, 2006	4 –
Estimated number of children in need of ART	-
Number and % of children in need receiving ART 8 Source: MOH, 2008	5 –

PREVENT INFECTION AMONG ADOLESCENTS AND YOUNG PEOPLE

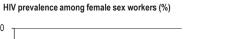
Estimated HIV prevalence among young people aged 15–24 Source: UNAIDS, 2008	M:	0.3%	F:	0.1%	
HIV prevalence among most-at-risk populations Source: UNAIDS, 2008	FSW:	1.0%	IDU:	16.6%	
Knowledge of HIV prevention among young people aged 15–24 Source: MICS, 2005	M:	-	F:	33.5%	
Sex before age 15 among young people aged 15–19	M:	-	F:	-	
% of young people aged 15–24 who had sex with more than one partner in the last 12 months	M:	-	F:	-	
Condom use at last sex among young people aged 15–24 with multiple partners	M:	-	F:	-	
% of sex workers who used a condom with their most recent client Source: UNAIDS, 2008	M:	-	F:	76%	
% of IDUs who used sterile equipment at last injection Source: UNAIDS, 2008				71%	
% of men who used a condom the last time they had sex with a male partner Source: UNAIDS, 2008				67%	

PROTECT AND SUPPORT CHILDREN AFFECTED BY HIV AND AIDS

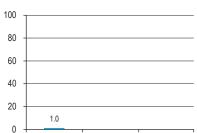
Estimated number of children orphaned by all causes Source: UNAIDS, 2008	190,000	
Estimated number of children orphaned by AIDS	-	
Estimated number of double orphans by all causes Source: UNAIDS, 2008	6,800	
Orphan school attendance ratio	-	
% of orphans receiving external support	-	

M/F = male/female; FSW = female sex workers; IDU = injecting drug users. Dash (-) means data not available.
* Represents the uncertainty range around the estimates.

Rev. December 2009




Female



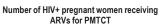
Male

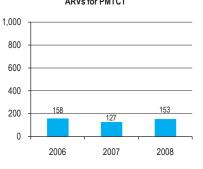
2006



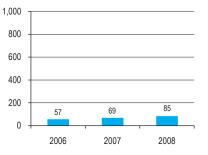


UNICEF, UNAIDS and WHO, Children and AIDS: Country Fact Sheets 2009 13





Number of children in need receiving ART



% of young people aged 15-24 with multiple partners and who used a condom at last sex

Children and AIDS fact sheet: Belize

Estimated adult HIV prevalence rate		2.1%	
Source: UNAIDS, 2008			
PREVENT MOTHER-TO-CHILD TRANSMISSION OF H	IV		
Antenatal care coverage Source: MICS, 2006		94%	
Estimated number of births per year Source: UN Population Division, 2008		7,000	
Estimated number of HIV+ pregnant women Source: UNAIDS/WHO, 2009		<200 [<100 - <500]*	
Number and % of HIV+ pregnant women receiving ARVs for PMTCT Source: MOH, 2008	65		
PROVIDE PAEDIATRIC HIV TREATMENT			
Estimated number of children living with HIV Source: UNAIDS, 2008		<200	
Number and % of infants born to HIV+ women receiving cotrimoxazole prophylaxis within 2 months of birth Source: MOH, 2007	9	5%	
Number and % of infants born to HIV+ women receiving a virological test for HIV diagnosis within 2 months of birth Source: MOH, 2008	66	33%	
Estimated number of children in need of ART Source: UNAIDS/WHO, 2009		 [<100 - <200]*	
Number and % of children in need receiving ART Source: MOH, 2008	64		

PREVENT INFECTION AMONG ADOLESCENTS AND YOUNG PEOPLE

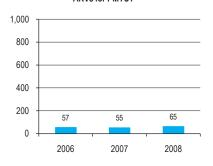
	O AIL	100		LOIL	-
Estimated HIV prevalence among young people aged 15–24 Source: UNAIDS, 2008	M:	0.5%	F:	1.5%	
HIV prevalence among most-at-risk populations	FSW:	-	IDU:	-	
Knowledge of HIV prevention among young people aged 15–24 Source: MICS, 2006	M:	-	F:	39.7%	
Sex before age 15 among young people aged 15–19	M:	-	F:	-	
% of young people aged 15–24 who had sex with more than one partner in the last 12 months Source: MICS, 2006	M:	-	F:	0.7%	
Condom use at last sex among young people aged 15–24 with multiple partners	M:	-	F:	-	
% of sex workers who used a condom with their most recent client	M:	-	F:	-	
% of IDUs who used sterile equipment at last injection				-	
% of men who used a condom the last time they had sex with a male partner				_	
•					

PROTECT AND SUPPORT CHILDREN AFFECTED BY HIV AND AIDS

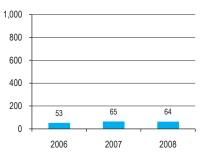
Estimated number of children orphaned by all causes Source: UNAIDS, 2008	5,500
Estimated number of children orphaned by AIDS	-
Estimated number of double orphans by all causes Source: UNAIDS, 2008	<500
Orphan school attendance ratio	-
% of orphans receiving external support	-

M/F = male/female; FSW = female sex workers; IDU = injecting drug users. Dash (-) means data not available.
* Represents the uncertainty range around the estimates.

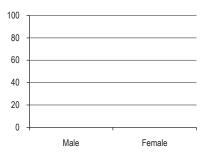
Number of HIV+ pregnant women receiving ARVs for PMTCT



Number of children in need receiving ART




% of young people aged 15–24 with multiple partners and who used a condom at last sex



HIV prevalence among female sex workers (%)





Children and AIDS fact sheet: Benin

Estimated adult HIV prevalence rate		1.2%	_
Source: UNAIDS, 2008			
PREVENT MOTHER-TO-CHILD TRANSMISSION OF	нιν		
Antenatal care coverage Source: DHS, 2006		84%	
Estimated number of births per year Source: UN Population Division, 2008		342,000	
Estimated number of HIV+ pregnant women Source: UNAIDS/WHO, 2009		3,600 [1,700 – 5,500]*	
Number and % of HIV+ pregnant women receiving ARVs for PMTCT Source: MOH, 2008	1,447	40% [26% - 86%]*	
PROVIDE PAEDIATRIC HIV TREATMENT			
Estimated number of children living with HIV Source: UNAIDS, 2008		5,400	
Number and % of infants born to HIV+ women receiving cotrimoxazole			
prophylaxis within 2 months of birth Source: MOH, 2008	1,314	36%	
Number and % of infants born to HIV+ women receiving a virological			
test for HIV diagnosis within 2 months of birth	-	-	
Estimated number of children in need of ART		1 500	
Source: UNAIDS/WHO, 2009		1,500 [<1,000 – 2,400]*	
Number and % of children in need receiving ART	650	44%	
Source: MOH, 2008		[27% – 94%]*	

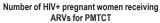
PREVENT INFECTION AMONG ADOLESCENTS AND YOUNG PEOPLE

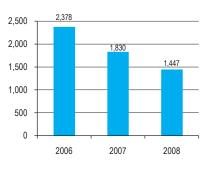
Estimated HIV prevalence among young people aged 15–24 Source: UNAIDS, 2008	M:	0.3%	F:	0.9%	
HIV prevalence among most-at-risk populations Source: UNAIDS, 2008	FSW:	25.5%	IDU:	-	
Knowledge of HIV prevention among young people aged 15–24 Source: DHS, 2006	M:	34.8%	F:	15.9%	
Sex before age 15 among young people aged 15–19 Source: DHS, 2006	M:	12.9%	F:	13.2%	
% of young people aged 15–24 who had sex with more than one partner in the last 12 months _{Source: DHS, 2006}	M:	10.3%	F:	1.2%	
Condom use at last sex among young people aged 15–24 with multiple partners Source: DHS, 2006	M:	44.9%	F:	27.4%	
% of sex workers who used a condom with their most recent client Source: UNAIDS, 2008	M:	-	F:	83%	
% of IDUs who used sterile equipment at last injection				-	
% of men who used a condom the last time they had sex with a male partner				_	

PROTECT AND SUPPORT CHILDREN AFFECTED BY HIV AND AIDS

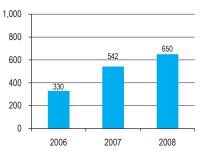
Estimated number of children orphaned by all causes Source: UNAIDS, 2008	340,000
Estimated number of children orphaned by AIDS Source: UNAIDS, 2008	29,000
Estimated number of double orphans by all causes Source: UNAIDS, 2008	26,000
Orphan school attendance ratio Source: DHS, 2006	0.90
% of orphans receiving external support	-

M/F = male/female; FSW = female sex workers; IDU = injecting drug users. Dash (-) means data not available.
* Represents the uncertainty range around the estimates.

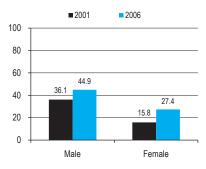




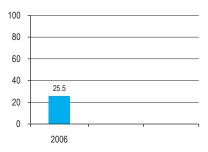
Number of children in need receiving ART



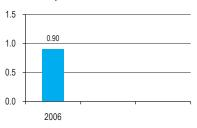
% of young people aged 15–24 with multiple partners and who used a condom at last sex



HIV prevalence among female sex workers (%)



Orphan school attendance ratio



Rev. December 2009

Children and AIDS fact sheet: Bhutan

Estimated adult HIV prevalence rate		0.1%	
Source: UNAIDS, 2008			
PREVENT MOTHER-TO-CHILD TRANSMISSION OF H	IV		
Antenatal care coverage Source: Living Standards Survey, 2007		88%	
Estimated number of births per year Source: UN Population Division, 2008		15,000	
Estimated number of HIV+ pregnant women Source: UNAIDS/WHO, 2009		<100 [<100]*	
Number and % of HIV+ pregnant women receiving ARVs for PMTCT Source: MOH, 2008	19		
PROVIDE PAEDIATRIC HIV TREATMENT			
Estimated number of children living with HIV		-	
Number and % of infants born to HIV+ women receiving cotrimoxazole prophylaxis within 2 months of birth Source: MOH, 2008	7	70%	
Number and % of infants born to HIV+ women receiving a virological test for HIV diagnosis within 2 months of birth	-	-	
Estimated number of children in need of ART Source: UNAIDS/WHO, 2009		 [<100]*	
Number and % of children in need receiving ART Source: MOH, 2008	1		

PREVENT INFECTION AMONG ADOLESCENTS AND YOUNG PEOPLE

Estimated HIV prevalence among young people aged 15–24 Source: UNAIDS, 2008	M:	0.1%	F:	<0.1%
HIV prevalence among most-at-risk populations	FSW:	-	IDU:	-
Knowledge of HIV prevention among young people aged 15–24	M:	-	F:	-
Sex before age 15 among young people aged 15–19	M:	-	F:	-
% of young people aged 15–24 who had sex with more than one partner in the last 12 months	M:	-	F:	-
Condom use at last sex among young people aged 15–24 with multiple partners	M:	-	F:	-
% of sex workers who used a condom with their most recent client	M:	-	F:	-
% of IDUs who used sterile equipment at last injection				-
% of men who used a condom the last time they had sex with a male partner				-

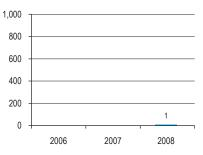
PROTECT AND SUPPORT CHILDREN AFFECTED BY HIV AND AIDS

Estimated number of children orphaned by all causes Source: UNAIDS, 2008	22,000
Estimated number of children orphaned by AIDS	-
Estimated number of double orphans by all causes Source: UNAIDS, 2008	1,800
Orphan school attendance ratio	-
% of orphans receiving external support	-

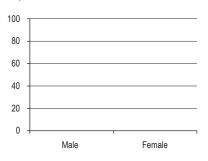
M/F = male/female; FSW = female sex workers; IDU = injecting drug users. Dash (-) means data not available.
* Represents the uncertainty range around the estimates.

Number of HIV+ pregnant women receiving ARVs for PMTCT 1,000 800 600 400 200 19 0 2008

Number of children in need receiving ART




% of young people aged 15-24 with multiple partners and who used a condom at last sex



HIV prevalence among female sex workers (%)

100	1
80	
60	
40	
20	
0	ļ



Children and AIDS fact sheet: Bolivia (Plurinational State of)

Estimated adult HIV prevalence rate
Source: UNAIDS, 2008

0.2%

PREVENT MOTHER-TO-CHILD TRANSMISSION OF HIV Antenatal care coverage Source: DHS, 2008		77%
Estimated number of births per year Source: UN Population Division, 2008		263,000
Estimated number of HIV+ pregnant women Source: UNAIDS/WHO, 2009		<500 [<200 - <1,000]*
Number and % of HIV+ pregnant women receiving ARVs for PMTCT Source: MOH, 2008	35	
PROVIDE PAEDIATRIC HIV TREATMENT		
Estimated number of children living with HIV		-
Number and % of infants born to HIV+ women receiving cotrimoxazole prophylaxis within 2 months of birth _{Source: MOH, 2008}	27	8%
Number and % of infants born to HIV+ women receiving a virological test for HIV diagnosis within 2 months of birth Source: MOH, 2008	23	7%
Estimated number of children in need of ART Source: UNAIDS/WHO, 2009		 [<100 - <500]*
Number and % of children in need receiving ART Source: MOH, 2008	38	* [14%-41%]*

PREVENT INFECTION AMONG ADOLESCENTS AND YOUNG PEOPLE

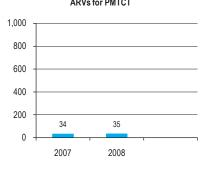
PREVENT INFECTION AMONG ADDLESCENT	J AN		NGP	COPLE	ł,
Estimated HIV prevalence among young people aged 15–24 Source: UNAIDS, 2008	M:	0.2%	F:	0.1%	
HIV prevalence among most-at-risk populations Source: UNAIDS, 2008	FSW:	0.4%	IDU:	-	
Knowledge of HIV prevention among young people aged 15–24 Source: DHS, 2003	M:	17.8%	F:	14.9%	
Sex before age 15 among young people aged 15–19 Source: DHS, 2003	M:	15.3%	F:	6.2%	
% of young people aged 15–24 who had sex with more than one partner in the last 12 months Source: DHS, 2003	M:	18.8%	F:	1.0%	
Condom use at last sex among young people aged 15–24 with multiple partners	M:	-	F:	-	
% of sex workers who used a condom with their most recent client Source: UNAIDS, 2008	M:	57%	F:	88%	
% of IDUs who used sterile equipment at last injection				-	
% of men who used a condom the last time they had sex with a male partner				_	

PROTECT AND SUPPORT CHILDREN AFFECTED BY HIV AND AIDS

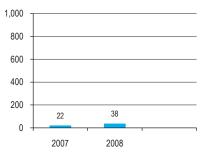
Estimated number of children orphaned by all causes Source: UNAIDS, 2008	300,000
Estimated number of children orphaned by AIDS	-
Estimated number of double orphans by all causes Source: UNAIDS, 2008	20,000
Orphan school attendance ratio Source: DHS, 2003	0.74
% of orphans receiving external support	-

M/F = male/female; FSW = female sex workers; IDU = injecting drug users. Dash (-) means data not available.
* Represents the uncertainty range around the estimates.

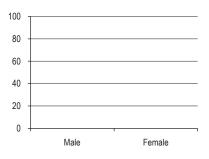
Number of HIV+ pregnant women receiving ARVs for PMTCT



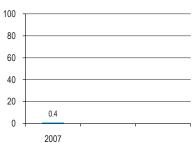
Number of children in need receiving ART



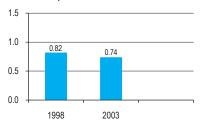
% of young people aged 15–24 with multiple partners and who used a condom at last sex



HIV prevalence among female sex workers (%)



Orphan school attendance ratio



Rev. December 2009

Children and AIDS fact sheet: Bosnia and Herzegovina

Sindlen and Aido fact Sheet. Dosha a	IU	nerzego
Estimated adult HIV prevalence rate Source: UNAIDS, 2008		<0.1%
PREVENT MOTHER-TO-CHILD TRANSMISSION OF HIV Antenatal care coverage Source: MICS, 2006 Estimated number of births per year Source: UN Population Division, 2008 Estimated number of HIV+ pregnant women Number and % of HIV+ pregnant women receiving ARVs for PMTCT Source: MOH, 2008	1	99% 34,000 – –
PROVIDE PAEDIATRIC HIV TREATMENT Estimated number of children living with HIV Number and % of infants born to HIV+ women receiving cotrimoxazole prophylaxis within 2 months of birth	_	-
Number and % of infants born to HIV+ women receiving a virological		

PREVENT INFECTION AMONG ADOLESCENTS AND YOUNG PEOPLE

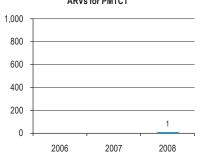
Estimated HIV prevalence among young people aged 15-24	M:	-	F:	-	
HIV prevalence among most-at-risk populations Source: UNAIDS, 2008	FSW:	-	IDU:	0.1%	
Knowledge of HIV prevention among young people aged 15–24 Source: MICS, 2006	M:	-	F: 4	43.5%	
Sex before age 15 among young people aged 15–19 Source: MICS, 2006	M:	-	F:	0.6%	
% of young people aged 15–24 who had sex with more than one partner in the last 12 months	M:	-	F:	-	
Condom use at last sex among young people aged 15–24 with multiple partners	M:	-	F:	-	
% of sex workers who used a condom with their most recent client	M:	-	F:	-	
% of IDUs who used sterile equipment at last injection Source: UNAIDS, 2008				25%	
% of men who used a condom the last time they had sex with a male partner				-	

PROTECT AND SUPPORT CHILDREN AFFECTED BY HIV AND AIDS

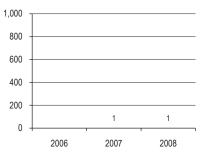
Estimated number of children orphaned by all causes	-
Estimated number of children orphaned by AIDS	-
Estimated number of double orphans by all causes	-
Orphan school attendance ratio	-
% of orphans receiving external support	-

M/F = male/female; FSW = female sex workers; IDU = injecting drug users. Dash (-) means data not available.
* Represents the uncertainty range around the estimates.

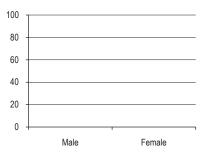
Number of HIV+ pregnant women receiving ARVs for PMTCT



Number of children in need receiving ART




% of young people aged 15–24 with multiple partners and who used a condom at last sex



HIV prevalence among female sex workers (%)





Children and AIDS fact sheet: Botswana

Estimated adult HIV prevalence rate	23.9%
Source: UNAIDS, 2008	

PREVENT MOTHER-TO-CHILD TRANSMISSION OF HIV Antenatal care coverage

Antenatal cale coverage		_	
Estimated number of births per year Source: UN Population Division, 2008		47,000	
Estimated number of HIV+ pregnant women Source: UNAIDS/WHO, 2009		12,000 [7,500 – 16,000]*	
Number and % of HIV+ pregnant women receiving ARVs for PMTCT Source: MOH, 2008	11,971	>95% [75% - >95%]*	

PROVIDE PAEDIATRIC HIV TREATMENT

Estimated number of children living with HIV Source: UNAIDS, 2008		15,000	
Number and % of infants born to HIV+ women receiving cotrimoxazole prophylaxis within 2 months of birth Source: MOH, 2008	7,485	60%	
Number and % of infants born to HIV+ women receiving a virological test for HIV diagnosis within 2 months of birth	-	-	
Estimated number of children in need of ART Source: UNAIDS/WHO, 2009		7,900 [4,900 – 10,000]*	
Number and % of children in need receiving ART Source: MOH, 2008	7,091	90% [70% - >95%]*	

PREVENT INFECTION AMONG ADOLESCENTS AND YOUNG PEOPLE

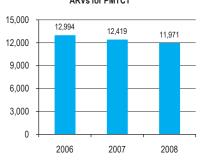
Estimated HIV prevalence among young people aged 15–24 Source: UNAIDS, 2008	M:	5.1%	F:	15.3%
HIV prevalence among most-at-risk populations	FSW:	-	IDU:	-
Knowledge of HIV prevention among young people aged 15–24	M:	-	F:	-
Sex before age 15 among young people aged 15–19	M:	-	F:	-
% of young people aged 15–24 who had sex with more than one partner in the last 12 months	M:	-	F:	-
Condom use at last sex among young people aged 15–24 with multiple partners	M:	-	F:	-
% of sex workers who used a condom with their most recent client	M:	-	F:	-
% of IDUs who used sterile equipment at last injection				-
% of men who used a condom the last time they had sex with a male partner				_

PROTECT AND SUPPORT CHILDREN AFFECTED BY HIV AND AIDS

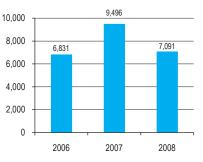
Estimated number of children orphaned by all causes Source: UNAIDS, 2008	130,000
Estimated number of children orphaned by AIDS Source: UNAIDS, 2008	95,000
Estimated number of double orphans by all causes Source: UNAIDS, 2008	37,000
Orphan school attendance ratio	-
% of orphans receiving external support Source: AIS, 2008	31.2%

M/F = male/female; FSW = female sex workers; IDU = injecting drug users. Dash (-) means data not available.
* Represents the uncertainty range around the estimates.

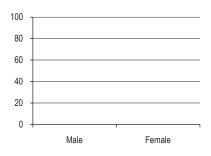
Rev. December 2009



Number of children in need receiving ART




% of young people aged 15–24 with multiple partners and who used a condom at last sex



HIV prevalence among female sex workers (%)





Children and AIDS fact sheet: Brazil

Estimated adult HIV prevalence rate		0.6%
Source: UNAIDS, 2008		
PREVENT MOTHER-TO-CHILD TRANSMISSION OF HI	v	
Antenatal care coverage Source: SINASC, 2006		98%
Estimated number of births per year Source: UN Population Division, 2008	3,1	05,000
Estimated number of HIV+ pregnant women		-
Number and % of HIV+ pregnant women receiving ARVs for PMTCT Source: MOH, 2008	6,844	-
PROVIDE PAEDIATRIC HIV TREATMENT		
Estimated number of children living with HIV		-
Number and % of infants born to HIV+ women receiving cotrimoxazole prophylaxis within 2 months of birth	_	_
Number and % of infants born to HIV+ women receiving a virological test for HIV diagnosis within 2 months of birth	2,306	_

Source: MOH, 2008	,	
Estimated number of children in need of ART		-
Number and % of children in need receiving ART Source: MOH-National AIDS Program, 2008	6,418	-

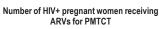
PREVENT INFECTION AMONG ADOLESCENTS AND YOUNG PEOPLE

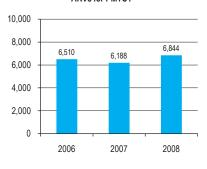
Estimated HIV prevalence among young people aged 15–24 Source: UNAIDS, 2008	M:	1.0%	F:	0.6%
HIV prevalence among most-at-risk populations	FSW:	-	IDU:	-
Knowledge of HIV prevention among young people aged 15–24	M:	-	F:	-
Sex before age 15 among young people aged 15–19 Source: PNDS, 2006	M:	-	F:	32.6%
% of young people aged 15–24 who had sex with more than one partner in the last 12 months	M:	-	F:	-
Condom use at last sex among young people aged 15–24 with multiple partners	M:	-	F:	-
% of sex workers who used a condom with their most recent client	M:	-	F:	-
% of IDUs who used sterile equipment at last injection				-
% of men who used a condom the last time they had sex with a male partner				_

PROTECT AND SUPPORT CHILDREN AFFECTED BY HIV AND AIDS

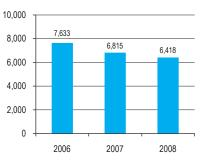
Estimated number of children orphaned by all causes Source: UNAIDS, 2008	3,200,000
Estimated number of children orphaned by AIDS	-
Estimated number of double orphans by all causes Source: UNAIDS, 2008	110,000
Orphan school attendance ratio	-
% of orphans receiving external support	-

M/F = male/female; FSW = female sex workers; IDU = injecting drug users. Dash (-) means data not available.
* Represents the uncertainty range around the estimates.

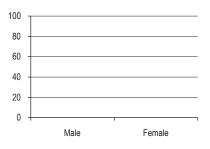




Number of children in need receiving ART




% of young people aged 15–24 with multiple partners and who used a condom at last sex



HIV prevalence among female sex workers (%)

100 -	
80 -	
60 -	
40 -	
20 -	
0 -	



Children and AIDS fact sheet: Brunei Darussalam

Estimated adult HIV prevalence rate

.

PREVENT MOTHER-TO-CHILD TRANSMISSION OF HIV

Antenatal care coverage	-	
Estimated number of births per year Source: UN Population Division, 2008	8,000	
Estimated number of HIV+ pregnant women	-	
Number and % of HIV+ pregnant women receiving ARVs for PMTCT -		

PROVIDE PAEDIATRIC HIV TREATMENT

6 - 1 - 1 - 1

Estimated number of children living with HIV		-
Number and % of infants born to HIV+ women receiving cotrimoxazole prophylaxis within 2 months of birth	-	-
Number and % of infants born to HIV+ women receiving a virological test for HIV diagnosis within 2 months of birth	-	-
Estimated number of children in need of ART		-
Number and % of children in need receiving ART	-	-

PREVENT INFECTION AMONG ADOLESCENTS AND YOUNG PEOPLE

Estimated HIV prevalence among young people aged 15–24	M:	-	F:	-	
HIV prevalence among most-at-risk populations	FSW:	-	IDU:	-	
Knowledge of HIV prevention among young people aged 15–24	M:	-	F:	-	
Sex before age 15 among young people aged 15–19	M:	-	F:	-	
% of young people aged 15–24 who had sex with more than one partner in the last 12 months	M:	-	F:	-	
Condom use at last sex among young people aged 15–24 with multiple partners	M:	_	F:	-	
% of sex workers who used a condom with their most recent client	M:	-	F:	-	
% of IDUs who used sterile equipment at last injection				-	
% of men who used a condom the last time they had sex with a male partner				_	

PROTECT AND SUPPORT CHILDREN AFFECTED BY HIV AND AIDS

Estimated number of children orphaned by all causes	-
Estimated number of children orphaned by AIDS	-
Estimated number of double orphans by all causes	-
Orphan school attendance ratio	-
% of orphans receiving external support	-

M/F = male/female; FSW = female sex workers; IDU = injecting drug users. Dash (-) means data not available.
* Represents the uncertainty range around the estimates.

Rev. December 2009

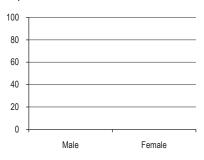
_

Number of children in need receiving ART

1


,000 -	
800 -	
600 -	
400 -	
200 -	
0 -	· · · · · · · · · · · · · · · · · · ·

% of young people aged 15–24 with multiple partners and who used a condom at last sex



HIV prevalence among female sex workers (%)

100 ·	
80 -	
60 -	
40 -	
20 ·	
20 .	
0 -	l , , ,



Estimated adult HIV prevalence rate

PREVENT MOTHER-TO-CHILD TRANSMISSION OF HIV

Antenatal care coverage		-	
Estimated number of births per year Source: UN Population Division, 2008		73,000	
Estimated number of HIV+ pregnant women Source: UNAIDS/WHO, 2009		<100 [<100]*	
Number and % of HIV+ pregnant women receiving ARVs for PMTCT Source: MOH, 2007	1	[3% – 9%]*	

PROVIDE PAEDIATRIC HIV TREATMENT

Estimated number of children living with HIV		-
Number and % of infants born to HIV+ women receiving cotrimoxazole prophylaxis within 2 months of birth	-	-
Number and % of infants born to HIV+ women receiving a virological test for HIV diagnosis within 2 months of birth	-	-
Estimated number of children in need of ART Source: UNAIDS/WHO, 2009		 [<100]*
Number and % of children in need receiving ART Source: MOH, 2008	3	[19% – 50%]*

PREVENT INFECTION AMONG ADOLESCENTS AND YOUNG PEOPLE

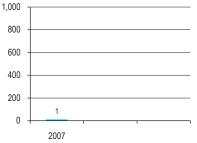
Estimated HIV prevalence among young people aged 15–24	M:	-	F:	-	
HIV prevalence among most-at-risk populations Source: UNAIDS, 2008	FSW:	0.2%	IDU:	3.4%	
Knowledge of HIV prevention among young people aged 15–24 Source: National Committee on Prevention of AIDS and STDs at the Council of Ministers UNGASS Indicators country report, 2005	M:	15.3%	F:	17.2%	
Sex before age 15 among young people aged 15–19	M:	-	F:	-	
% of young people aged 15–24 who had sex with more than one partner in the last 12 months	M:	-	F:	-	
Condom use at last sex among young people aged 15–24 with multiple partners	M:	-	F:	-	
% of sex workers who used a condom with their most recent client Source: UNAIDS, 2008	M:	-	F:	95%	
% of IDUs who used sterile equipment at last injection Source: UNAIDS, 2008				25%	
% of men who used a condom the last time they had sex with a male partner _{Source: UNAIDS, 2008}				46%	

PROTECT AND SUPPORT CHILDREN AFFECTED BY HIV AND AIDS

Estimated number of children orphaned by all causes Source: UNAIDS, 2008	95,000	
Estimated number of children orphaned by AIDS	-	
Estimated number of double orphans by all causes Source: UNAIDS, 2008	2,700	
Orphan school attendance ratio	-	
% of orphans receiving external support	-	

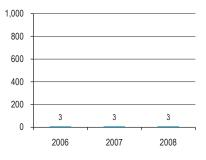
ARVs for PMTCT

_

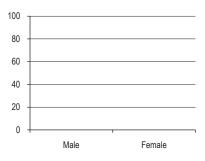


Number of HIV+ pregnant women receiving

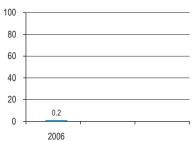
Number of children in need receiving ART




% of young people aged 15–24 with multiple partners and who used a condom at last sex



HIV prevalence among female sex workers (%)



Orphan school attendance ratio



M/F = male/female; FSW = female sex workers; IDU = injecting drug users. Dash (-) means data not available. * Represents the uncertainty range around the estimates.

Children and AIDS fact sheet: Burkina Faso

Estimated adult HIV prevalence rate	1.6%
Source: UNAIDS, 2008	

PREVENT MOTHER-TO-CHILD TRANSMISSION OF HIV Antenatal care coverage 85% Source: MICS, 2006 85% Estimated number of births per year 721,000 Source: UN Population Division, 2008 6,700 Estimated number of HIV+ pregnant women 6,700 Source: UNAIDS/WHO, 2009 [3,400 – 10,000]* Number and % of HIV+ pregnant women receiving ARVs for PMTCT 1,333 20%

PROVIDE PAEDIATRIC HIV TREATMENT

Source: MOH, 2008

Estimated number of children living with HIV Source: UNAIDS, 2008		10,000	
Number and % of infants born to HIV+ women receiving cotrimoxazole prophylaxis within 2 months of birth Source: MOH, 2008	462	7%	
Number and % of infants born to HIV+ women receiving a virological test for HIV diagnosis within 2 months of birth Source: MOH, 2008	84	1%	
Estimated number of children in need of ART Source: UNAIDS/WHO, 2009		4,100 [2,100 – 6,100]*	
Number and % of children in need receiving ART Source: MOH, 2008	1,028	25% [17% - 48%]*	

PREVENT INFECTION AMONG ADOLESCENTS AND YOUNG PEOPLE

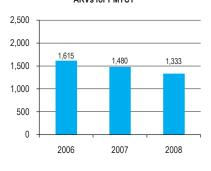
The rent in conor anono aboleooen					-
Estimated HIV prevalence among young people aged 15–24 Source: UNAIDS, 2008	M:	0.5%	F:	0.9%	
HIV prevalence among most-at-risk populations Source: UNAIDS, 2008	FSW:	8.9%	IDU:	-	
Knowledge of HIV prevention among young people aged 15–24 Source: MICS, 2006	M:	-	F:	19.0%	
Sex before age 15 among young people aged 15–19 Source: MICS, 2006	M:	-	F:	5.9%	
% of young people aged 15–24 who had sex with more than one partner in the last 12 months Source: MICS, 2006	M:	-	F:	1.3%	
Condom use at last sex among young people aged 15–24 with multiple partners Source: MICS, 2006	M:	-	F:	71.3%	
% of sex workers who used a condom with their most recent client Source: UNAIDS, 2008	M:	98%	F:	99%	
% of IDUs who used sterile equipment at last injection				-	
% of men who used a condom the last time they had sex with a male partner				_	

PROTECT AND SUPPORT CHILDREN AFFECTED BY HIV AND AIDS

Estimated number of children orphaned by all cau Source: UNAIDS, 2008	ses 690,000
Estimated number of children orphaned by AIDS Source: UNAIDS, 2008	100,000
Estimated number of double orphans by all cause: Source: UNAIDS, 2008	s 83,000
Orphan school attendance ratio Source: MICS, 2006	0.61
% of orphans receiving external support Source: MICS, 2006	7.0%

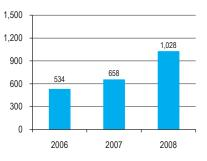
M/F = male/female; FSW = female sex workers; IDU = injecting drug users. Dash (-) means data not available.
* Represents the uncertainty range around the estimates.

Number of HIV+ pregnant women receiving ARVs for PMTCT

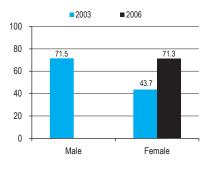


[13% – 39%]*

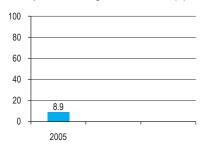
Number of children in need receiving ART

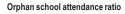


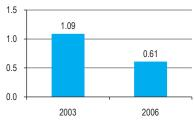
% of young people aged 15–24 with multiple partners and who used a condom at last sex



HIV prevalence among female sex workers (%)







Children and AIDS fact sheet: Burundi

Estimated adult HIV prevalence rate	2.0%
Source: UNAIDS, 2008	

PREVENT MOTHER-TO-CHILD TRANSMISSION OF	- HIV		
Antenatal care coverage Source: MICS, 2005		92%	
Estimated number of births per year Source: UN Population Division, 2008		278,000	
Estimated number of HIV+ pregnant women Source: UNAIDS/WHO, 2009		16,000 [7,200 – 24,000]*	
Number and % of HIV+ pregnant women receiving ARVs for PMTCT Source: MOH, 2008	1,488	9% [6% – 21%]*	

PROVIDE PAEDIATRIC HIV TREATMENT

Estimated number of children living with HIV Source: UNAIDS, 2008		15,000	
Number and % of infants born to HIV+ women receiving cotrimoxazole prophylaxis within 2 months of birth Source: MOH, 2008	1,046	7%	
Number and % of infants born to HIV+ women receiving a virological test for HIV diagnosis within 2 months of birth	-	-	
Estimated number of children in need of ART Source: UNAIDS/WHO, 2009		8,000 [4,400 – 11,000]*	
Number and % of children in need receiving ART Source: MOH, 2008	1,300	16% [12% – 30%]*	

PREVENT INFECTION AMONG ADOLESCENTS AND YOUNG PEOPLE

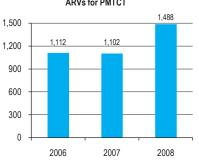
	• /				
Estimated HIV prevalence among young people aged 15–24 Source: UNAIDS, 2008	M:	0.4%	F:	1.3%	
HIV prevalence among most-at-risk populations Source: UNAIDS, 2008	FSW:	16.8%	IDU:	-	
Knowledge of HIV prevention among young people aged 15–24 Source: MICS, 2005	M:	-	F:	30.4%	
Sex before age 15 among young people aged 15–19 Source: MICS, 2005	M:	-	F:	3.3%	
% of young people aged 15–24 who had sex with more than one partner in the last 12 months Source: MICS, 2005	M:	-	F:	0.5%	
Condom use at last sex among young people aged 15–24 with multiple partners	M:	-	F:	-	
% of sex workers who used a condom with their most recent client Source: UNAIDS, 2008	M:	-	F:	74%	
% of IDUs who used sterile equipment at last injection				-	
% of men who used a condom the last time they had sex with a male partner				_	

PROTECT AND SUPPORT CHILDREN AFFECTED BY HIV AND AIDS

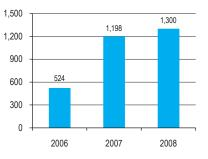
Estimated number of children orphaned by all causes Source: UNAIDS, 2008	600,000
Estimated number of children orphaned by AIDS Source: UNAIDS, 2008	120,000
Estimated number of double orphans by all causes Source: UNAIDS, 2008	120,000
Orphan school attendance ratio Source: MICS, 2005	0.85
% of orphans receiving external support	-

M/F = male/female; FSW = female sex workers; IDU = injecting drug users. Dash (-) means data not available.
* Represents the uncertainty range around the estimates.

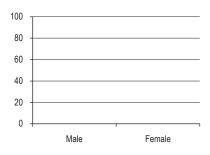
Number of HIV+ pregnant women receiving ARVs for PMTCT



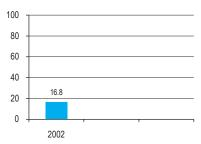
Number of children in need receiving ART



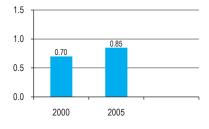
% of young people aged 15–24 with multiple partners and who used a condom at last sex



HIV prevalence among female sex workers (%)



Orphan school attendance ratio



Children and AIDS fact sheet: Cambodia

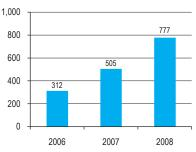
Estimated adult HIV prevalence rate	0.8%
Source: UNAIDS, 2008	

PREVENT MUTHER-TO-CHILD TRANSMISSION OF HI	V		
Antenatal care coverage		69%	
Source: DHS, 2005			
Estimated number of births per year		361,000	
Source: UN Population Division, 2008			
Estimated number of HIV+ pregnant women		1,400	
Source: UNAIDS/WHO, 2009		[<1,000 - 2,200]*	
Number and % of HIV+ pregnant women receiving ARVs for PMTCT	777	-	
Source: MOH, 2008		[35% – >95%]*	

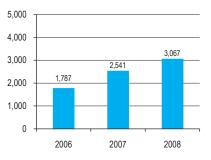
PROVIDE PAEDIATRIC HIV TREATMENT

Estimated number of children living with HIV Source: UNAIDS, 2008		4,400
Number and % of infants born to HIV+ women receiving cotrimoxazole prophylaxis within 2 months of birth Source: MOH, 2007	203	14%
Number and % of infants born to HIV+ women receiving a virological test for HIV diagnosis within 2 months of birth Source: MOH, 2007	43	3%
Estimated number of children in need of ART Source: UNAIDS/WHO, 2009		
Number and % of children in need receiving ART Source: MOH, 2008	3,067	

Number of HIV+ pregnant women receiving ARVs for PMTCT



Number of children in need receiving ART



PREVENT INFECTION AMONG ADOLESCENTS AND YOUNG PEOPLE

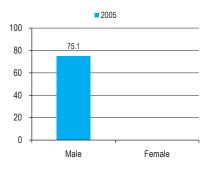
Estimated HIV prevalence among young people aged 15–24 Source: UNAIDS, 2008	M:	0.8%	F:	0.3%	
HIV prevalence among most-at-risk populations Source: UNAIDS, 2008	FSW:	12.7%	IDU:	-	
Knowledge of HIV prevention among young people aged 15–24 Source: DHS, 2005	M:	45.2%	F:	50.1%	
Sex before age 15 among young people aged 15–19 Source: DHS, 2005	M:	0.4%	F:	0.7%	
% of young people aged 15–24 who had sex with more than one partner in the last 12 months Source: DHS, 2005	M:	4.7%	F:	0.0%	
Condom use at last sex among young people aged 15–24 with multiple partners Source: DHS, 2005	M:	75.1%	F:	-	
% of sex workers who used a condom with their most recent client Source: UNAIDS, 2008	M:	-	F:	99%	
% of IDUs who used sterile equipment at last injection				-	
% of men who used a condom the last time they had sex with a male partner Source: UNAIDS, 2008				86%	

PROTECT AND SUPPORT CHILDREN AFFECTED BY HIV AND AIDS

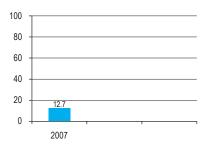
Estimated number of children orphaned by all causes Source: UNAIDS, 2008	600,000
Estimated number of children orphaned by AIDS	-
Estimated number of double orphans by all causes Source: UNAIDS, 2008	55,000
Orphan school attendance ratio Source: DHS, 2005	0.83
% of orphans receiving external support	-

M/F = male/female; FSW = female sex workers; IDU = injecting drug users. Dash (-) means data not available.
* Represents the uncertainty range around the estimates.

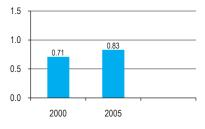
% of young people aged 15-24 with multiple partners and who used a condom at last sex



HIV prevalence among female sex workers (%)



Orphan school attendance ratio



Rev. December 2009

Children and AIDS fact sheet: Cameroon

Estimated adult HIV prevalence rate	5.1%
Source: UNAIDS, 2008	

PREVENT MOTHER-TO-CHILD TRANSMISSION O	OF HIV		
Antenatal care coverage Source: MICS. 2006		82%	
Source: MiCS, 2006 Estimated number of births per year Source: UN Population Division, 2008		704,000	
Estimated number of HIV+ pregnant women Source: UNAIDS/WHO, 2009		36,000 [19,000 – 52,000]*	
Number and % of HIV+ pregnant women receiving ARVs for PMTCT Source: MOH, 2008	10,144	28% [20% - 53%]*	

PROVIDE PAEDIATRIC HIV TREATMENT

Estimated number of children living with HIV Source: UNAIDS, 2008		45,000	
Number and % of infants born to HIV+ women receiving cotrimoxazole prophylaxis within 2 months of birth Source: MOH, 2008	8,315	23%	
Number and % of infants born to HIV+ women receiving a virological test for HIV diagnosis within 2 months of birth Source: MOH, 2008	1,543	4%	
Estimated number of children in need of ART Source: UNAIDS/WHO, 2009		18,000 [10,000 – 26,000]*	
Number and % of children in need receiving ART Source: MOH, 2008	2,090	11% [8% – 20%]*	

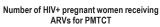
PREVENT INFECTION AMONG ADOLESCENTS AND YOUNG PEOPLE

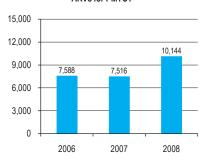
Estimated HIV prevalence among young people aged 15–24 Source: UNAIDS, 2008	M:	1.2%	F:	4.3%	
HIV prevalence among most-at-risk populations Source: UNAIDS, 2008	FSW:	26.4%	IDU:	-	
Knowledge of HIV prevention among young people aged 15–24 Source: MICS, 2006	M:	-	F:	32.0%	
Sex before age 15 among young people aged 15–19 Source: MICS, 2006	M:	-	F:	13.4%	
% of young people aged 15–24 who had sex with more than one partner in the last 12 months Source: MICS, 2006	M:	-	F:	4.6%	
Condom use at last sex among young people aged 15–24 with multiple partners Source: MICS, 2006	M:	-	F:	67.6%	
% of sex workers who used a condom with their most recent client Source: UNAIDS, 2008	M:	-	F:	74%	
% of IDUs who used sterile equipment at last injection				-	
% of men who used a condom the last time they had sex with a male partner				_	

PROTECT AND SUPPORT CHILDREN AFFECTED BY HIV AND AIDS

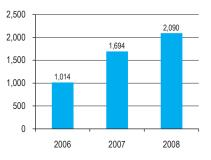
Estimated number of children orphaned by all causes Source: UNAIDS, 2008	1,100,000
Estimated number of children orphaned by AIDS Source: UNAIDS, 2008	300,000
Estimated number of double orphans by all causes Source: UNAIDS, 2008	190,000
Orphan school attendance ratio Source: MICS, 2006	0.91
% of orphans receiving external support Source: MICS. 2006	9.3%

M/F = male/female; FSW = female sex workers; IDU = injecting drug users. Dash (–) means data not available. * Represents the uncertainty range around the estimates.

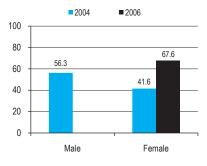




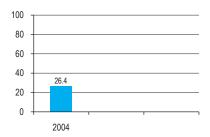
Number of children in need receiving ART



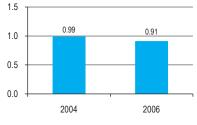
% of young people aged 15–24 with multiple partners and who used a condom at last sex



HIV prevalence among female sex workers (%)



Orphan school attendance ratio



Rev. December 2009

Children and AIDS fact sheet: Cape Verde

Estimated adult HIV prevalence rate

PREVENT MOTHER-TO-CHILD TRANSMISSION OF HIV	
Antenatal care coverage	98%
Source: INE, IDSR-II, 2005	10.000
Estimated number of births per year Source: UN Population Division, 2008	12,000
Estimated number of HIV+ pregnant women	-

Number and % of HIV+ pregnant women receiving ARVs for PMTCT Source: MOH, 2008

PROVIDE PAEDIATRIC HIV TREATMENT

Estimated number of children living with HIV		-
Number and % of infants born to HIV+ women receiving cotrimoxazole prophylaxis within 2 months of birth Source: MOH, 2008	54	-
Number and % of infants born to HIV+ women receiving a virological test for HIV diagnosis within 2 months of birth Source: MOH, 2008	54	-
Estimated number of children in need of ART		-
Number and % of children in need receiving ART Source: MOH, 2008	29	-

PREVENT INFECTION AMONG ADOLESCENTS AND YOUNG PEOPLE

Estimated HIV prevalence among young people aged 15–24	M:	-	F:	-	
HIV prevalence among most-at-risk populations	FSW:	-	IDU:	-	
Knowledge of HIV prevention among young people aged 15–24 Source: INE, IDSR-II, 2005	M:	36.2%	F:	36.0%	
Sex before age 15 among young people aged 15–19 Source: INE, IDSR-II, 2005	M:	45.6%	F:	21.4%	
% of young people aged 15–24 who had sex with more than one partner in the last 12 months Source: INE, IDSR-II, 2005	M:	32.5%	F:	4.2%	
Condom use at last sex among young people aged 15–24 with multiple partners Source: INE, IDSR-II, 2005	M:	79.9%	F:	63.9%	
% of sex workers who used a condom with their most recent client Source: UNAIDS, 2008	M:	-	F:	74%	
% of IDUs who used sterile equipment at last injection				-	
% of men who used a condom the last time they had sex with a male partner				-	

PROTECT AND SUPPORT CHILDREN AFFECTED BY HIV AND AIDS

Estimated number of children orphaned by all causes	-
Estimated number of children orphaned by AIDS	-
Estimated number of double orphans by all causes	-
Orphan school attendance ratio	-
% of orphans receiving external support	-

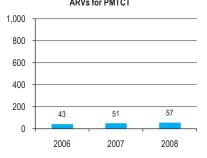
M/F = male/female; FSW = female sex workers; IDU = injecting drug users. Dash (-) means data not available.
* Represents the uncertainty range around the estimates.

Rev. December 2009

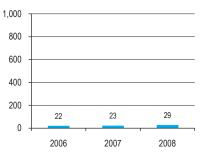
Number of HIV+ pregnant women receiving ARVs for PMTCT

_

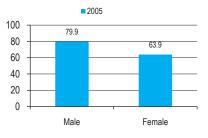
57




Number of children in need receiving ART




% of young people aged 15–24 with multiple partners and who used a condom at last sex



HIV prevalence among female sex workers (%)





Children and AIDS fact sheet: Central African Republic

Estimated adult HIV prevalence rate Source: UNAIDS, 2008

6.3%

PREVENT MOTHER-TO-CHILD TRANSMISSION OF HIV Antenatal care coverage 69% Source: MICS, 2006 Estimated number of births per year 154,000 Source: UN Population Division, 2008 Estimated number of HIV+ pregnant women 8,300 Source: UNAIDS/WHO, 2009 [4,400 - 12,000]* Number and % of HIV+ pregnant women receiving ARVs for PMTCT 1,936 23% Source: MOH, 2008 [16% – 44%]* **PROVIDE PAEDIATRIC HIV TREATMENT**

Estimated number of children living with HIV Source: UNAIDS, 2008		14,000	
Number and % of infants born to HIV+ women receiving cotrimoxazole prophylaxis within 2 months of birth Source: MOH, 2008	741	9%	
Number and % of infants born to HIV+ women receiving a virological test for HIV diagnosis within 2 months of birth Source: MOH, 2008	124	1%	
Estimated number of children in need of ART Source: UNAIDS/WHO, 2009		4,700 [2,400 - 6,700]*	
Number and % of children in need receiving ART Source: MOH, 2008	462	10% [7% – 19%]*	

PREVENT INFECTION AMONG ADOLESCENTS AND YOUNG PEOPLE

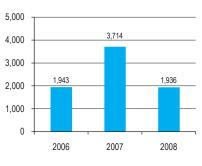
					-
Estimated HIV prevalence among young people aged 15–24 Source: UNAIDS, 2008	M:	1.1%	F:	5.5%	
HIV prevalence among most-at-risk populations	FSW:	-	IDU:	-	
Knowledge of HIV prevention among young people aged 15–24 Source: MICS, 2006	M:	26.1%**	F:	17.3%	
Sex before age 15 among young people aged 15–19 Source: MICS, 2006	M:	11.7%	F:	29.0%	
% of young people aged 15–24 who had sex with more than one partner in the last 12 months Source: MICS, 2006	M:	20.8%	F:	6.2%	
Condom use at last sex among young people aged 15–24 with multiple partners Source: MICS, 2006	M:	72.9%	F:	58.5%	
% of sex workers who used a condom with their most recent client	M:	-	F:	-	
% of IDUs who used sterile equipment at last injection				-	
% of men who used a condom the last time they had sex with a male partner				_	

PROTECT AND SUPPORT CHILDREN AFFECTED BY HIV AND AIDS

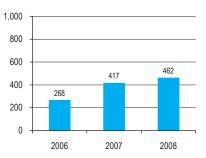
E	Estimated number of children orphaned by all causes Source: UNAIDS, 2008	280,000
E	Estimated number of children orphaned by AIDS Source: UNAIDS, 2008	72,000
E	stimated number of double orphans by all causes Source: UNAIDS, 2008	51,000
(Drphan school attendance ratio Source: MICS, 2006	0.96
9	6 of orphans receiving external support	7.4%

M/F = male/female; FSW = female sex workers; IDU = injecting drug users. Dash (–) means data not available.
* Represents the uncertainty range around the estimates.
** The male value of 26.8 per cent (27 per cent rounded) published in Children and AIDS: Fourth Stocktaking Report (UNICEF, UNAIDS, WHO and UNFPA, 2009), the companion volume to this report, has been corrected to 26.1 per cent.

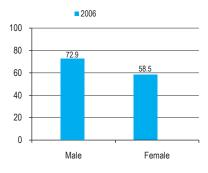
Number of HIV+ pregnant women receiving ARVs for PMTCT



Number of children in need receiving ART



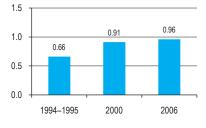
% of young people aged 15-24 with multiple partners and who used a condom at last sex



HIV prevalence among female sex workers (%)



Orphan school attendance ratio



28 UNICEF, UNAIDS and WHO, Children and AIDS: Country Fact Sheets 2009

Children and AIDS fact sheet: Chad

Estimated adult HIV prevalence rate	3.5%
Source: UNAIDS, 2008	

PREVENT MOTHER-TO-CHILD TRANSMISSION OF HIV Antenatal care coverage Source: DHS, 2004	39%
Estimated number of births per year Source: UN Population Division, 2008	498,000
Estimated number of HIV+ pregnant women Source: UNAIDS/WHO, 2009	15,000 [7,700 – 23,000]*
Number and % of HIV+ pregnant women receiving ARVs for PMTCT 722 Source: MOH, 2008	5% [3% - 9%]*
PROVIDE PAEDIATRIC HIV TREATMENT Estimated number of children living with HIV Source: UNAIDS, 2008 Number and % of infants born to HIV+ women receiving cotrimoxazole prophylaxis within 2 months of birth Source: MOH, 2006	19,000 <1%
Number and % of infants born to HIV+ women receiving a virological test for HIV diagnosis within 2 months of birth	-

Estimated number of children in need of ART 7,300 Source: UNAIDS/WHO, 2009 [3,700 - 11,000]* Number and % of children in need receiving ART 480 7% Source: MOH, 2008 [4% - 13%]*

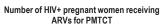
PREVENT INFECTION AMONG ADOLESCENTS AND YOUNG PEOPLE

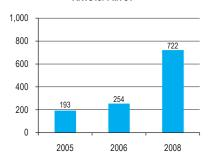
FREVENT INTECTION AMONG ADDLESCENT	J AN			LOFL	
Estimated HIV prevalence among young people aged 15–24 Source: UNAIDS, 2008	M:	2.0%	F:	2.8%	
HIV prevalence among most-at-risk populations	FSW:	-	IDU:	-	
Knowledge of HIV prevention among young people aged 15–24 Source: DHS, 2004	M:	20.2%	F:	8.1%	
Sex before age 15 among young people aged 15–19 Source: DHS, 2004	M:	10.7%	F:	19.0%	
% of young people aged 15–24 who had sex with more than one partner in the last 12 months Source: DHS, 2004	M:	12.1%	F:	1.0%	
Condom use at last sex among young people aged 15–24 with multiple partners Source: DHS, 2004	M:	26.3%	F:	9.1%	
% of sex workers who used a condom with their most recent client	M:	-	F:	-	
% of IDUs who used sterile equipment at last injection				-	
% of men who used a condom the last time they had sex with a male partner				_	

PROTECT AND SUPPORT CHILDREN AFFECTED BY HIV AND AIDS

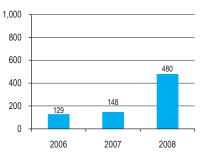
Estimated number of children orphaned by all causes Source: UNAIDS, 2008	540,000
Estimated number of children orphaned by AIDS Source: UNAIDS, 2008	85,000
Estimated number of double orphans by all causes Source: UNAIDS, 2008	61,000
Orphan school attendance ratio Source: DHS, 2004	1.05
% of orphans receiving external support	-

M/F = male/female; FSW = female sex workers; IDU = injecting drug users. Dash (-) means data not available.
* Represents the uncertainty range around the estimates.

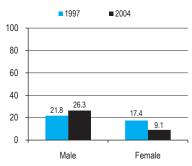




Number of children in need receiving ART

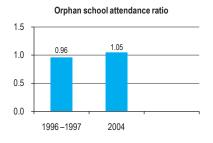


% of young people aged 15–24 with multiple partners and who used a condom at last sex



HIV prevalence among female sex workers (%)





Children and AIDS fact sheet: Chile

Estimated adult HIV prevalence rate	0.3%	
Source: UNAIDS, 2008		
PREVENT MOTHER-TO-CHILD TRANSMISSION OF HIV		
Antenatal care coverage	-	
Estimated number of births per year	251,000	
Source: UN Population Division, 2008		
Estimated number of HIV+ pregnant women	<500	
Source: UNAIDS/WHO, 2009	[<200 - <1,000]*	

203

_

[32% - >95%]*

PROVIDE PAEDIATRIC HIV TREATMENT

Number and % of HIV+ pregnant women receiving ARVs for PMTCT

Estimated	number	of	children	livina	with HIV	
Lotinutou	number	01	ormaron	nving	WVILLI I IIV	

Source: MOH, 2008

Number and % of infants born to HIV+ women receiving cotrimoxazole prophylaxis within 2 months of birth Number and % of infants born to HIV+ women receiving a virological

test for HIV diagnosis within 2 months of birth	141	36%
Source: MOH, 2008		
Estimated number of children in need of ART		-
Source: UNAIDS/WHO, 2009		[<200 - <500]*
Number and % of children in need receiving ART	186	-
Source: MOH, 2008		[70% ->95%]*

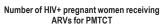
PREVENT INFECTION AMONG ADOLESCENTS AND YOUNG PEOPLE

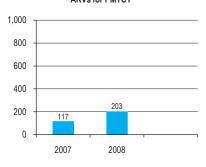
Estimated HIV prevalence among young people aged 15–24 Source: UNAIDS, 2008	M:	0.3%	F:	0.2%	
HIV prevalence among most-at-risk populations Source: UNAIDS, 2008	FSW:	0.9%	IDU:	-	
Knowledge of HIV prevention among young people aged 15–24	M:	-	F:	-	
Sex before age 15 among young people aged 15–19	M:	-	F:	-	
% of young people aged 15–24 who had sex with more than one partner in the last 12 months	M:	-	F:	-	
Condom use at last sex among young people aged 15–24 with multiple partners	M:	-	F:	-	
% of sex workers who used a condom with their most recent client	M:	-	F:	-	
% of IDUs who used sterile equipment at last injection				-	
% of men who used a condom the last time they had sex with a male partner Source: UNAIDS, 2008				29%	

PROTECT AND SUPPORT CHILDREN AFFECTED BY HIV AND AIDS

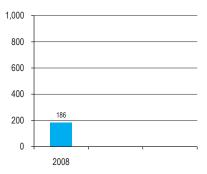
Estimated number of children orphaned by all causes Source: UNAIDS, 2008	160,000	
Estimated number of children orphaned by AIDS	-	
Estimated number of double orphans by all causes Source: UNAIDS, 2008	2,700	
Orphan school attendance ratio	-	
% of orphans receiving external support	-	

M/F = male/female; FSW = female sex workers; IDU = injecting drug users. Dash (-) means data not available.
* Represents the uncertainty range around the estimates.

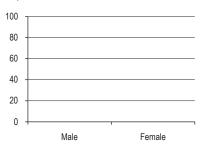


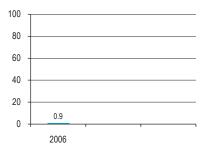


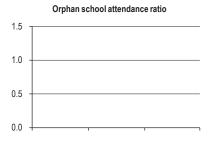
Number of children in need receiving ART



% of young people aged 15-24 with multiple partners and who used a condom at last sex







Children and AIDS fact sheet: China

Estimated adult HIV prevalence rate	0.1%
Source: UNAIDS, 2008	
PREVENT MOTHER-TO-CHILD TRANSMISSION OF HIV	
Antenatal care coverage Source: MOH, 2008	91%
Estimated number of births per year Source: UN Population Division, 2008	18,134,000
Estimated number of HIV+ pregnant women	-
Number and % of HIV+ pregnant women receiving ARVs for PMTCT 980 Source: MOH, 2008) –
PROVIDE PAEDIATRIC HIV TREATMENT	
Estimated number of children living with HIV	-
Number and % of infants born to HIV+ women receiving cotrimoxazole	
prophylaxis within 2 months of birth 650 Source: MOH, 2006) –
Number and % of infants born to HIV+ women receiving a virological	
test for HIV diagnosis within 2 months of birth	
Estimated number of children in need of ART	-

PREVENT INFECTION AMONG ADOLESCENTS AND YOUNG PEOPLE

1,120

Number and % of children in need receiving ART

Source: MOH, 2008

TREVENT IN LOTION AMONG ADDEESCENT				LOFL	
Estimated HIV prevalence among young people aged 15–24 Source: UNAIDS, 2008	M:	0.1%	F:	0.1%	
HIV prevalence among most-at-risk populations Source: UNAIDS, 2008	FSW:	0.3%	IDU:	8.1%	
Knowledge of HIV prevention among young people aged 15–24	M:	-	F:	-	
Sex before age 15 among young people aged 15–19	M:	-	F:	-	
% of young people aged 15–24 who had sex with more than one partner in the last 12 months	M:	-	F:	-	
Condom use at last sex among young people aged 15–24 with multiple partners	M:	-	F:	_	
% of sex workers who used a condom with their most recent client Source: UNAIDS, 2008	M:	-	F:	82%	
% of IDUs who used sterile equipment at last injection Source: UNAIDS, 2008				41%	
% of men who used a condom the last time they had sex with a male partner Source: UNAIDS, 2008				64%	

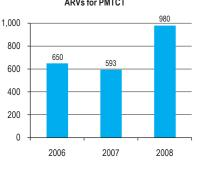
PROTECT AND SUPPORT CHILDREN AFFECTED BY HIV AND AIDS

Estimated number of children orphaned by all causes Source: UNAIDS, 2008	17,000,000
Estimated number of children orphaned by AIDS	-
Estimated number of double orphans by all causes Source: UNAIDS, 2008	560,000
Orphan school attendance ratio	-
% of orphans receiving external support	-

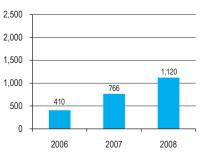
M/F = male/female; FSW = female sex workers; IDU = injecting drug users. Dash (-) means data not available.
* Represents the uncertainty range around the estimates.

Rev.	December	2009

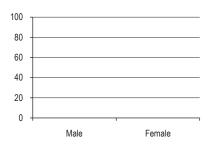
Number of HIV+ pregnant women receiving ARVs for PMTCT

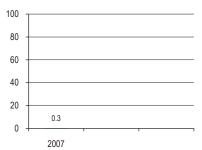


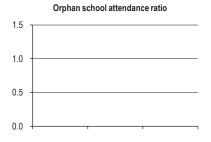
Number of children in need receiving ART



% of young people aged 15–24 with multiple partners and who used a condom at last sex







Children and AIDS fact sheet: Colombia

Estimated adult HIV prevalence rate		0.6%	
Source: UNAIDS, 2008			-
PREVENT MOTHER-TO-CHILD TRANSMISSION OF HIV			
Antenatal care coverage Source: DHS, 2005		94%	
Estimated number of births per year Source: UN Population Division, 2008		918,000	
Estimated number of HIV+ pregnant women Source: UNAIDS/WHO, 2009		3,200 [1,700 – 5,100]*	
Number and % of HIV+ pregnant women receiving ARVs for PMTCT 4(Source: MOH, 2008	04	* [8% – 24%]*	
PROVIDE PAEDIATRIC HIV TREATMENT			
Estimated number of children living with HIV		-	
Number and % of infants born to HIV+ women receiving cotrimoxazole			
prophylaxis within 2 months of birth	-	-	
Number and % of infants born to HIV+ women receiving a virological			
test for HIV diagnosis within 2 months of birth	-	-	
Estimated number of children in need of ART		_	
Source: UNAIDS/WHO, 2009			
Number and % of children in need receiving ART	3	_	
Source: MOH, 2007	Ũ	[<1%]*	

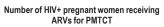
PREVENT INFECTION AMONG ADOLESCENTS AND YOUNG PEOPLE

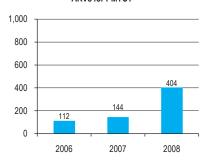
	• /				_
Estimated HIV prevalence among young people aged 15–24 Source: UNAIDS, 2008	M:	0.7%	F:	0.3%	
HIV prevalence among most-at-risk populations	FSW:	-	IDU:	-	
Knowledge of HIV prevention among young people aged 15–24	M:	-	F:	-	
Sex before age 15 among young people aged 15–19 Source: DHS, 2005	M:	-	F:	13.7%	
% of young people aged 15–24 who had sex with more than one partner in the last 12 months Source: DHS, 2005	M:	-	F:	4.8%	
Condom use at last sex among young people aged 15–24 with multiple partners Source: DHS, 2005	M:	-	F:	35.5%	
% of sex workers who used a condom with their most recent client Source: UNAIDS, 2008	M:	82%	F:	97%	
% of IDUs who used sterile equipment at last injection				-	
% of men who used a condom the last time they had sex with a male partner _{Source: UNAIDS, 2008}				80%	

PROTECT AND SUPPORT CHILDREN AFFECTED BY HIV AND AIDS

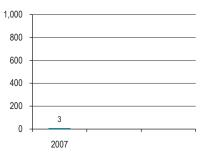
Estimated number of children orphaned by all causes Source: UNAIDS, 2008	790,000
Estimated number of children orphaned by AIDS	-
Estimated number of double orphans by all causes Source: UNAIDS, 2008	25,000
Orphan school attendance ratio Source: DHS, 2005	0.85
% of orphans receiving external support	-

M/F = male/female; FSW = female sex workers; IDU = injecting drug users. Dash (-) means data not available.
* Represents the uncertainty range around the estimates.

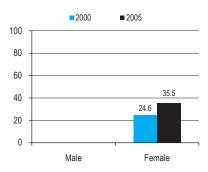





Number of children in need receiving ART



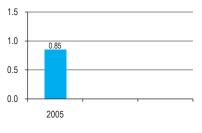
% of young people aged 15–24 with multiple partners and who used a condom at last sex



HIV prevalence among female sex workers (%)



Orphan school attendance ratio



Children and AIDS fact sheet: Comoros

Estimated adult HIV prevalence rate		<0.1%	
Source: UNAIDS, 2008			
PREVENT MOTHER-TO-CHILD TRANSMISSION OF HIV			
Antenatal care coverage Source: EIM, 2004		75%	
Estimated number of births per year Source: UN Population Division, 2008		21,000	
Estimated number of HIV+ pregnant women Source: UNAIDS/WHO, 2009		<100 [<100]*	
Number and % of HIV+ pregnant women receiving ARVs for PMTCT Source: MOH, 2008	0	[0%]*	
PROVIDE PAEDIATRIC HIV TREATMENT			
Estimated number of children living with HIV		-	
Number and % of infants born to HIV+ women receiving cotrimoxazole prophylaxis within 2 months of birth Source: MOH, 2008	0	0%	
Number and % of infants born to HIV+ women receiving a virological test for HIV diagnosis within 2 months of birth Source: MOH, 2008	0	0%	
Estimated number of children in need of ART Source: UNAIDS/WHO, 2009		_ [<100]*	
Number and % of children in need receiving ART Source: MOH, 2008	1	 [20% – >95%]*	

PREVENT INFECTION AMONG ADOLESCENTS AND YOUNG PEOPLE

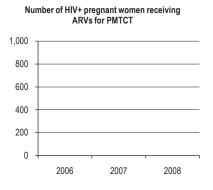
Estimated HIV prevalence among young people aged 15–24 Source: UNAIDS, 2008	M:	0.1%	F:	<0.1%	
HIV prevalence among most-at-risk populations Source: UNAIDS, 2008	FSW:	0.0%	IDU:	-	
Knowledge of HIV prevention among young people aged 15–24	M:	-	F:	-	
Sex before age 15 among young people aged 15–19	M:	-	F:	-	
% of young people aged 15–24 who had sex with more than one partner in the last 12 months	M:	-	F:	-	
Condom use at last sex among young people aged 15–24 with multiple partners	M:	-	F:	-	
% of sex workers who used a condom with their most recent client Source: UNAIDS, 2008	M:	-	F:	59%	
% of IDUs who used sterile equipment at last injection				-	
% of men who used a condom the last time they had sex with a male partner					
				-	

PROTECT AND SUPPORT CHILDREN AFFECTED BY HIV AND AIDS

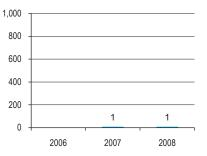
Estimated number of children orphaned by all causes Source: UNAIDS, 2008	27,000	
Estimated number of children orphaned by AIDS Source: UNAIDS, 2008	<100	
Estimated number of double orphans by all causes Source: UNAIDS, 2008	1,900	
Orphan school attendance ratio	-	
% of orphans receiving external support	-	

M/F = male/female; FSW = female sex workers; IDU = injecting drug users. Dash (-) means data not available.
* Represents the uncertainty range around the estimates.

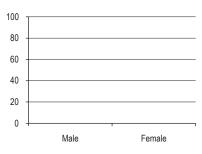
Rev. December 2009



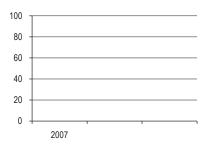
Number of children in need receiving ART




% of young people aged 15–24 with multiple partners and who used a condom at last sex



HIV prevalence among female sex workers (%)





Children and AIDS fact sheet: Cook Islands

Estimated adult HIV prevalence rate

PREVENT MOTHER-TO-CHILD TRANSMISSION OF HIV

Antenatal care coverage	-
Estimated number of births per year Source: UN Population Division, 2008	0
Estimated number of HIV+ pregnant women	-
Number and % of HIV+ pregnant women receiving ARVs for PMTCT –	-

PROVIDE PAEDIATRIC HIV TREATMENT . e. e.

Estimated number of children living with HIV		-
Number and % of infants born to HIV+ women receiving cotrimoxazole prophylaxis within 2 months of birth	-	_
Number and % of infants born to HIV+ women receiving a virological test for HIV diagnosis within 2 months of birth	-	_
Estimated number of children in need of ART		-
Number and % of children in need receiving ART Source: MOH, 2008	0	-

PREVENT INFECTION AMONG ADOLESCENTS AND YOUNG PEOPLE

Estimated HIV prevalence among young people aged 15–24	M:	-	F:	-	
HIV prevalence among most-at-risk populations	FSW:	-	IDU:	-	
Knowledge of HIV prevention among young people aged 15–24	M:	-	F:	-	
Sex before age 15 among young people aged 15–19	M:	-	F:	-	
% of young people aged 15–24 who had sex with more than one partner in the last 12 months	M:	-	F:	-	
Condom use at last sex among young people aged 15–24 with multiple partners	M:	_	F:	-	
% of sex workers who used a condom with their most recent client	M:	-	F:	-	
% of IDUs who used sterile equipment at last injection				-	
% of men who used a condom the last time they had sex with a male partner				_	

PROTECT AND SUPPORT CHILDREN AFFECTED BY HIV AND AIDS

Estimated number of children orphaned by all causes	-
Estimated number of children orphaned by AIDS	-
Estimated number of double orphans by all causes	-
Orphan school attendance ratio	-
% of orphans receiving external support	-

M/F = male/female; FSW = female sex workers; IDU = injecting drug users. Dash (-) means data not available. * Represents the uncertainty range around the estimates.

Number of HIV+ pregnant women receiving ARVs for PMTCT

_


1,000 ·	
800 ·	
600 -	
400 -	
200 ·	
0 -	ļ

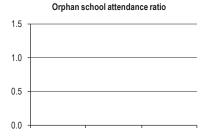
Number of children in need receiving ART

1,000	T					
800	+		 			
600	+					
400	-					
200	-					
0						
		2008				

% of young people aged 15-24 with multiple partners and who used a condom at last sex

00	1			
80				
60				
40				
20	-			
0				
	M	ale	I	emale





Children and AIDS fact sheet: Costa Rica

Estimated adult HIV prevalence rate		0.4%	
Source: UNAIDS, 2006			
PREVENT MOTHER-TO-CHILD TRANSMISSION OF	HIV		
Antenatal care coverage Source: Instituto Nacional de Estadística y Censos, 2002–2007		90%	
Estimated number of births per year Source: UN Population Division, 2008		75,000	
Estimated number of HIV+ pregnant women Source: UNAIDS/WHO, 2009		<100 [<100 - <200]*	
Number and % of HIV+ pregnant women receiving ARVs for PMTCT Source: MOH, 2006	21	 [13% – 50%]*	
PROVIDE PAEDIATRIC HIV TREATMENT			
Estimated number of children living with HIV		-	
Number and % of infants born to HIV+ women receiving cotrimoxazole prophylaxis within 2 months of birth	40	43%	
Source: MOH, 2006			
Number and % of infants born to HIV+ women receiving a virological test for HIV diagnosis within 2 months of birth Source: MOH, 2006	40	43%	
Estimated number of children in need of ART Source: UNAIDS/WHO, 2009		_ [<100]*	
Number and % of children in need receiving ART Source: MOH, 2006	52		
PREVENT INFECTION AMONG ADOLESCENTS ANI Estimated HIV prevalence among young people aged 15–24 M: Source: UNAIDS, 2008	O YOUN 0.4%	G PEOPLE F: 0.2%	

Source: UNAIDS, 2008					
HIV prevalence among most-at-risk populations Source: UNAIDS, 2008	FSW:	0.2%	IDU:	-	
Knowledge of HIV prevention among young people aged 15–24	M:	-	F:	-	
Sex before age 15 among young people aged 15–19	M:	-	F:	-	
% of young people aged 15–24 who had sex with more than one partner in the last 12 months	M:	-	F:	-	
Condom use at last sex among young people aged 15–24 with multiple partners	M:	-	F:	_	
% of sex workers who used a condom with their most recent client Source: UNAIDS, 2008	M:	-	F:	92%	
% of IDUs who used sterile equipment at last injection				-	
% of men who used a condom the last time they had sex with a male partner Source: UNAIDS, 2008				71%	

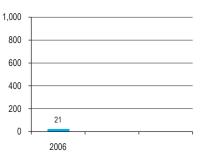
PROTECT AND SUPPORT CHILDREN AFFECTED BY HIV AND AIDS

Estimated number of children orphaned by all causes Source: UNAIDS, 2008	36,000	
Estimated number of children orphaned by AIDS	-	
Estimated number of double orphans by all causes Source: UNAIDS, 2008	<500	
Orphan school attendance ratio	-	
% of orphans receiving external support	-	

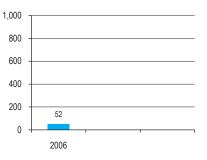
M/F = male/female; FSW = female sex workers; IDU = injecting drug users. Dash (–) means data not available. * Represents the uncertainty range around the estimates.

Rev. December 2009

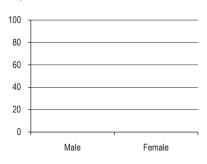
Number of HIV+ pregnant women receiving ARVs for PMTCT



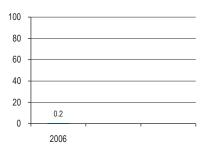
Number of children in need receiving ART




% of young people aged 15–24 with multiple partners and who used a condom at last sex



HIV prevalence among female sex workers (%)





Children and AIDS fact sheet: Côte d'Ivoire

Estimated adult HIV prevalence rate	3.9%
Source: UNAIDS, 2008	
PREVENT MOTHER-TO-CHILD TRANSMISSION OF HIV	
Antenatal care coverage	85%

Antenatal care coverage Source: MICS, 2006		85%	
Estimated number of births per year Source: UN Population Division, 2008		722,000	
Estimated number of HIV+ pregnant women Source: UNAIDS/WHO, 2009		22,000 [11,000 – 34,000]*	
Number and % of HIV+ pregnant women receiving ARVs for PMTCT Source: MOH, 2008	9,296	41% [28% - 83%]*	
PROVIDE PAEDIATRIC HIV TREATMENT			
Estimated number of children living with HIV Source: UNAIDS, 2008		52,000	
Number and % of infants born to HIV+ women receiving cotrimoxazole prophylaxis within 2 months of birth	-	-	
Number and % of infants born to HIV+ women receiving a virological test for HIV diagnosis within 2 months of birth			

test for HIV diagnosis within 2 months of birth	-	-
Estimated number of children in need of ART Source: UNAIDS/WHO, 2009	[6,	14,000 900 - 21,000]*
Number and % of children in need receiving ART	2,821	20%
Source: MOH, 2008		[13% – 41%]*

PREVENT INFECTION AMONG ADOLESCENTS AND YOUNG PEOPLE

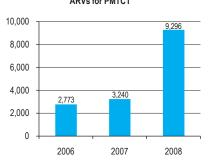
TREVENT IN ECTION AMONG ADDEESCENT				LOFI	
Estimated HIV prevalence among young people aged 15–24 Source: UNAIDS, 2008	M:	0.8%	F:	2.4%	
HIV prevalence among most-at-risk populations	FSW:	-	IDU:	-	
Knowledge of HIV prevention among young people aged 15–24 Source: AIS, 2005	M:	27.6%	F:	18.0%	
Sex before age 15 among young people aged 15–19 Source: AIS, 2005	M:	16.7%	F:	20.4%	
% of young people aged 15–24 who had sex with more than one partner in the last 12 months Source: AIS, 2005	M:	19.7%	F:	4.5%	
Condom use at last sex among young people aged 15–24 with multiple partners Source: AIS, 2005	M:	61.8%	F:	45.1%	
% of sex workers who used a condom with their most recent client Source: UNAIDS, 2008	M:	-	F:	96%	
% of IDUs who used sterile equipment at last injection				-	
% of men who used a condom the last time they had sex with a male partner Source: UNAIDS, 2008				47%	
Source: UNAIDS, 2008					

PROTECT AND SUPPORT CHILDREN AFFECTED BY HIV AND AIDS

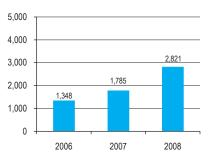
Estimated number of children orphaned by all causes Source: UNAIDS, 2008	1,200,000
Estimated number of children orphaned by AIDS Source: UNAIDS, 2008	420,000
Estimated number of double orphans by all causes Source: UNAIDS, 2008	180,000
Orphan school attendance ratio Source: MICS, 2006	0.83
% of orphans receiving external support Source: AIS, 2005	9.3%

M/F = male/female; FSW = female sex workers; IDU = injecting drug users. Dash (–) means data not available. * Represents the uncertainty range around the estimates.

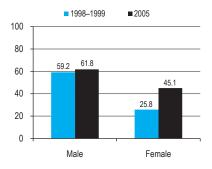
Number of HIV+ pregnant women receiving ARVs for PMTCT



Number of children in need receiving ART

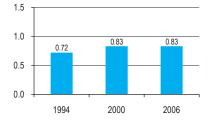


% of young people aged 15–24 with multiple partners and who used a condom at last sex









Children and AIDS fact sheet: Croatia

Estimated adult HIV prevalence rate		<0.1%	
Source: UNAIDS, 2008			
PREVENT MOTHER-TO-CHILD TRANSMISSION OF HIV			
Antenatal care coverage		-	
Estimated number of births per year Source: UN Population Division, 2008		42,000	
Estimated number of HIV+ pregnant women		-	
Number and % of HIV+ pregnant women receiving ARVs for PMTCT	2	_	
Source: MOH, 2007			
PROVIDE PAEDIATRIC HIV TREATMENT			
Estimated number of children living with HIV		-	
Number and % of infants born to HIV+ women receiving cotrimoxazole			
prophylaxis within 2 months of birth	-	-	
Number and % of infants born to HIV+ women receiving a virological			
test for HIV diagnosis within 2 months of birth	-	-	
Estimated number of children in need of ART			
		-	
Number and % of children in need receiving ART	4	-	
Source: MOH, 2008			

PREVENT INFECTION AMONG ADOLESCENTS AND YOUNG PEOPLE

Estimated HIV prevalence among young people aged 15–24	M:	-	F:	-	
HIV prevalence among most-at-risk populations Source: UNAIDS, 2008	FSW:	1.4%	IDU:	0.6%	
Knowledge of HIV prevention among young people aged 15–24	M:	-	F:	-	
Sex before age 15 among young people aged 15–19	M:	-	F:	-	
% of young people aged 15–24 who had sex with more than one partner in the last 12 months	M:	-	F:	-	
Condom use at last sex among young people aged 15–24 with multiple partners	M:	-	F:	-	
% of sex workers who used a condom with their most recent client	M:	-	F:	-	
% of IDUs who used sterile equipment at last injection				-	
% of men who used a condom the last time they had sex with a male partner _{Source: UNAIDS, 2008}				53%	

PROTECT AND SUPPORT CHILDREN AFFECTED BY HIV AND AIDS

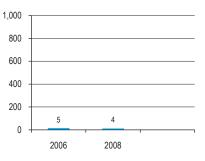
Estimated number of children orphaned by all causes	-
Estimated number of children orphaned by AIDS	-
Estimated number of double orphans by all causes	-
Orphan school attendance ratio	-
% of orphans receiving external support	_

M/F = male/female; FSW = female sex workers; IDU = injecting drug users. Dash (-) means data not available.
* Represents the uncertainty range around the estimates.

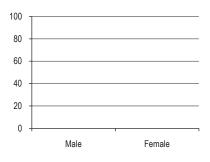
Rev. December 2009

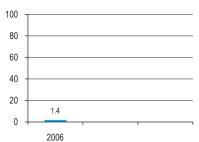
2007

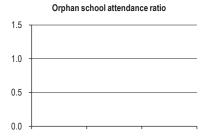
Number of children in need receiving ART



% of young people aged 15–24 with multiple partners and who used a condom at last sex







Children and AIDS fact sheet: Cuba

Estimated adult HIV prevalence rate		0.1%	
Source: UNAIDS, 2008			
PREVENT MOTHER-TO-CHILD TRANSMISSION OF H	IIV		
Antenatal care coverage		100%	
Source: Ministry of Public Health, 2007			
Estimated number of births per year		118,000	
Source: UN Population Division, 2008			
Estimated number of HIV+ pregnant women		<100	
Source: UNAIDS/WHO, 2009		[<100 - <200]*	
Number and % of HIV+ pregnant women receiving ARVs for PMTCT	41	_	
Source: MOH, 2007		[34% - >95%]*	
PROVIDE PAEDIATRIC HIV TREATMENT			
Estimated number of children living with HIV		-	
Number and % of infants born to HIV+ women receiving cotrimoxazole			
prophylaxis within 2 months of birth	1	1%	
Source: MOH, 2007			
Number and % of infants born to HIV+ women receiving a virological			
test for HIV diagnosis within 2 months of birth	41	55%	
Source: MOH, 2007			
Estimated number of children in need of ART		_	
Source: UNAIDS/WHO, 2009		[<100]*	
Number and % of children in need receiving ART	19	_	
Source: MOH, 2008		[37% – >95%]*	

PREVENT INFECTION AMONG ADOLESCENTS AND YOUNG PEOPLE

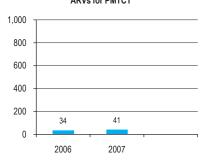
Estimated HIV prevalence among young people aged 15–24 Source: UNAIDS, 2008	M:	0.1%	F:	0.1%	
HIV prevalence among most-at-risk populations Source: UNAIDS, 2008	FSW:	0.1%	IDU:	-	
Knowledge of HIV prevention among young people aged 15–24 Source: MICS, 2006	M:	-	F:	51.9%	
Sex before age 15 among young people aged 15–19	M:	-	F:	-	
% of young people aged 15–24 who had sex with more than one partner in the last 12 months	M:	-	F:	-	
Condom use at last sex among young people aged 15–24 with multiple partners	M:	-	F:	-	
% of sex workers who used a condom with their most recent client Source: UNAIDS, 2008	M:	63%	F:	56%	
% of IDUs who used sterile equipment at last injection				-	
% of men who used a condom the last time they had sex with a male partner Source: UNAIDS, 2008				55%	

PROTECT AND SUPPORT CHILDREN AFFECTED BY HIV AND AIDS

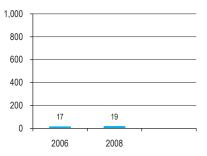
Estimated number of children orphaned by all causes Source: UNAIDS, 2008	99,000	
Estimated number of children orphaned by AIDS	-	
Estimated number of double orphans by all causes Source: UNAIDS, 2008	2,100	
Orphan school attendance ratio	-	
% of orphans receiving external support	-	

M/F = male/female; FSW = female sex workers; IDU = injecting drug users. Dash (-) means data not available.
* Represents the uncertainty range around the estimates.

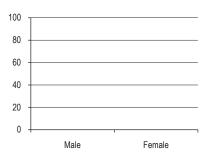
Number of HIV+ pregnant women receiving ARVs for PMTCT



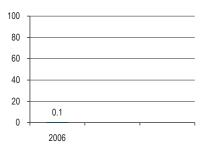
Number of children in need receiving ART




% of young people aged 15-24 with multiple partners and who used a condom at last sex



HIV prevalence among female sex workers (%)





Children and AIDS fact sheet: Democratic People's Republic of Korea

_

1

Estimated adult HIV prevalence rate

E.C.

PREVENT MOTHER-TO-CHILD TRANSMISSION OF HIV

Antenatal care coverage		-
Estimated number of births per year Source: UN Population Division, 2008		327,000
Estimated number of HIV+ pregnant women Source: UNAIDS/WHO, 2009		<100 [<100]*
Number and $\%$ of HIV+ pregnant women receiving ARVs for PMTCT	-	-

PROVIDE PAEDIATRIC HIV TREATMENT f abilda . e. e.

Estimated number of children living with HIV		-
Number and % of infants born to HIV+ women receiving cotrimoxazole prophylaxis within 2 months of birth	_	-
Number and % of infants born to HIV+ women receiving a virological test for HIV diagnosis within 2 months of birth	_	-
Estimated number of children in need of ART Source: UNAIDS/WHO, 2009		_ [<100]*
Number and % of children in need receiving ART	-	-

PREVENT INFECTION AMONG ADOLESCENTS AND YOUNG PEOPLE

Estimated HIV prevalence among young people aged 15-24	M:	-	F:	-	
HIV prevalence among most-at-risk populations	FSW:	-	IDU:	-	
Knowledge of HIV prevention among young people aged 15–24	M:	-	F:	-	
Sex before age 15 among young people aged 15–19	M:	-	F:	-	
% of young people aged 15–24 who had sex with more than one partner in the last 12 months	M:	-	F:	-	
Condom use at last sex among young people aged 15–24 with multiple partners	M:	-	F:	-	
% of sex workers who used a condom with their most recent client	M:	-	F:	-	
% of IDUs who used sterile equipment at last injection				-	
% of men who used a condom the last time they had sex with a male partner				_	

PROTECT AND SUPPORT CHILDREN AFFECTED BY HIV AND AIDS

Estimated number of children orphaned by all causes Source: UNAIDS, 2008	530,000
Estimated number of children orphaned by AIDS	-
Estimated number of double orphans by all causes Source: UNAIDS, 2008	29,000
Orphan school attendance ratio	-
% of orphans receiving external support	-

M/F = male/female; FSW = female sex workers; IDU = injecting drug users. Dash (-) means data not available.
* Represents the uncertainty range around the estimates.

Rev. December 2009

,000	
800	
600	
400	
200	
0	· · · · · · · · · · · · · · · · · · ·

Number of children in need receiving ART

1,000	1
800	
600	
400	
200	
0	· · · · · · · · · · · · · · · · · · ·

% of young people aged 15-24 with multiple partners and who used a condom at last sex

100	-		
80	-		
60	-		
40	_		
20	-		
0	_		
		Male	Female

HIV prevalence among female sex workers (%)

100	1
80	
60	
40	
20	
0	ļ,

Orphan school attendance ratio

1.5

1.0

0.5

0.0

Children and AIDS fact sheet: Democratic Republic of the Congo

Estimated adult HIV prevalence rate 1.2% – 1.5% Source: UNAIDS.2008

PREVENT MOTHER-TO-CHILD TRANSMISSION OF	HIV		
Antenatal care coverage Source: DHS, 2007		85%	
Estimated number of births per year Source: UN Population Division, 2008		2,886,000	
Estimated number of HIV+ pregnant women Source: UNAIDS/WHO, 2009		32,000 [17,000 – 48,000]*	
Number and % of HIV+ pregnant women receiving ARVs for PMTCT Source: MOH, 2008	1,776	5% [4% – 10%]*	
PROVIDE PAEDIATRIC HIV TREATMENT			

Estimated	number of	childron	living	with UIV	

0		
Number and % of infants born to HIV+ women receiving cotrimoxazole prophylaxis within 2 months of birth Source: MOH, 2008	83	0%
Number and % of infants born to HIV+ women receiving a virological test for HIV diagnosis within 2 months of birth	-	_
Estimated number of children in need of ART Source: UNAIDS/WHO, 2009		16,000 [9,900 – 22,000]*
Number and % of children in need receiving ART Source: MOH, 2008	4,053	25% [18% - 41%]*

PREVENT INFECTION AMONG ADOLESCENTS AND YOUNG PEOPLE

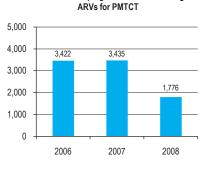
Estimated HIV prevalence among young people aged 15–24	M:	-	F:	-	
HIV prevalence among most-at-risk populations Source: UNAIDS, 2008	FSW:	14.7%	IDU:	-	
Knowledge of HIV prevention among young people aged 15–24 Source: DHS, 2007	M:	20.7%	F:	15.1%	
Sex before age 15 among young people aged 15–19 Source: DHS, 2007	M:	18.3%	F:	17.9%	
% of young people aged 15–24 who had sex with more than one partner in the last 12 months Source: DHS, 2007	M:	14.3%	F:	3.3%	
Condom use at last sex among young people aged 15–24 with multiple partners Source: DHS, 2007	M:	22.3%	F:	8.6%	
% of sex workers who used a condom with their most recent client Source: UNAIDS, 2008	M:	-	F:	61%	
% of IDUs who used sterile equipment at last injection				-	
% of men who used a condom the last time they had sex with a male partner				-	

PROTECT AND SUPPORT CHILDREN AFFECTED BY HIV AND AIDS

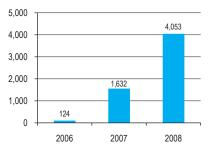
Estimated number of children orphaned by all causes Source: UNAIDS, 2008	4,500,000
Estimated number of children orphaned by AIDS	-
Estimated number of double orphans by all causes Source: UNAIDS, 2008	740,000
Orphan school attendance ratio Source: DHS, 2007	0.77
% of orphans receiving external support Source: DHS, 2007	9.2%

M/F = male/female; FSW = female sex workers; *IDU* = injecting drug users. Dash (–) means data not available. * Represents the uncertainty range around the estimates.

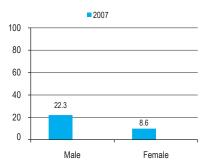
Number of HIV+ pregnant women receiving

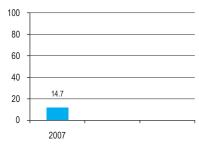


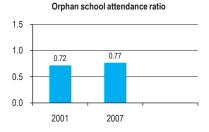
Number of children in need receiving ART



% of young people aged 15–24 with multiple partners and who used a condom at last sex







Children and AIDS fact sheet: Djibouti

Estimated adult HIV prevalence rate		3.1%	
Source: UNAIDS, 2008			
PREVENT MOTHER-TO-CHILD TRANSMISSION OF HI	v		
Antenatal care coverage Source: MICS, 2006		92%	
Estimated number of births per year Source: UN Population Division, 2008		24,000	
Estimated number of HIV+ pregnant women Source: UNAIDS/WHO, 2009		<1,000 [<500 - 1,100]*	
Number and % of HIV+ pregnant women receiving ARVs for PMTCT Source: MOH, 2008	43	6% [4% – 13%]*	
PROVIDE PAEDIATRIC HIV TREATMENT			
Estimated number of children living with HIV Source: UNAIDS, 2008		1,100	
Number and % of infants born to HIV+ women receiving cotrimoxazole prophylaxis within 2 months of birth	00	400/	
Source: MOH, 2008	93	13%	
Number and % of infants born to HIV+ women receiving a virological			
test for HIV diagnosis within 2 months of birth	-	-	
Estimated number of children in need of ART Source: UNAIDS/WHO, 2009		<500 [<200 - <1,000]*	
Number and % of children in need receiving ART Source: MOH, 2008	24	7% [4% – 13%]*	

PREVENT INFECTION AMONG ADOLESCENTS AND YOUNG PEOPLE

	U AIT				-
Estimated HIV prevalence among young people aged 15–24 Source: UNAIDS, 2008	M:	0.7%	F:	2.1%	
HIV prevalence among most-at-risk populations	FSW:	-	IDU:	-	
Knowledge of HIV prevention among young people aged 15–24 Source: MICS, 2006	M:	-	F:	18.4%	
Sex before age 15 among young people aged 15–19	M:	-	F:	-	
% of young people aged 15–24 who had sex with more than one partner in the last 12 months	M:	-	F:	-	
Condom use at last sex among young people aged 15–24 with multiple partners	M:	-	F:	-	
% of sex workers who used a condom with their most recent client	M:	-	F:	-	
% of IDUs who used sterile equipment at last injection				-	
% of men who used a condom the last time they had sex with a male partner				_	

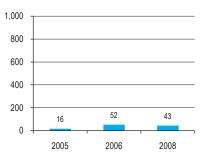
PROTECT AND SUPPORT CHILDREN AFFECTED BY HIV AND AIDS

Estimated number of children orphaned by all causes Source: UNAIDS, 2008	42,000	
Estimated number of children orphaned by AIDS Source: UNAIDS, 2008	5,200	
Estimated number of double orphans by all causes Source: UNAIDS, 2008	5,800	
Orphan school attendance ratio	-	
% of orphans receiving external support	-	

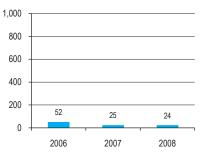
M/F = male/female; FSW = female sex workers; IDU = injecting drug users. Dash (-) means data not available.
* Represents the uncertainty range around the estimates.

Rev. December 2009

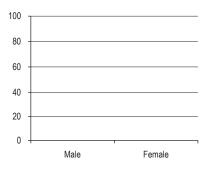
Number of HIV+ pregnant women receiving ARVs for PMTCT




Number of children in need receiving ART




% of young people aged 15-24 with multiple partners and who used a condom at last sex



HIV prevalence among female sex workers (%)





Children and AIDS fact sheet: Dominica

Estimated adult HIV prevalence rate

PREVENT MOTHER-TO-CHILD TRANSMISSION OF HIN Antenatal care coverage Source: Health Situation in the Americas, PAHOWHO, 2008	/	100%
Estimated number of births per year Source: UN Population Division, 2008		1,000
Estimated number of HIV+ pregnant women		-
Number and % of HIV+ pregnant women receiving ARVs for PMTCT Source: MOH, 2007	1	-
PROVIDE PAEDIATRIC HIV TREATMENT Estimated number of children living with HIV		-

 Number and % of infants born to HIV+ women receiving cotrimoxazole

 prophylaxis within 2 months of birth
 2

 Source: MOH, 2006

 Number and % of infants born to HIV+ women receiving a virological

 test for HIV diagnosis within 2 months of birth

 Estimated number of children in need of ART

 Number and % of children in need receiving ART
 2

 Source: MOH, 2007

PREVENT INFECTION AMONG ADOLESCENTS AND YOUNG PEOPLE

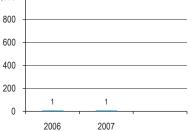
Estimated HIV prevalence among young people aged 15-24	M:	-	F:	-	
HIV prevalence among most-at-risk populations	FSW:	-	IDU:	-	
Knowledge of HIV prevention among young people aged 15–24	M:	-	F:	-	
Sex before age 15 among young people aged 15–19	M:	-	F:	-	
% of young people aged 15–24 who had sex with more than one partner in the last 12 months	M:	-	F:	-	
Condom use at last sex among young people aged 15–24 with multiple partners	M:	-	F:	-	
% of sex workers who used a condom with their most recent client	M:	-	F:	-	
% of IDUs who used sterile equipment at last injection				-	
% of men who used a condom the last time they had sex with a male partner				-	
PROTECT AND SUPPORT CHILDREN AFFEC	TED B	(HIV	AND A	IDS	

Estimated number of children orphaned by all causes	-
Estimated number of children orphaned by AIDS	-
Estimated number of double orphans by all causes	-
Orphan school attendance ratio	-
% of orphans receiving external support	-

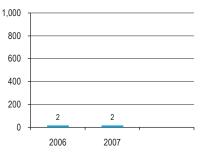
F HIV 1,000

_

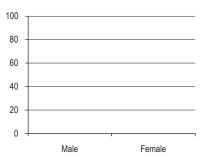
Number of HIV+ pregnant women receiving ARVs for PMTCT



Number of children in need receiving ART




% of young people aged 15–24 with multiple partners and who used a condom at last sex



HIV prevalence among female sex workers (%)

100 ·	
80 ·	
60	
40 -	
20	
0	

Orphan school attendance ratio



M/F = male/female; FSW = female sex workers; IDU = injecting drug users. Dash (-) means data not available. * Represents the uncertainty range around the estimates.

Children and AIDS fact sheet: Dominican Republic

Estimated adult HIV prevalence rate	1.1%
Source: UNAIDS, 2008	

PREVENT MOTHER-TO-CHILD TRANSMISSION OF H	IV		
Antenatal care coverage Source: DHS, 2007		99%	
Estimated number of births per year Source: UN Population Division, 2008		224,000	
Estimated number of HIV+ pregnant women Source: UNAIDSWHO, 2009		1,900 [<1,000 – 2,800]*	
Number and % of HIV+ pregnant women receiving ARVs for PMTCT Source: MOH, 2008	1,034	 [37% – >95%]*	
PROVIDE PAEDIATRIC HIV TREATMENT			
Estimated number of children living with HIV Source: UNAIDS, 2008		2,700	
Number and % of infants born to HIV+ women receiving cotrimoxazole prophylaxis within 2 months of birth	-	-	
Number and % of infants born to HIV+ women receiving a virological test for HIV diagnosis within 2 months of birth Source: MOH, 2008	391	21%	

554/55. Mort, 2000		
Estimated number of children in need of ART		-
Number and % of children in need receiving ART	782	_
Source: MOH, 2008		


PREVENT INFECTION AMONG ADOLESCENTS AND YOUNG PEOPLE

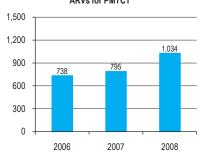
	Revent infection among addlescent	J AN			EOFL	
E	stimated HIV prevalence among young people aged 15–24 Source: UNAIDS, 2008	M:	0.3%	F:	0.6%	
F	IV prevalence among most-at-risk populations Source: UNAIDS, 2008	FSW:	2.7%	IDU:	-	
k	(nowledge of HIV prevention among young people aged 15–24 Source: DHS, 2007	M:	33.7%	F:	40.8%	
S	Sex before age 15 among young people aged 15–19 Source: DHS, 2007	M:	21.1%	F:	14.0%	
	6 of young people aged 15–24 who had sex with more than one artner in the last 12 months Source: DHS, 2007	M:	23.0%	F:	4.5%	
	Condom use at last sex among young people aged 15–24 with multiple artners Source: DHS, 2007	M:	61.8%	F:	33.9%	
%	6 of sex workers who used a condom with their most recent client	M:	-	F:	-	
%	6 of IDUs who used sterile equipment at last injection				-	
	6 of men who used a condom the last time they had sex with a male artner Source: UNAIDS, 2008				79%	

PROTECT AND SUPPORT CHILDREN AFFECTED BY HIV AND AIDS

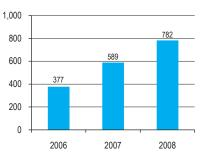
Estimated number of children orphaned by all causes Source: UNAIDS, 2008	170,000
Estimated number of children orphaned by AIDS	-
Estimated number of double orphans by all causes Source: UNAIDS, 2008	6,600
Orphan school attendance ratio Source: DHS, 2007	0.77
% of orphans receiving external support	-

M/F = male/female; FSW = female sex workers; IDU = injecting drug users. Dash (-) means data not available.
* Represents the uncertainty range around the estimates.

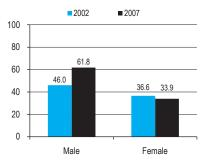




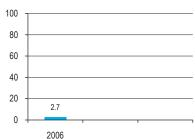
Number of children in need receiving ART



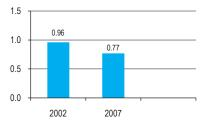
% of young people aged 15-24 with multiple partners and who used a condom at last sex



HIV prevalence among female sex workers (%)



Orphan school attendance ratio



Children and AIDS fact sheet: Ecuador

Estimated adult HIV prevalence rate	0.3%
Source: UNAIDS, 2008	
PREVENT MOTHER-TO-CHILD TRANSMISSION OF HIV	
Antenatal care coverage Source: ENDEMAIN (RHS), 2004	84%
Estimated number of births per year Source: UN Population Division, 2008	281,000
Estimated number of HIV+ pregnant women Source: UNAIDS/WHO, 2009	<1,000 [<500 – 1,200]*
Number and % of HIV+ pregnant women receiving ARVs for PMTCT 27 Source: MOH, 2008	7 – [24% – 81%]*
PROVIDE PAEDIATRIC HIV TREATMENT Estimated number of children living with HIV	-
Number and % of infants born to HIV+ women receiving cotrimoxazole prophylaxis within 2 months of birth	
Number and % of infants born to HIV+ women receiving a virological test for HIV diagnosis within 2 months of birth	
Estimated number of children in need of ART Source: UNAIDS/WHO, 2009	 [<500 - <1,000]*
Number and % of children in need receiving ART 2 Source: MOH, 2008	9 <u> </u>


PREVENT INFECTION AMONG ADOLESCENTS AND YOUNG PEOPLE

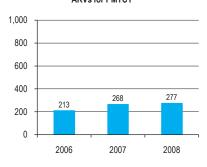
Estimated HIV prevalence among young people aged 15–24 Source: UNAIDS, 2008	M:	0.4%	F:	0.2%	
HIV prevalence among most-at-risk populations	FSW:	-	IDU:	-	
Knowledge of HIV prevention among young people aged 15–24	M:	-	F:	-	
Sex before age 15 among young people aged 15–19	M:	-	F:	-	
% of young people aged 15–24 who had sex with more than one partner in the last 12 months	M:	-	F:	-	
Condom use at last sex among young people aged 15–24 with multiple partners	M:	-	F:	-	
% of sex workers who used a condom with their most recent client Source: UNAIDS, 2008	M:	-	F:	95%	
% of IDUs who used sterile equipment at last injection				-	
% of men who used a condom the last time they had sex with a male partner Source: UNAIDS, 2008				63%	

PROTECT AND SUPPORT CHILDREN AFFECTED BY HIV AND AIDS

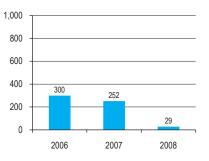
Estimated number of children orphaned by all causes Source: UNAIDS, 2008	200,000
Estimated number of children orphaned by AIDS	-
Estimated number of double orphans by all causes Source: UNAIDS, 2008	5,400
Orphan school attendance ratio	-
% of orphans receiving external support	-

M/F = male/female; FSW = female sex workers; IDU = injecting drug users. Dash (-) means data not available.
* Represents the uncertainty range around the estimates.

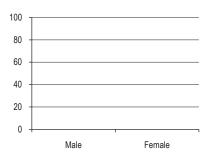




Number of children in need receiving ART




% of young people aged 15-24 with multiple partners and who used a condom at last sex



HIV prevalence among female sex workers (%)



Orphan school attendance ratio



UNICEF, UNAIDS and WHO, Children and AIDS: Country Fact Sheets 2009 44

Estimated adult HIV prevalence rate

PREVENT MOTHER-TO-CHILD TRANSMISSION OF HIV

		740/	
Antenatal care coverage Source: DHS, 2008		74%	
Estimated number of births per year Source: UN Population Division, 2008		2,015,000	
Estimated number of HIV+ pregnant women Source: UNAIDS/WHO, 2009		<500 [<100 - <500]*	
Number and % of HIV+ pregnant women receiving ARVs for PMTCT Source: MOH, 2008	3		
PROVIDE PAEDIATRIC HIV TREATMENT			
Estimated number of children living with HIV		-	
Number and % of infants born to HIV+ women receiving cotrimoxazole			

prophylaxis within 2 months of birth	-	-
Number and % of infants born to HIV+ women receiving a virological test for HIV diagnosis within 2 months of birth Source: MOH, 2007	5	2%
Estimated number of children in need of ART Source: UNAIDS/WHO, 2009		 [<100 - <200]*
Number and % of children in need receiving ART Source: MOH, 2008	23	 [13% – 55%]*

PREVENT INFECTION AMONG ADOLESCENTS AND YOUNG PEOPLE

Estimated HIV prevalence among young people aged 15–24	M:	-	F:	-	
HIV prevalence among most-at-risk populations	FSW:	-	IDU:	-	
Knowledge of HIV prevention among young people aged 15–24 Source: DHS, 2008	M:	18.3%	F:	4.8%	
Sex before age 15 among young people aged 15–19	M:	-	F:	-	
% of young people aged 15–24 who had sex with more than one partner in the last 12 months	M:	-	F:	-	
Condom use at last sex among young people aged 15–24 with multiple partners	M:	-	F:	-	
% of sex workers who used a condom with their most recent client	M:	-	F:	-	
% of IDUs who used sterile equipment at last injection				-	
% of men who used a condom the last time they had sex with a male partner				_	

PROTECT AND SUPPORT CHILDREN AFFECTED BY HIV AND AIDS

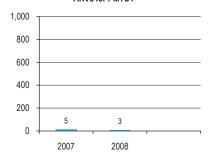
Estimated number of children orphaned by all causes Source: UNAIDS, 2008	1,400,000
Estimated number of children orphaned by AIDS	-
Estimated number of double orphans by all causes Source: UNAIDS, 2008	56,000
Orphan school attendance ratio	-
% of orphans receiving external support	-

M/F = male/female; FSW = female sex workers; IDU = injecting drug users. Dash (-) means data not available.
* Represents the uncertainty range around the estimates.

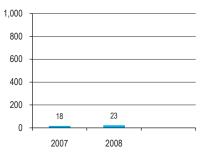
Rev. December 2009

Number of HIV+ pregnant women receiving ARVs for PMTCT

_



Number of children in need receiving ART




% of young people aged 15–24 with multiple partners and who used a condom at last sex

100 -		
80 -		
60 -		
40 -		
20 -		
0 -		
	Male	Female

HIV prevalence among female sex workers (%)

100	1
80	
60	
40	
20	
0	ļ



Children and AIDS fact sheet: El Salvador

Estimated adult HIV prevalence rate	0.8%
Source, Oranios, 2000	
PREVENT MOTHER-TO-CHILD TRANSMISSION OF HIV	
Antenatal care coverage Source: FESAL, 2008	94%
Estimated number of births per year Source: UN Population Division, 2008	124,000
Estimated number of HIV+ pregnant women Source: UNAIDS/WHO, 2009	<1,000 [<500 - <1,000]*
Number and % of HIV+ pregnant women receiving ARVs for PMTCT 18 Source: MOH, 2008	9 – [23% – 69%]*
PROVIDE PAEDIATRIC HIV TREATMENT	
Estimated number of children living with HIV	-
Number and % of infants born to HIV+ women receiving cotrimoxazole prophylaxis within 2 months of birth Source: MOH, 2008	0 2%
Number and % of infants born to HIV+ women receiving a virological test for HIV diagnosis within 2 months of birth	
Estimated number of children in need of ART Source: UNAIDS/WHO, 2009	
Number and % of children in need receiving ART 56. Source: MOH, 2008	2 – [>95%]*

PREVENT INFECTION AMONG ADOLESCENTS AND YOUNG PEOPLE

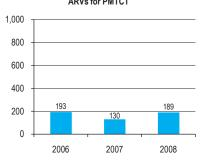
Estimated HIV prevalence among young people aged 15–24 Source: UNAIDS, 2008	M:	0.9%	F:	0.5%	
HIV prevalence among most-at-risk populations Source: UNAIDS, 2008	FSW:	3.9%	IDU:	-	
Knowledge of HIV prevention among young people aged 15–24 Source: FESAL, 2008	M:	-	F:	27.3%	
Sex before age 15 among young people aged 15–19	M:	-	F:	-	
% of young people aged 15–24 who had sex with more than one partner in the last 12 months	M:	-	F:	-	
Condom use at last sex among young people aged 15–24 with multiple partners	M:	-	F:	-	
% of sex workers who used a condom with their most recent client Source: UNAIDS, 2008	M:	89%	F:	97%	
% of IDUs who used sterile equipment at last injection				-	
% of men who used a condom the last time they had sex with a male partner Source: UNAIDS, 2008				83%	

PROTECT AND SUPPORT CHILDREN AFFECTED BY HIV AND AIDS

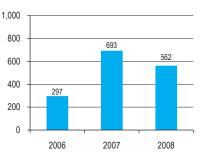
Estimated number of children orphaned by all causes Source: UNAIDS, 2008	130,000	
Estimated number of children orphaned by AIDS	-	
Estimated number of double orphans by all causes Source: UNAIDS, 2008	4,600	
Orphan school attendance ratio	-	
% of orphans receiving external support	-	

M/F = male/female; FSW = female sex workers; IDU = injecting drug users. Dash (-) means data not available.
* Represents the uncertainty range around the estimates.

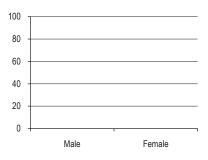
Number of HIV+ pregnant women receiving ARVs for PMTCT

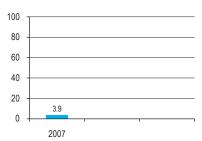


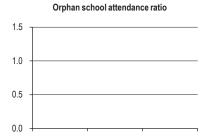
Number of children in need receiving ART



% of young people aged 15–24 with multiple partners and who used a condom at last sex







Children and AIDS fact sheet: Equatorial Guinea

Estimated adult HIV prevalence rate	3.4%
Source: UNAIDS. 2008	

PREVENT MOTHER-TO-CHILD TRANSMISSION OF HIV

Antenatal care coverage		-
Estimated number of births per year Source: UN Population Division, 2008		25,000
Estimated number of HIV+ pregnant women Source: UNAIDS/WHO, 2009	[<1	1,400 ,000 – 2,300]*
Number and % of HIV+ pregnant women receiving ARVs for PMTCT Source: MOH, 2008	567	40% [25% - 76%]*

PROVIDE PAEDIATRIC HIV TREATMENT

Estimated number of children living with HIV Source: UNAIDS, 2008		<1,000	
Number and % of infants born to HIV+ women receiving cotrimoxazole prophylaxis within 2 months of birth	-	-	
Number and % of infants born to HIV+ women receiving a virological test for HIV diagnosis within 2 months of birth	-	-	
Estimated number of children in need of ART Source: UNAIDS/WHO, 2009		<1,000 [<500 - <1,000]*	
Number and % of children in need receiving ART Source: MOH, 2008	14	3% [2% – 6%]*	

PREVENT INFECTION AMONG ADOLESCENTS AND YOUNG PEOPLE

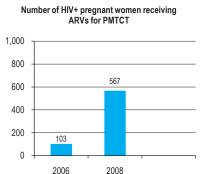
Estimated HIV prevalence among young people aged 15–24 Source: UNAIDS, 2008	M:	0.8%	F:	2.5%
HIV prevalence among most-at-risk populations	FSW:	-	IDU:	-
Knowledge of HIV prevention among young people aged 15–24	M:	-	F:	-
Sex before age 15 among young people aged 15–19	M:	-	F:	-
% of young people aged 15–24 who had sex with more than one partner in the last 12 months	M:	-	F:	-
Condom use at last sex among young people aged 15–24 with multiple partners	M:	-	F:	-
% of sex workers who used a condom with their most recent client	M:	-	F:	-
% of IDUs who used sterile equipment at last injection				-
% of men who used a condom the last time they had sex with a male partner				-

PROTECT AND SUPPORT CHILDREN AFFECTED BY HIV AND AIDS

Estimated number of children orphaned by all causes Source: UNAIDS, 2008	32,000
Estimated number of children orphaned by AIDS Source: UNAIDS, 2008	4,800
Estimated number of double orphans by all causes Source: UNAIDS, 2008	5,200
Orphan school attendance ratio	-
% of orphans receiving external support	-

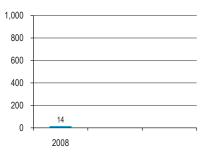
M/F = male/female; FSW = female sex workers; IDU = injecting drug users. Dash (-) means data not available.
* Represents the uncertainty range around the estimates.

Rev. December 2009

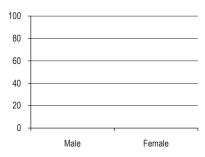


0 200

Number of children in need receiving ART




% of young people aged 15-24 with multiple partners and who used a condom at last sex



HIV prevalence among female sex workers (%)





Children and AIDS fact sheet: Eritrea

Estimated adult HIV prevalence rate	1.3%
Source: UNAIDS, 2008	

PREVENT MOTHER-TO-CHILD TRANSMISSION OF HIV

Amerialal care coverage		-
Estimated number of births per year Source: UN Population Division, 2008		182,000
Estimated number of HIV+ pregnant women Source: UNAIDS/WHO, 2009	[<1	1,500 ,000 – 2,600]*
Number and % of HIV+ pregnant women receiving ARVs for PMTCT Source: MOH, 2008	424	29% [16% – 59%]*

PROVIDE PAEDIATRIC HIV TREATMENT

Estimated number of children living with HIV Source: UNAIDS, 2008		3,100	
Number and % of infants born to HIV+ women receiving cotrimoxazole prophylaxis within 2 months of birth _{Source: MOH, 2008}	225	15%	
Number and % of infants born to HIV+ women receiving a virological test for HIV diagnosis within 2 months of birth	_	-	
Estimated number of children in need of ART Source: UNAIDS/WHO, 2009		<1,000 [<500 – 1,400]*	
Number and % of children in need receiving ART Source: MOH, 2008	249	29% [17% - 54%]*	


PREVENT INFECTION AMONG ADOLESCENTS AND YOUNG PEOPLE

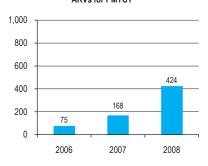
Estimated HIV prevalence among young people aged 15–24 Source: UNAIDS, 2008	M:	0.3%	F:	0.9%
HIV prevalence among most-at-risk populations Source: UNAIDS, 2008	FSW:	9.7%	IDU:	-
Knowledge of HIV prevention among young people aged 15–24	M:	-	F:	-
Sex before age 15 among young people aged 15–19	M:	-	F:	-
% of young people aged 15–24 who had sex with more than one partner in the last 12 months	M:	-	F:	-
Condom use at last sex among young people aged 15–24 with multiple partners	M:	-	F:	-
% of sex workers who used a condom with their most recent client	M:	-	F:	-
% of IDUs who used sterile equipment at last injection				-
% of men who used a condom the last time they had sex with a male partner				-

PROTECT AND SUPPORT CHILDREN AFFECTED BY HIV AND AIDS

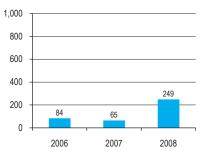
Estimated number of children orphaned by all causes Source: UNAIDS, 2008	280,000
Estimated number of children orphaned by AIDS Source: UNAIDS, 2008	18,000
Estimated number of double orphans by all causes Source: UNAIDS, 2008	34,000
Orphan school attendance ratio	-
% of orphans receiving external support	-

M/F = male/female; FSW = female sex workers; IDU = injecting drug users. Dash (-) means data not available.
* Represents the uncertainty range around the estimates.

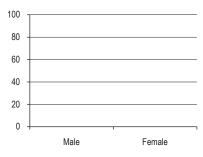




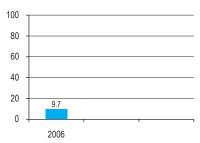
Number of children in need receiving ART



% of young people aged 15–24 with multiple partners and who used a condom at last sex



HIV prevalence among female sex workers (%)





Children and AIDS fact sheet: Ethiopia

Estimated adult HIV prevalence rate	2.1%
Source: UNAIDS, 2008	
PREVENT MOTHER-TO-CHILD TRANSMISSION OF HIV	

Antenatal care coverage Source: DHS, 2005		28%	
Estimated number of births per year Source: UN Population Division, 2008		3,093,000	
Estimated number of HIV+ pregnant women Source: UNAIDS/WHO, 2009		36,000 [18,000 - 54,000]*	
Number and % of HIV+ pregnant women receiving ARVs for PMTCT Source: MOH, 2008	6,354	18% [12% – 35%]*	

PROVIDE PAEDIATRIC HIV TREATMENT

Estimated number of children living with HIV Source: UNAIDS, 2008		92,000	
Number and % of infants born to HIV+ women receiving cotrimoxazole prophylaxis within 2 months of birth Source: MOH, 2008	895	2%	
Number and % of infants born to HIV+ women receiving a virological test for HIV diagnosis within 2 months of birth	_	_	
Estimated number of children in need of ART Source: UNAIDS/WHO, 2009		23,000 [12,000 – 34,000]*	
Number and % of children in need receiving ART Source: MOH, 2008	7,399	33% [22% – 61%]*	

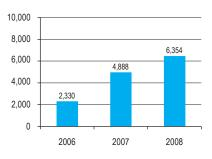
PREVENT INFECTION AMONG ADOLESCENTS AND YOUNG PEOPLE

Estimated HIV prevalence among young people aged 15–24 Source: UNAIDS, 2008	M:	0.5%	F:	1.5%	
HIV prevalence among most-at-risk populations	FSW:	-	IDU:	-	
Knowledge of HIV prevention among young people aged 15–24 Source: DHS, 2005	M:	33.3%	F:	20.5%	
Sex before age 15 among young people aged 15–19 Source: DHS, 2005	M:	1.7%	F:	11.1%	
% of young people aged 15–24 who had sex with more than one partner in the last 12 months _{Source: DHS, 2005}	M:	0.9%	F:	0.1%	
Condom use at last sex among young people aged 15–24 with multiple partners	M:	-	F:	-	
% of sex workers who used a condom with their most recent client Source: UNAIDS, 2008	M:	-	F:	84%	
% of IDUs who used sterile equipment at last injection				-	
% of men who used a condom the last time they had sex with a male partner				_	

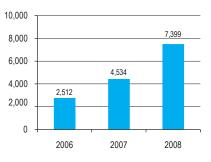
PROTECT AND SUPPORT CHILDREN AFFECTED BY HIV AND AIDS

Estimated number of children orphaned by all causes Source: UNAIDS, 2008	5,000,000
Estimated number of children orphaned by AIDS Source: UNAIDS, 2008	650,000
Estimated number of double orphans by all causes Source: UNAIDS, 2008	630,000
Orphan school attendance ratio Source: DHS, 2005	0.90
% of orphans receiving external support	-

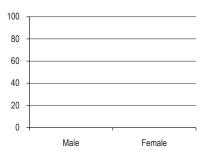
M/F = male/female; FSW = female sex workers; IDU = injecting drug users. Dash (–) means data not available. * Represents the uncertainty range around the estimates. Number of HIV+ pregnant women receiving ARVs for PMTCT




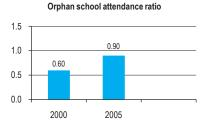
Number of children in need receiving ART



% of young people aged 15–24 with multiple partners and who used a condom at last sex







Children and AIDS fact sheet: Fiji

Estimated adult HIV prevalence rate	0.1%
Source: UNAIDS, 2008	
PREVENT MOTHER-TO-CHILD TRANSMISSION OF HIV	
Antenatal care coverage	-
Estimated number of births per year Source: UN Population Division. 2008	18,000
Estimated number of HIV+ pregnant women	<100

Estimated humber of hiv+ pregnant women	
Source: UNAIDS/WHO, 2009	
Number and % of HIV+ pregnant women receiving ARVs for PMTCT Source: MOH, 2008	3

PROVIDE PAEDIATRIC HIV TREATMENT

Estimated number of children living with HIV		-
Number and % of infants born to HIV+ women receiving cotrimoxazole prophylaxis within 2 months of birth Source: MOH, 2008	2	25%
Number and % of infants born to HIV+ women receiving a virological test for HIV diagnosis within 2 months of birth Source: MOH, 2008	1	13%
Estimated number of children in need of ART Source: UNAIDS/WHO, 2009		_ [<100]*
Number and % of children in need receiving ART Source: MOH, 2008	0	

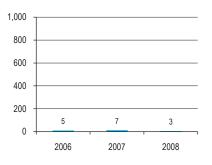
PREVENT INFECTION AMONG ADOLESCENTS AND YOUNG PEOPLE

Estimated HIV prevalence among young people aged 15–24 Source: UNAIDS, 2008	M:	0.1%	F:	-
HIV prevalence among most-at-risk populations	FSW:	-	IDU:	-
Knowledge of HIV prevention among young people aged 15–24	M:	-	F:	-
Sex before age 15 among young people aged 15–19	M:	-	F:	-
% of young people aged 15–24 who had sex with more than one partner in the last 12 months	M:	-	F:	-
Condom use at last sex among young people aged 15–24 with multiple partners	M:	-	F:	-
% of sex workers who used a condom with their most recent client	M:	-	F:	-
% of IDUs who used sterile equipment at last injection				-
% of men who used a condom the last time they had sex with a male partner Source: UNAIDS, 2008				20%

PROTECT AND SUPPORT CHILDREN AFFECTED BY HIV AND AIDS

Estimated number of children orphaned by all causes Source: UNAIDS, 2008	22,000	
Estimated number of children orphaned by AIDS	-	
Estimated number of double orphans by all causes Source: UNAIDS, 2008	1,400	
Orphan school attendance ratio	-	
% of orphans receiving external support	-	

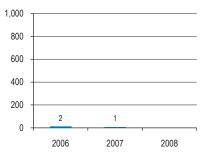
Number of HIV+ pregnant women receiving ARVs for PMTCT



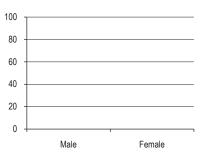
[<100]*

[17% – 75%]*

Number of children in need receiving ART




% of young people aged 15-24 with multiple partners and who used a condom at last sex



HIV prevalence among female sex workers (%)



Orphan school attendance ratio



M/F = male/female; FSW = female sex workers; IDU = injecting drug users. Dash (-) means data not available.
* Represents the uncertainty range around the estimates.

Children and AIDS fact sheet: Gabon

Estimated adult HIV prevalence rate	5.9%
Source: UNAIDS, 2008	

PREVENT MOTHER-TO-CHILD TRANSMISSION OF HIV

	-
	40,000
[<1,0	1,800 00 - 2,900]*
634 [2	35% 22% – 70%]*
	634

PROVIDE PAEDIATRIC HIV TREATMENT

Estimated number of children living with HIV Source: UNAIDS, 2008		2,300	
Number and % of infants born to HIV+ women receiving cotrimoxazole prophylaxis within 2 months of birth Source: MOH, 2008	219	12%	
Number and % of infants born to HIV+ women receiving a virological test for HIV diagnosis within 2 months of birth	-	-	
Estimated number of children in need of ART Source: UNAIDS/WHO, 2009		<1,000 [<500 – 1,300]*	
Number and % of children in need receiving ART Source: MOH, 2008	217	26% [16% – 58%]*	

PREVENT INFECTION AMONG ADOLESCENTS AND YOUNG PEOPLE

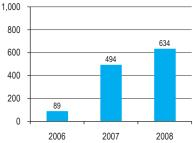
Estimated HIV prevalence among young people aged 15–24 Source: UNAIDS, 2008	M:	1.3%	F:	3.9%
HIV prevalence among most-at-risk populations Source: UNAIDS, 2008	FSW:	20.0%	IDU:	-
Knowledge of HIV prevention among young people aged 15–24	M:	-	F:	-
Sex before age 15 among young people aged 15–19	M:	-	F:	-
% of young people aged 15–24 who had sex with more than one partner in the last 12 months	M:	-	F:	-
Condom use at last sex among young people aged 15–24 with multiple partners	M:	-	F:	-
% of sex workers who used a condom with their most recent client Source: UNAIDS, 2008	M:	53%	F:	67%
% of IDUs who used sterile equipment at last injection				-
% of men who used a condom the last time they had sex with a male partner				_

PROTECT AND SUPPORT CHILDREN AFFECTED BY HIV AND AIDS

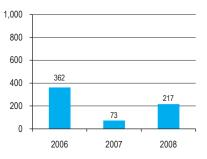
Estimated number of children orphaned by all causes Source: UNAIDS, 2008	67,000	
Estimated number of children orphaned by AIDS Source: UNAIDS, 2008	18,000	
Estimated number of double orphans by all causes Source: UNAIDS, 2008	8,400	
Orphan school attendance ratio	-	
% of orphans receiving external support	-	

M/F = male/female; FSW = female sex workers; IDU = injecting drug users. Dash (-) means data not available.
* Represents the uncertainty range around the estimates.

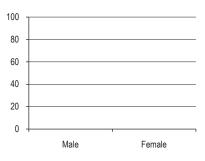
Rev. December 2009



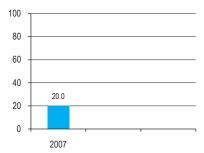
Number of children in need receiving ART




% of young people aged 15-24 with multiple partners and who used a condom at last sex



HIV prevalence among female sex workers (%)





Children and AIDS fact sheet: Gambia

Estimated adult HIV prevalence rate		0.9%	
Source: UNAIDS, 2008			
PREVENT MOTHER-TO-CHILD TRANSMISSIO			
Antenatal care coverage Source: MICS, 2005–2006		98%	
Estimated number of births per year Source: UN Population Division, 2008		61,000	
Estimated number of HIV+ pregnant women Source: UNAIDS/WHO, 2009		1,000 [<1,000 – 1,800]*	
Number and % of HIV+ pregnant women receiving ARVs for PMTCT Source: MOH, 2008	321		
PROVIDE PAEDIATRIC HIV TREATMENT			
Estimated number of children living with HIV		-	
Number and % of infants born to HIV+ women receiving cotrimoxazole			
prophylaxis within 2 months of birth Source: MOH, 2008	393	38%	
Number and % of infants born to HIV+ women receiving a virological			
test for HIV diagnosis within 2 months of birth	-	-	
Estimated number of children in need of ART Source: UNAIDS/WHO, 2009			
Number and % of children in need receiving ART	309	-	
Source: MOH, 2008		[44% ->95%]*	


PREVENT INFECTION AMONG ADOLESCENTS AND YOUNG PEOPLE

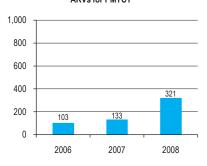
	• /				
Estimated HIV prevalence among young people aged 15–24 Source: UNAIDS, 2008	M:	0.2%	F:	0.6%	
HIV prevalence among most-at-risk populations	FSW:	-	IDU:	-	
Knowledge of HIV prevention among young people aged 15–24 Source: MICS, 2005-2006	M:	-	F:	39.3%	
Sex before age 15 among young people aged 15–19 Source: MICS, 2005–2006	M:	-	F:	3.9%	
% of young people aged 15–24 who had sex with more than one partner in the last 12 months Source: MICS, 2005–2006	M:	-	F:	0.7%	
Condom use at last sex among young people aged 15–24 with multiple partners Source: MICS, 2005–2006	M:	-	F:	63.9%	
% of sex workers who used a condom with their most recent client	M:	-	F:	-	
% of IDUs who used sterile equipment at last injection				-	
% of men who used a condom the last time they had sex with a male partner				-	

PROTECT AND SUPPORT CHILDREN AFFECTED BY HIV AND AIDS

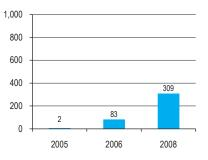
Estimated number of children orphaned by all causes Source: UNAIDS, 2008	48,000
Estimated number of children orphaned by AIDS Source: UNAIDS, 2008	2,700
Estimated number of double orphans by all causes Source: UNAIDS, 2008	2,800
Orphan school attendance ratio Source: MICS, 2005–2006	0.87
% of orphans receiving external support	-

M/F = male/female; FSW = female sex workers; IDU = injecting drug users. Dash (-) means data not available.
* Represents the uncertainty range around the estimates.

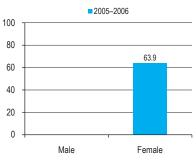




Number of children in need receiving ART

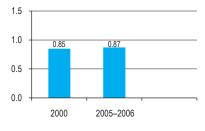


% of young people aged 15–24 with multiple partners and who used a condom at last sex



HIV prevalence among female sex workers (%)





Children and AIDS fact sheet: Georgia

Estimated adult HIV prevalence rate		0.1%
Source: UNAIDS, 2008		
PREVENT MOTHER-TO-CHILD TRANSMISSION OF HIN Antenatal care coverage Source: RHS, 2005	V	94%
Estimated number of births per year Source: UN Population Division, 2008		52,000
Estimated number of HIV+ pregnant women Source: UNAIDS/WHO, 2009		<100 [<100]*
Number and % of HIV+ pregnant women receiving ARVs for PMTCT Source: MOH, 2008	25	[78% - >95%]*
PROVIDE PAEDIATRIC HIV TREATMENT		
Estimated number of children living with HIV		-
Number and % of infants born to HIV+ women receiving cotrimoxazole prophylaxis within 2 months of birth Source: MOH, 2008	19	>95%
Number and % of infants born to HIV+ women receiving a virological test for HIV diagnosis within 2 months of birth Source: MOH, 2008	19	>95%
Estimated number of children in need of ART Source: UNAIDS/WHO, 2009		* [<100]*
Number and % of children in need receiving ART Source: MOH, 2008	24	_ [>95%]*
PREVENT INFECTION AMONG ADOL ESCENTS AND Y		

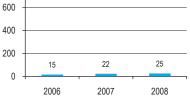
PREVENT INFECTION AMONG ADOLESCENTS AND YOUNG PEOPLE

Estimated HIV prevalence among young people aged 15–24 Source: UNAIDS, 2008	M:	0.1%	F:	0.1%	
HIV prevalence among most-at-risk populations Source: UNAIDS, 2008	FSW:	0.6%	IDU:	0.0%	
Knowledge of HIV prevention among young people aged 15–24 Source: MICS, 2005	M:	-	F:	15.0%	
Sex before age 15 among young people aged 15–19	M:	-	F:	-	
% of young people aged 15–24 who had sex with more than one partner in the last 12 months	M:	-	F:	-	
Condom use at last sex among young people aged 15–24 with multiple partners	M:	-	F:	-	
% of sex workers who used a condom with their most recent client Source: UNAIDS, 2008	M:	-	F:	94%	
% of IDUs who used sterile equipment at last injection Source: UNAIDS, 2008				93%	
% of men who used a condom the last time they had sex with a male partner Source: UNAIDS, 2008				54%	

PROTECT AND SUPPORT CHILDREN AFFECTED BY HIV AND AIDS

Estimated number of children orphaned by all causes Source: UNAIDS, 2008	72,000
Estimated number of children orphaned by AIDS	-
Estimated number of double orphans by all causes Source: UNAIDS, 2008	2,700
Orphan school attendance ratio	-
% of orphans receiving external support	-

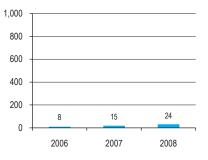
M/F = male/female; FSW = female sex workers; IDU = injecting drug users. Dash (-) means data not available.
* Represents the uncertainty range around the estimates.



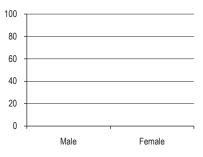
Number of HIV+ pregnant women receiving ARVs for PMTCT

1,000

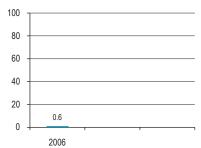
Number of children in need receiving ART




% of young people aged 15–24 with multiple partners and who used a condom at last sex



HIV prevalence among female sex workers (%)



Orphan school attendance ratio



Children and AIDS fact sheet: Ghana

Estimated adult HIV prevalence rate	1.9%
Source: UNAIDS, 2008	

PREVENT MOTHER-TO-CHILD TRANSMISSION O	F HIV		
Antenatal care coverage Source: GMHS, 2007		96%	
Estimated number of births per year Source: UN Population Division, 2008		757,000	
Estimated number of HIV+ pregnant women Source: UNAIDS/WHO, 2009		13,000 [6,400 – 19,000]*	
Number and % of HIV+ pregnant women receiving ARVs for PMTCT Source: MOH, 2008	4,991	39% [26% – 78%]*	

PROVIDE PAEDIATRIC HIV TREATMENT

Estimated number of children living with HIV Source: UNAIDS, 2008		17,000
Number and % of infants born to HIV+ women receiving cotrimoxazole prophylaxis within 2 months of birth	-	-
Number and % of infants born to HIV+ women receiving a virological test for HIV diagnosis within 2 months of birth	-	-
Estimated number of children in need of ART Source: UNAIDS/WHO, 2009		5,900 [2,600 – 9,200]*
Number and % of children in need receiving ART Source: MOH, 2008	829	14% [9% – 31%]*

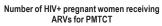
PREVENT INFECTION AMONG ADOLESCENTS AND YOUNG PEOPLE

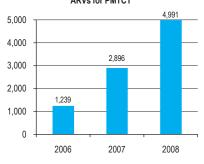
THE VENT IN LOTION AMONG ADDEEDDENT					
Estimated HIV prevalence among young people aged 15–24 Source: UNAIDS, 2008	M:	0.4%	F:	1.3%	
HIV prevalence among most-at-risk populations Source: UNAIDS, 2008	FSW:	38.0%	IDU:	-	
Knowledge of HIV prevention among young people aged 15–24 Source: MICS, 2006	M:	33.0%	F:	25.1%	
Sex before age 15 among young people aged 15–19 Source: MICS, 2006	M:	4.8%	F:	6.5%	
% of young people aged 15–24 who had sex with more than one partner in the last 12 months Source: MICS, 2006	M:	5.6%	F:	1.7%	
Condom use at last sex among young people aged 15–24 with multiple partners Source: MICS, 2006	M:	61.3%	F:	43.1%	
% of sex workers who used a condom with their most recent client	M:	-	F:	-	
% of IDUs who used sterile equipment at last injection				-	
% of men who used a condom the last time they had sex with a male partner Source: UNAIDS, 2008				48%	

PROTECT AND SUPPORT CHILDREN AFFECTED BY HIV AND AIDS

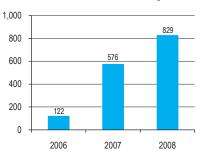
Estimated number of children orphaned by all causes Source: UNAIDS, 2008	1,100,000
Estimated number of children orphaned by AIDS Source: UNAIDS, 2008	160,000
Estimated number of double orphans by all causes Source: UNAIDS, 2008	130,000
Orphan school attendance ratio Source: MICS, 2006	1.04
% of orphans receiving external support	-

M/F = male/female; FSW = female sex workers; IDU = injecting drug users. Dash (–) means data not available. * Represents the uncertainty range around the estimates.

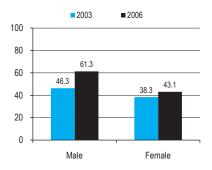


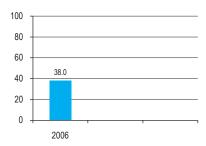


Number of children in need receiving ART

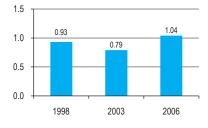


% of young people aged 15–24 with multiple partners and who used a condom at last sex





Orphan school attendance ratio



Children and AIDS fact sheet: Grenada

Estimated adult HIV prevalence rate

PREVENT MOTHER-TO-CHILD TRANSMISSION OF HIV

Antenatal care coverage		100%
Source: Health Situation in the Americas, PAHO/WHO, 2008		
Estimated number of births per year		2,000
Source: UN Population Division, 2008		
Estimated number of HIV+ pregnant women		-
Number and 0/ of LUV/, program upper provider ADV/ofer DMTCT	7	
Number and % of HIV+ pregnant women receiving ARVs for PMTCT Source: MOH. 2007	Ι	-
ourse more zero		

PROVIDE PAEDIATRIC HIV TREATMENT

Estimated number of shildren living with LUV

Estimated number of children living with HIV		-
Number and % of infants born to HIV+ women receiving cotrimoxazole prophylaxis within 2 months of birth	_	-
Number and % of infants born to HIV+ women receiving a virological test for HIV diagnosis within 2 months of birth	-	-
Estimated number of children in need of ART		-
Number and % of children in need receiving ART Source: MOH, 2007	2	-

PREVENT INFECTION AMONG ADOLESCENTS AND YOUNG PEOPLE

Estimated HIV prevalence among young people aged 15–24	M:	-	F:	-	
HIV prevalence among most-at-risk populations	FSW:	-	IDU:	-	
Knowledge of HIV prevention among young people aged 15–24	M:	-	F:	-	
Sex before age 15 among young people aged 15–19	M:	-	F:	-	
% of young people aged 15–24 who had sex with more than one partner in the last 12 months	M:	-	F:	-	
Condom use at last sex among young people aged 15–24 with multiple partners	M:	-	F:	-	
% of sex workers who used a condom with their most recent client	M:	-	F:	-	
% of IDUs who used sterile equipment at last injection				-	
% of men who used a condom the last time they had sex with a male partner				-	

PROTECT AND SUPPORT CHILDREN AFFECTED BY HIV AND AIDS

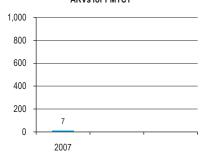
Estimated number of children orphaned by all causes	-
Estimated number of children orphaned by AIDS	-
Estimated number of double orphans by all causes	-
Orphan school attendance ratio	-
% of orphans receiving external support	-

M/F = male/female; FSW = female sex workers; IDU = injecting drug users. Dash (-) means data not available. * Represents the uncertainty range around the estimates.

Rev. December 2009

Number of HIV+ pregnant women receiving ARVs for PMTCT

_



Number of children in need receiving ART


1,000	1	 	
800			
600		 	
400			
200			
	2		
0		 	
	2007		

% of young people aged 15-24 with multiple partners and who used a condom at last sex

100	1	
80		
60		
40		
20		
0		· · · · · · · · · · · · · · · · · · ·
	Male	Female

HIV prevalence among female sex workers (%)

100 -	
80 -	
60 -	
40 -	
20 -	
0 -	· · · · · ·



Children and AIDS fact sheet: Guatemala

Estimated adult HIV prevalence rate	0.8%
Source: UNAIDS, 2008	

PREVENT MOTHER-TO-CHILD TRANSMISSION OF HIV Antenatal care coverage Estimated number of births per year 453,000

Source: UN Population Division, 2008		
Estimated number of HIV+ pregnant women Source: UNAIDS/WHO, 2009		2,300 [1,100 – 3,600]*
Number and % of HIV+ pregnant women receiving ARVs for PMTCT Source: MOH, 2008	321	 [9% – 29%]*

PROVIDE PAEDIATRIC HIV TREATMENT

	-	
222	10%	
-	-	
[<		
399	 [23% – 54%]*	
	 _	


PREVENT INFECTION AMONG ADOLESCENTS AND YOUNG PEOPLE

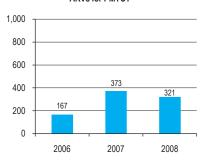
Estimated HIV prevalence among young people aged 15–24 Source: UNAIDS, 2008	M:	-	F:	1.5%	
HIV prevalence among most-at-risk populations	FSW:	-	IDU:	-	
Knowledge of HIV prevention among young people aged 15–24	M:	-	F:	-	
Sex before age 15 among young people aged 15–19	M:	-	F:	-	
% of young people aged 15–24 who had sex with more than one partner in the last 12 months	M:	-	F:	-	
Condom use at last sex among young people aged 15–24 with multiple partners	M:	-	F:	-	
% of sex workers who used a condom with their most recent client Source: UNAIDS, 2008	M:	91%	F:	97%	
% of IDUs who used sterile equipment at last injection				-	
% of men who used a condom the last time they had sex with a male partner Source: UNAIDS, 2008				78%	

PROTECT AND SUPPORT CHILDREN AFFECTED BY HIV AND AIDS

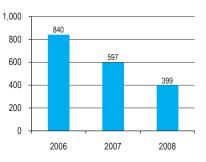
Estimated number of children orphaned by all causes Source: UNAIDS, 2008	360,000
Estimated number of children orphaned by AIDS	-
Estimated number of double orphans by all causes Source: UNAIDS, 2008	16,000
Orphan school attendance ratio	-
% of orphans receiving external support	-

M/F = male/female; FSW = female sex workers; IDU = injecting drug users. Dash (-) means data not available.
* Represents the uncertainty range around the estimates.

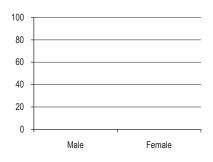




Number of children in need receiving ART




% of young people aged 15-24 with multiple partners and who used a condom at last sex



HIV prevalence among female sex workers (%)





Children and AIDS fact sheet: Guinea

Estimated adult HIV prevalence rate	1.6%
Source: UNAIDS, 2008	

- F	PREVENT MOTHER-TO-CHILD TRANSMISSION OF I	-UI		
A	ntenatal care coverage Source: ENENSE, 2007		88%	
E	stimated number of births per year Source: UN Population Division, 2008		392,000	
E	stimated number of HIV+ pregnant women Source: UNAIDS/WHO, 2009		5,400 [2,700 - 8,200]*	
Ν	lumber and % of HIV+ pregnant women receiving ARVs for PMTCT Source: MOH, 2008	1,205	22% [15% - 45%]*	

PROVIDE PAEDIATRIC HIV TREATMENT

Estimated number of children living with HIV Source: UNAIDS, 2008		6,300
Number and % of infants born to HIV+ women receiving cotrimoxazole prophylaxis within 2 months of birth Source: MOH, 2008	869	16%
Number and % of infants born to HIV+ women receiving a virological test for HIV diagnosis within 2 months of birth Source: MOH, 2007	4	<1%
Estimated number of children in need of ART Source: UNAIDS/WHO, 2009		2,400 [1,100 – 3,600]*
Number and % of children in need receiving ART Source: MOH, 2008	511	22% [14% – 47%]*

PREVENT INFECTION AMONG ADOLESCENTS AND YOUNG PEOPLE

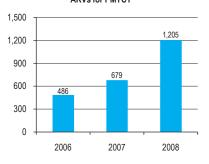
Estimated HIV prevalence among young people aged 15–24 Source: UNAIDS, 2008	M:	0.4%	F:	1.2%	
HIV prevalence among most-at-risk populations Source: UNAIDS, 2008	FSW:	34.5%	IDU:	-	
Knowledge of HIV prevention among young people aged 15–24 Source: DHS, 2005	M:	22.8%	F:	16.9%	
Sex before age 15 among young people aged 15–19 Source: DHS, 2005	M:	17.9%	F:	19.7%	
% of young people aged 15–24 who had sex with more than one partner in the last 12 months Source: DHS, 2005	M:	19.2%	F:	2.4%	
Condom use at last sex among young people aged 15–24 with multiple partners Source: DHS, 2005	M:	39.3%	F:	27.7%	
% of sex workers who used a condom with their most recent client Source: UNAIDS, 2008	M:	-	F:	100%	
% of IDUs who used sterile equipment at last injection				-	
% of men who used a condom the last time they had sex with a male partner				_	

PROTECT AND SUPPORT CHILDREN AFFECTED BY HIV AND AIDS

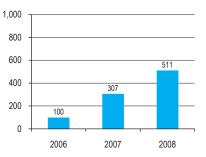
Estimated number of children orphaned by all causes Source: UNAIDS, 2008	380,000
Estimated number of children orphaned by AIDS Source: UNAIDS, 2008	25,000
Estimated number of double orphans by all causes Source: UNAIDS, 2008	32,000
Orphan school attendance ratio Source: DHS, 2005	0.73
% of orphans receiving external support	-

M/F = male/female; FSW = female sex workers; IDU = injecting drug users. Dash (-) means data not available.
* Represents the uncertainty range around the estimates.

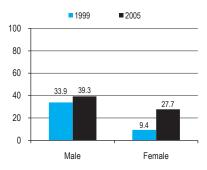
Number of HIV+ pregnant women receiving ARVs for PMTCT

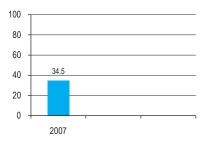


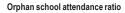
Number of children in need receiving ART

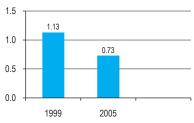


% of young people aged 15–24 with multiple partners and who used a condom at last sex









Children and AIDS fact sheet: Guinea-Bissau

Estimated adult HIV prevalence rate	1.8%
Source: UNAIDS, 2008	

PREVENT MOTHER-TO-CHILD TRANSMISSION OF H Antenatal care coverage Source: MICS, 2006	IIV	78%	
Estimated number of births per year Source: UN Population Division, 2008		65,000	
Estimated number of HIV+ pregnant women Source: UNAIDS/WHO, 2009		1,600 [<1,000 – 2,500]*	
Number and % of HIV+ pregnant women receiving ARVs for PMTCT Source: MOH, 2008	305	20% [12% - 39%]*	
PROVIDE PAEDIATRIC HIV TREATMENT Estimated number of children living with HIV Source: UNAIDS, 2008 Number and % of infants born to HIV+ women receiving cotrimoxazole		1,500	
prophylaxis within 2 months of birth	-	-	
Number and % of infants born to HIV+ women receiving a virological test for HIV diagnosis within 2 months of birth Source: MOH, 2008	0	0%	
Estimated number of children in need of ART Source: UNAIDS/WHO, 2009		<1,000 [<500 – 1,200]*	
Number and % of children in need receiving ART Source: MOH, 2008	97	13% [8% - 26%]*	

PREVENT INFECTION AMONG ADOLESCENTS AND YOUNG PEOPLE

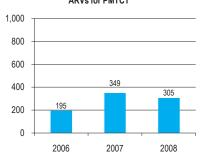
	07.00				
Estimated HIV prevalence among young people aged 15–24 Source: UNAIDS, 2008	M:	0.4%	F:	1.2%	
HIV prevalence among most-at-risk populations	FSW:	-	IDU:	-	
Knowledge of HIV prevention among young people aged 15–24 Source: MICS, 2006	M:	-	F:	17.7%	
Sex before age 15 among young people aged 15–19 Source: MICS, 2006	M:	-	F:	21.8%	
% of young people aged 15–24 who had sex with more than one partner in the last 12 months Source: MICS, 2006	M:	-	F:	6.0%	
Condom use at last sex among young people aged 15–24 with multiple partners Source: MICS, 2006	M:	-	F:	57.5%	
% of sex workers who used a condom with their most recent client Source: UNAIDS, 2008	M:	-	F:	60%	
% of IDUs who used sterile equipment at last injection				-	
% of men who used a condom the last time they had sex with a male partner				_	

PROTECT AND SUPPORT CHILDREN AFFECTED BY HIV AND AIDS

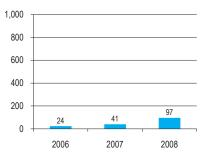
Estimated number of children orphaned by all causes Source: UNAIDS, 2008	110,000
Estimated number of children orphaned by AIDS Source: UNAIDS, 2008	5,900
Estimated number of double orphans by all causes Source: UNAIDS, 2008	16,000
Orphan school attendance ratio Source: MICS, 2006	0.97
% of orphans receiving external support Source: MICS, 2006	7.5%

M/F = male/female; FSW = female sex workers; IDU = injecting drug users. Dash (-) means data not available.
* Represents the uncertainty range around the estimates.

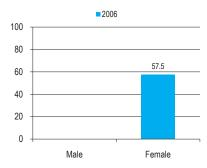
Number of HIV+ pregnant women receiving ARVs for PMTCT



Number of children in need receiving ART

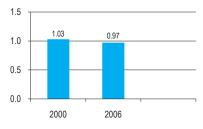


% of young people aged 15–24 with multiple partners and who used a condom at last sex



HIV prevalence among female sex workers (%)





Children and AIDS fact sheet: Guyana

Estimated adult HIV prevalence rate		2.5%	
Source: UNAIDS, 2008			
PREVENT MOTHER-TO-CHILD TRANSMISSION OF HI	v		
Antenatal care coverage Source: MICS, 2006		81%	
Estimated number of births per year Source: UN Population Division, 2008		14,000	
Estimated number of HIV+ pregnant women Source: UNAIDS/WHO, 2009		<200 [<100 – <500]*	
Number and % of HIV+ pregnant women receiving ARVs for PMTCT Source: MOH, 2008	211	_ [85% - >95%]*	
PROVIDE PAEDIATRIC HIV TREATMENT			
Estimated number of children living with HIV		-	
Number and % of infants born to HIV+ women receiving cotrimoxazole prophylaxis within 2 months of birth Source: MOH, 2006	90	60%	
Number and % of infants born to HIV+ women receiving a virological test for HIV diagnosis within 2 months of birth	-	-	
Estimated number of children in need of ART Source: UNAIDS/WHO, 2009		_ [<100 – <200]*	
Number and % of children in need receiving ART Source: MOH, 2008	165	— [>95%]*	

PREVENT INFECTION AMONG ADOLESCENTS AND YOUNG PEOPLE

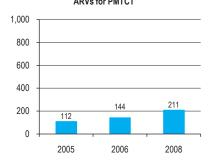
FREVENT IN ECTION AMONG ADDEESCENT				LOFL	-
Estimated HIV prevalence among young people aged 15–24 Source: UNAIDS, 2008	M:	0.5%	F:	1.7%	
HIV prevalence among most-at-risk populations Source: UNAIDS, 2008	FSW:	26.6%	IDU:	-	
Knowledge of HIV prevention among young people aged 15–24 Source: MICS, 2006	M:	-	F:	50.3%	
Sex before age 15 among young people aged 15–19 Source: AIS, 2005	M:	11.1%	F:	7.5%	
% of young people aged 15–24 who had sex with more than one partner in the last 12 months Source: AIS, 2005	M:	9.1%	F:	2.1%	
Condom use at last sex among young people aged 15–24 with multiple partners Source: AIS, 2005	M:	62.1%	F:	-	
% of sex workers who used a condom with their most recent client Source: UNAIDS, 2008	M:	-	F:	89%	
% of IDUs who used sterile equipment at last injection				-	
% of men who used a condom the last time they had sex with a male partner Source: UNAIDS, 2008				81%	

PROTECT AND SUPPORT CHILDREN AFFECTED BY HIV AND AIDS

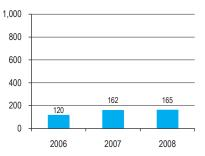
Estimated number of children orphaned by all causes Source: UNAIDS, 2008	23,000
Estimated number of children orphaned by AIDS	-
Estimated number of double orphans by all causes Source: UNAIDS, 2008	2,200
Orphan school attendance ratio	-
% of orphans receiving external support Source: MICS, 2006	12.6%

M/F = male/female; FSW = female sex workers; IDU = injecting drug users. Dash (-) means data not available.
* Represents the uncertainty range around the estimates.

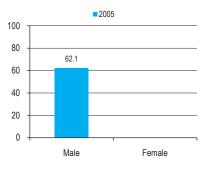
Number of HIV+ pregnant women receiving ARVs for PMTCT



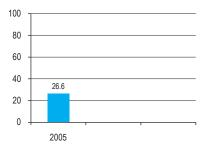
Number of children in need receiving ART




% of young people aged 15–24 with multiple partners and who used a condom at last sex



HIV prevalence among female sex workers (%)



Orphan school attendance ratio



Children and AIDS fact sheet: Haiti

Estimated adult HIV prevalence rate	2.2%
Source: UNAIDS, 2008	

PREVENT MUTHER-TU-CHILD TRANSMISSION OF HI	V		
Antenatal care coverage Source: DHS, 2005–2006		85%	
Estimated number of births per year Source: UN Population Division, 2008		273,000	
Estimated number of HIV+ pregnant women Source: UNAIDS/WHO, 2009		5,500 [2,700 - 8,500]*	
Number and % of HIV+ pregnant women receiving ARVs for PMTCT Source: MOH, 2008	2,500	46% [29% - 92%]*	

PROVIDE PAEDIATRIC HIV TREATMENT

Estimated number of children living with HIV Source: UNAIDS, 2008		6,800	
Number and % of infants born to HIV+ women receiving cotrimoxazole prophylaxis within 2 months of birth Source: MOH, 2008	448	8%	
Number and % of infants born to HIV+ women receiving a virological test for HIV diagnosis within 2 months of birth	_	-	
Estimated number of children in need of ART Source: UNAIDS/WHO, 2009		3,600 [2,500 – 4,700]*	
Number and % of children in need receiving ART Source: MOH, 2008	1,288	36% [27% - 52%]*	

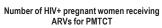
PREVENT INFECTION AMONG ADOLESCENTS AND YOUNG PEOPLE

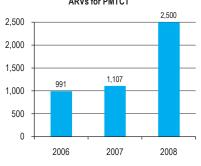
TREVENT IN LOTION AMONG ADDEESCENT			SING F	LOFL	-
Estimated HIV prevalence among young people aged 15–24 Source: UNAIDS, 2008	M:	0.6%	F:	1.4%	
HIV prevalence among most-at-risk populations Source: UNAIDS, 2008	FSW:	5.0%	IDU:	-	
Knowledge of HIV prevention among young people aged 15–24 Source: DHS, 2005–2006	M:	40.4%	F:	33.9%	
Sex before age 15 among young people aged 15–19 Source: DHS, 2005–2006	M:	41.9%	F:	15.3%	
% of young people aged 15–24 who had sex with more than one partner in the last 12 months Source: DHS, 2005–2006	M:	19.8%	F:	1.5%	
Condom use at last sex among young people aged 15–24 with multiple partners Source: DHS, 2005–2006	M:	50.5%	F:	22.6%	
% of sex workers who used a condom with their most recent client Source: UNAIDS, 2008	M:	-	F:	90%	
% of IDUs who used sterile equipment at last injection				-	
% of men who used a condom the last time they had sex with a male partner Source: UNAIDS, 2008				73%	

PROTECT AND SUPPORT CHILDREN AFFECTED BY HIV AND AIDS

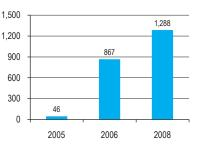
Estimated number of children orphaned by all causes Source: UNAIDS, 2008	380,000
Estimated number of children orphaned by AIDS	-
Estimated number of double orphans by all causes Source: UNAIDS, 2008	50,000
Orphan school attendance ratio Source: DHS, 2005–2006	0.86
% of orphans receiving external support Source: DHS, 2005–2006	5.2%

M/F = male/female; FSW = female sex workers; IDU = injecting drug users. Dash (-) means data not available.
* Represents the uncertainty range around the estimates.

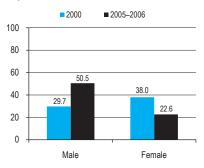


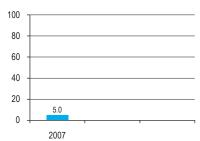


Number of children in need receiving ART

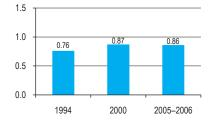


% of young people aged 15-24 with multiple partners and who used a condom at last sex





Orphan school attendance ratio



Children and AIDS fact sheet: Honduras

Estimated adult HIV prevalence rate		0.7%	
Source: UNAIDS, 2008			
PREVENT MOTHER-TO-CHILD TRANSMISSION OF HIV			
Antenatal care coverage Source: DHS, 2005–2006		92%	
Estimated number of births per year Source: UN Population Division, 2008		202,000	
Estimated number of HIV+ pregnant women Source: UNAIDS/WHO, 2009		<1,000 [<500 – 1,100]*	
Number and % of HIV+ pregnant women receiving ARVs for PMTCT Source: MOH, 2008	300		
PROVIDE PAEDIATRIC HIV TREATMENT			
Estimated number of children living with HIV Source: UNAIDS, 2008		1,600	
Number and % of infants born to HIV+ women receiving cotrimoxazole prophylaxis within 2 months of birth	_	-	
Number and % of infants born to HIV+ women receiving a virological test for HIV diagnosis within 2 months of birth Source: MOH, 2008	229	34%	
Estimated number of children in need of ART Source: UNAIDS/WHO, 2009	[
Number and % of children in need receiving ART Source: MOH, 2008	660	 [63% – >95%]*	

PREVENT INFECTION AMONG ADOLESCENTS AND YOUNG PEOPLE

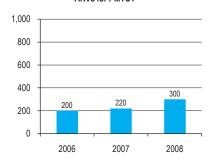
TREVENT IN LOTION AMONG ADOLLOCEN				LOFL	
Estimated HIV prevalence among young people aged 15–24 Source: UNAIDS, 2008	M:	0.7%	F:	0.4%	
HIV prevalence among most-at-risk populations Source: UNAIDS, 2008	FSW:	3.0%	IDU:	-	
Knowledge of HIV prevention among young people aged 15–24 Source: DHS, 2005–2006	M:	-	F:	29.9%	
Sex before age 15 among young people aged 15–19 Source: DHS, 2005–2006	M:	-	F:	9.8%	
% of young people aged 15–24 who had sex with more than one partner in the last 12 months Source: DHS, 2005–2006	M:	-	F:	1.0%	
Condom use at last sex among young people aged 15–24 with multiple partners Source: DHS, 2005-2006	M:	-	F:	27.2%	
% of sex workers who used a condom with their most recent client Source: UNAIDS, 2008	M:	71%	F:	66%	
% of IDUs who used sterile equipment at last injection				-	
% of men who used a condom the last time they had sex with a male partner Source: UNAIDS, 2008				47%	

PROTECT AND SUPPORT CHILDREN AFFECTED BY HIV AND AIDS

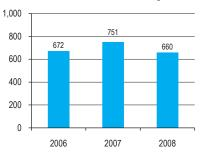
Estimated number of children orphaned by all causes Source: UNAIDS, 2008	170,000
Estimated number of children orphaned by AIDS	-
Estimated number of double orphans by all causes Source: UNAIDS, 2008	6,700
Orphan school attendance ratio Source: DHS, 2005–2006	1.08
% of orphans receiving external support	-

M/F = male/female; FSW = female sex workers; IDU = injecting drug users. Dash (-) means data not available.
* Represents the uncertainty range around the estimates.

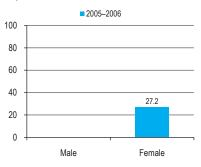
Number of HIV+ pregnant women receiving ARVs for PMTCT



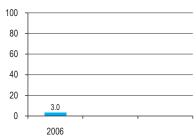
Number of children in need receiving ART



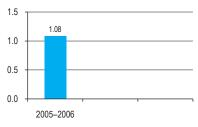
% of young people aged 15–24 with multiple partners and who used a condom at last sex



HIV prevalence among female sex workers (%)







Children and AIDS fact sheet: India

Estimated adult HIV prevalence rate	0.3%	
Source: UNAIDS, 2008		
PREVENT MOTHER-TO-CHILD TRANS	MISSION OF HIV	
Antenatal care coverage	74%	
Source: NFHS-3, 2005–2006		
Estimated number of births per year	26,913,000	

Source: UN P	pulation Division, 2008			
Estimated num	per of HIV+ pregnant women		49,000	
Source: UNAI	S/WHO, 2009		[25,000 - 80,000]*	
Number and %	of HIV+ pregnant women receiving ARVs for PMTCT	10,673	-	
Source: MOH	2008		[13% - 42%]*	

PROVIDE PAEDIATRIC HIV TREATMENT

Estimated number of children living with HIV	
Number and % of infants born to HIV+ women receiving cotrimoxazole prophylaxis within 2 months of birth Source: MOH, 2006	1,200
Number and % of infants born to HIV+ women receiving a virological test for HIV diagnosis within 2 months of birth	_

Estimated number	of children in need of ART		_	
Source: UNAIDS/V			[16,000 - 46,000]*	
Number and % of	children in need receiving ART	13,211	-	
Source: MOH, 200			[29% - 82%]*	

PREVENT INFECTION AMONG ADOLESCENTS AND YOUNG PEOPLE

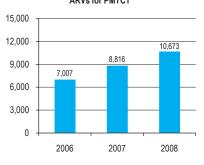
					_
Estimated HIV prevalence among young people aged 15–24 Source: UNAIDS, 2008	M:	0.3%	F:	0.3%	
HIV prevalence among most-at-risk populations Source: UNAIDS, 2008	FSW:	-	IDU:	6.9%	
Knowledge of HIV prevention among young people aged 15–24 Source: NFHS-3, 2005-2006	M:	36.1%	F:	19.9%	
Sex before age 15 among young people aged 15–19 Source: NFHS-3, 2005–2006	M:	2.7%	F:	8.0%	
% of young people aged 15–24 who had sex with more than one partner in the last 12 months Source: NFHS-3, 2005–2006	M:	1.6%	F:	0.1%	
Condom use at last sex among young people aged 15–24 with multiple partners Source: NFHS-3, 2005–2006	M:	32.4%	F:	17.1%	
% of sex workers who used a condom with their most recent client Source: UNAIDS, 2008	M:	-	F:	88%	
% of IDUs who used sterile equipment at last injection				-	
% of men who used a condom the last time they had sex with a male partner				_	

PROTECT AND SUPPORT CHILDREN AFFECTED BY HIV AND AIDS

Estimated number of children orphaned by all causes Source: UNAIDS, 2008	25,000,000
Estimated number of children orphaned by AIDS	-
Estimated number of double orphans by all causes Source: UNAIDS, 2008	1,200,000
Orphan school attendance ratio Source: NFHS-3, 2005–2006	0.72
% of orphans receiving external support	-

M/F = male/female; FSW = female sex workers; IDU = injecting drug users. Dash (-) means data not available.
* Represents the uncertainty range around the estimates.

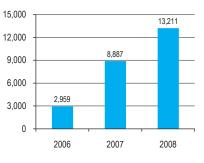
Number of HIV+ pregnant women receiving ARVs for PMTCT



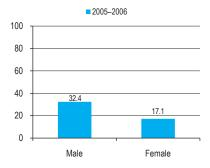
Number of children in need receiving ART

_

2%

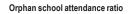


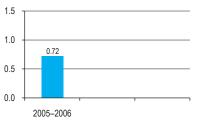
% of young people aged 15–24 with multiple partners and who used a condom at last sex



HIV prevalence among female sex workers (%)







Children and AIDS fact sheet: Indonesia

Estimated adult HIV prevalence rate		0.2%	
Source: UNAIDS, 2008		0.270	
PREVENT MOTHER-TO-CHILD TRANSMISSION OF HIV	/		
Antenatal care coverage Source: DHS, 2007		93%	
Estimated number of births per year Source: UN Population Division, 2008		4,220,000	
Estimated number of HIV+ pregnant women Source: UNAIDS/WHO, 2009		2,300 [1,100 – 3,800]*	
Number and % of HIV+ pregnant women receiving ARVs for PMTCT Source: MOH, 2008	165		
PROVIDE PAEDIATRIC HIV TREATMENT			
Estimated number of children living with HIV		-	
Number and % of infants born to HIV+ women receiving cotrimoxazole prophylaxis within 2 months of birth	25	1%	
Source: MOH, 2007	20	170	
Number and % of infants born to HIV+ women receiving a virological test for HIV diagnosis within 2 months of birth	_	_	
Estimated number of children in need of ART Source: UNAIDS/WHO, 2009		— [<500 – 1,500]*	
Number and % of children in need receiving ART Source: MOH, 2008	356	[24% – 78%]*	


PREVENT INFECTION AMONG ADOLESCENTS AND YOUNG PEOPLE

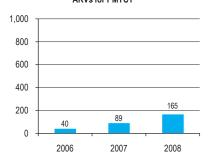
Estimated HIV prevalence among young people aged 15–24 Source: UNAIDS, 2008	M:	0.3%	F:	0.1%	
HIV prevalence among most-at-risk populations Source: UNAIDS, 2008	FSW:	9.5%	IDU:	52.4%	
Knowledge of HIV prevention among young people aged 15–24 Source: DHS, 2007	M:	14.7%	F:	9.5%	
Sex before age 15 among young people aged 15–19	M:	-	F:	-	
% of young people aged 15–24 who had sex with more than one partner in the last 12 months	M:	-	F:	-	
Condom use at last sex among young people aged 15–24 with multiple partners	M:	-	F:	-	
% of sex workers who used a condom with their most recent client Source: UNAIDS, 2008	M:	72%	F:	68%	
% of IDUs who used sterile equipment at last injection Source: UNAIDS, 2008				82%	
% of men who used a condom the last time they had sex with a male partner Source: UNAIDS, 2008				39%	

PROTECT AND SUPPORT CHILDREN AFFECTED BY HIV AND AIDS

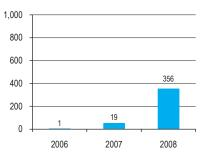
Estimated number of children orphaned by all causes Source: UNAIDS, 2008	4,400,000
Estimated number of children orphaned by AIDS	-
Estimated number of double orphans by all causes Source: UNAIDS, 2008	230,000
Orphan school attendance ratio Source: DHS, 2002–2003	0.82
% of orphans receiving external support	-

M/F = male/female; FSW = female sex workers; IDU = injecting drug users. Dash (-) means data not available.
* Represents the uncertainty range around the estimates.

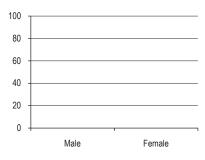




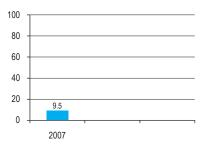
Number of children in need receiving ART



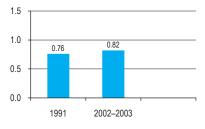
% of young people aged 15–24 with multiple partners and who used a condom at last sex



HIV prevalence among female sex workers (%)



Orphan school attendance ratio



Children and AIDS fact sheet: Iran (Islamic Republic of)

Estimated adult HIV prevalence rate

0.2%

98%	
1,388,000	
<1,000 [<500 – 1,500]*	
* [3% – 10%]*	
-	
2%	
1%	
	1,388,000 <1,000 [<500 - 1,500]" - [3% - 10%]" - 2% 1% - [<500 - <1,000]"

PREVENT INFECTION AMONG ADOLESCENTS AND YOUNG PEOPLE

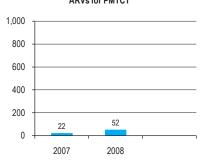
Estimated HIV prevalence among young people aged 15–24 Source: UNAIDS, 2008	M:	0.2%	F:	0.1%	
HIV prevalence among most-at-risk populations Source: UNAIDS, 2008	FSW:	-	IDU:	18.8%	
Knowledge of HIV prevention among young people aged 15–24	M:	-	F:	-	
Sex before age 15 among young people aged 15–19	M:	-	F:	-	
% of young people aged 15–24 who had sex with more than one partner in the last 12 months	M:	-	F:	-	
Condom use at last sex among young people aged 15–24 with multiple partners	M:	-	F:	-	
% of sex workers who used a condom with their most recent client Source: UNAIDS, 2008	M:	-	F:	55%	
% of IDUs who used sterile equipment at last injection Source: UNAIDS, 2008				75%	
% of men who used a condom the last time they had sex with a male partner				-	

PROTECT AND SUPPORT CHILDREN AFFECTED BY HIV AND AIDS

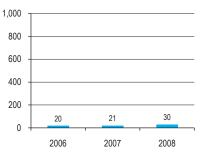
Estimated number of children orphaned by all causes Source: UNAIDS, 2008	1,300,000
Estimated number of children orphaned by AIDS	-
Estimated number of double orphans by all causes Source: UNAIDS, 2008	58,000
Orphan school attendance ratio	-
% of orphans receiving external support	-

M/F = male/female; FSW = female sex workers; IDU = injecting drug users. Dash (-) means data not available. * Represents the uncertainty range around the estimates.

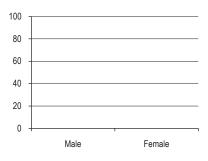
Number of HIV+ pregnant women receiving ARVs for PMTCT



Number of children in need receiving ART




% of young people aged 15–24 with multiple partners and who used a condom at last sex



HIV prevalence among female sex workers (%)



Orphan school attendance ratio



Children and AIDS fact sheet: Iraq

Estimated adult HIV prevalence rate

PREVENT MOTHER-TO-CHILD TRANSMISSION OF HIV Antenatal care coverage Source: MICS, 2006		84%
Estimated number of births per year Source: UN Population Division, 2008		944,000
Estimated number of HIV+ pregnant women		-
Number and % of HIV+ pregnant women receiving ARVs for PMTCT Source: MOH, 2008	0	-
PROVIDE PAEDIATRIC HIV TREATMENT Estimated number of children living with HIV		-
Number and % of infants born to HIV+ women receiving cotrimoxazole prophylaxis within 2 months of birth Source: MOH, 2008	0	-
Number and % of infants born to HIV+ women receiving a virological test for HIV diagnosis within 2 months of birth	-	-
Estimated number of children in need of ART		-
Number and % of children in need receiving ART Source: MOH, 2008	0	-

PREVENT INFECTION AMONG ADOLESCENTS AND YOUNG PEOPLE

Estimated HIV prevalence among young people aged 15–24	M:	-	F:	-	
HIV prevalence among most-at-risk populations	FSW:	-	IDU:	-	
Knowledge of HIV prevention among young people aged 15–24 Source: MICS, 2006	M:	-	F:	2.9%	
Sex before age 15 among young people aged 15–19	M:	-	F:	-	
% of young people aged 15–24 who had sex with more than one partner in the last 12 months	M:	-	F:	-	
Condom use at last sex among young people aged 15–24 with multiple partners	M:	-	F:	-	
% of sex workers who used a condom with their most recent client	M:	-	F:	-	
% of IDUs who used sterile equipment at last injection				-	
% of men who used a condom the last time they had sex with a male partner				-	

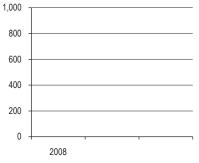
PROTECT AND SUPPORT CHILDREN AFFECTED BY HIV AND AIDS

Estimated number of children orphaned by all causes	-	
Estimated number of children orphaned by AIDS	-	
Estimated number of double orphans by all causes	-	
Orphan school attendance ratio Source: MICS, 2006	0.84	
% of orphans receiving external support	-	

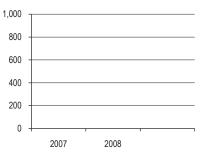
M/F = male/female; FSW = female sex workers; IDU = injecting drug users. Dash (-) means data not available.
* Represents the uncertainty range around the estimates.

Number of HIV+ pregnant women receiving ARVs for PMTCT

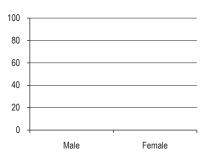
_



Number of children in need receiving ART



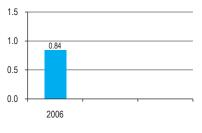
% of young people aged 15–24 with multiple partners and who used a condom at last sex



HIV prevalence among female sex workers (%)



Orphan school attendance ratio



Children and AIDS fact sheet: Jamaica

Estimated adult HIV prevalence rate Source: UNAIDS, 2008	1.6%	_
PREVENT MOTHER-TO-CHILD TRANSMISSION OF HIV		
Antenatal care coverage Source: MICS, 2005	91%	
Estimated number of births per year Source: UN Population Division, 2008	52,000	
Estimated number of HIV+ pregnant women Source: UNAIDS/WHO, 2009	<500 [<200 - <1,000]*	
Number and % of HIV+ pregnant women receiving ARVs for PMTCT 515 Source: MOH, 2008	 [70% – >95%]*	
PROVIDE PAEDIATRIC HIV TREATMENT Estimated number of children living with HIV	-	
Number and % of infants born to HIV+ women receiving cotrimoxazole prophylaxis within 2 months of birth	-	
Number and % of infants born to HIV+ women receiving a virological test for HIV diagnosis within 2 months of birth	-	
Estimated number of children in need of ART Source: UNAIDS/WHO, 2009	 [<500]*	
Number and % of children in need receiving ART 400 Source: MOH, 2008	 [94% – >95%]*	

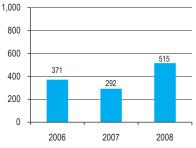
PREVENT INFECTION AMONG ADOLESCENTS AND YOUNG PEOPLE

Estimated HIV prevalence among young people aged 15–24 Source: UNAIDS, 2008	M:	1.7%	F:	0.9%	
HIV prevalence among most-at-risk populations Source: UNAIDS, 2008	FSW:	9.1%	IDU:	-	
Knowledge of HIV prevention among young people aged 15–24 Source: MICS, 2005	M:	-	F:	59.8%	
Sex before age 15 among young people aged 15–19	M:	-	F:	-	
% of young people aged 15–24 who had sex with more than one partner in the last 12 months	M:	-	F:	-	
Condom use at last sex among young people aged 15–24 with multiple partners	M:	-	F:	-	
% of sex workers who used a condom with their most recent client	M:	-	F:	-	
% of IDUs who used sterile equipment at last injection				-	
% of men who used a condom the last time they had sex with a male partner				-	

PROTECT AND SUPPORT CHILDREN AFFECTED BY HIV AND AIDS

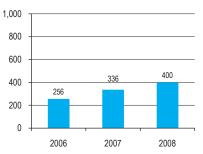
Estimated number of children orphaned by all causes Source: UNAIDS, 2008	53,000
Estimated number of children orphaned by AIDS	-
Estimated number of double orphans by all causes Source: UNAIDS, 2008	2,100
Orphan school attendance ratio	-
% of orphans receiving external support Source: MICS, 2005	15.4%

M/F = male/female; FSW = female sex workers; IDU = injecting drug users. Dash (-) means data not available.
* Represents the uncertainty range around the estimates.

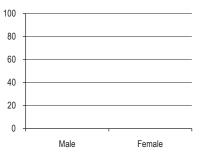


Number of HIV+ pregnant women receiving

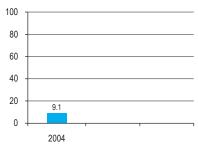
Number of children in need receiving ART




% of young people aged 15–24 with multiple partners and who used a condom at last sex



HIV prevalence among female sex workers (%)





Children and AIDS fact sheet: Jordan

Estimated adult HIV prevalence rate

PREVENT MOTHER-TO-CHILD TRANSMISSION OF HIV Antenatal care coverage Source: DHS, 2007		99%
Estimated number of births per year Source: UN Population Division, 2008		157,000
Estimated number of HIV+ pregnant women		-
Number and % of HIV+ pregnant women receiving ARVs for PMTCT Source: MOH, 2008	2	-
PROVIDE PAEDIATRIC HIV TREATMENT		
Estimated number of children living with HIV		-
Number and % of infants born to HIV+ women receiving cotrimoxazole prophylaxis within 2 months of birth Source: MOH, 2008	0	-
Number and % of infants born to HIV+ women receiving a virological test for HIV diagnosis within 2 months of birth Source: MOH, 2008	1	-
Estimated number of children in need of ART		-
Number and % of children in need receiving ART Source: MOH, 2008	2	-

PREVENT INFECTION AMONG ADOLESCENTS AND YOUNG PEOPLE

HIV prevalence among most-at-risk populationsFSW:-IDU:-Knowledge of HIV prevention among young people aged 15–24M:-F:12.9%Sex before age 15 among young people aged 15–19M:-F:-% of young people aged 15–24 who had sex with more than one partner in the last 12 monthsM:-F:-Condom use at last sex among young people aged 15–24 with multiple partnersM:-F:-% of sex workers who used a condom with their most recent clientM:-F:-% of IDUs who used sterile equipment at last injection% of men who used a condom the last time they had sex with a male partner	Estimated HIV prevalence among young people aged 15–24	M:	-	F:	-	
Source: DHS, 2007 Sex before age 15 among young people aged 15–19 M: – F: – % of young people aged 15–24 who had sex with more than one partner in the last 12 months M: – F: – Condom use at last sex among young people aged 15–24 with multiple partners M: – F: – % of sex workers who used a condom with their most recent client M: – F: – % of IDUs who used sterile equipment at last injection – – – % of men who used a condom the last time they had sex with a male – –	HIV prevalence among most-at-risk populations	FSW:	-	IDU:	-	
% of young people aged 15–24 who had sex with more than one partner in the last 12 months M: - F: - Condom use at last sex among young people aged 15–24 with multiple partners M: - F: - % of sex workers who used a condom with their most recent client M: - F: - % of IDUs who used sterile equipment at last injection - - - % of men who used a condom the last time they had sex with a male - -		M:	-	F:	12.9%	
partner in the last 12 months M: - F: - Condom use at last sex among young people aged 15–24 with multiple partners M: - F: - % of sex workers who used a condom with their most recent client M: - F: - % of IDUs who used sterile equipment at last injection - - - % of men who used a condom the last time they had sex with a male - -	Sex before age 15 among young people aged 15–19	M:	-	F:	-	
partners M: - F: - % of sex workers who used a condom with their most recent client M: - F: - % of IDUs who used sterile equipment at last injection - - - % of men who used a condom the last time they had sex with a male - -		M:	-	F:	-	
% of IDUs who used sterile equipment at last injection		M:	-	F:	-	
% of men who used a condom the last time they had sex with a male	% of sex workers who used a condom with their most recent client	M:	-	F:	-	
	% of IDUs who used sterile equipment at last injection				-	
					-	

PROTECT AND SUPPORT CHILDREN AFFECTED BY HIV AND AIDS

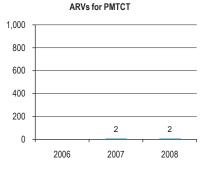
Estimated number of children orphaned by all causes	-
Estimated number of children orphaned by AIDS	-
Estimated number of double orphans by all causes	-
Orphan school attendance ratio	-
% of orphans receiving external support	-

M/F = male/female; FSW = female sex workers; IDU = injecting drug users. Dash (-) means data not available.
* Represents the uncertainty range around the estimates.

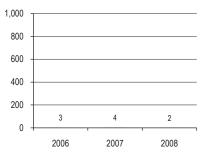
Rev. December 2009

Number of HIV+ pregnant women receiving

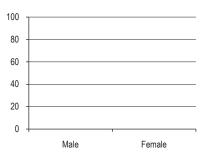
_



Number of children in need receiving ART



% of young people aged 15-24 with multiple partners and who used a condom at last sex



HIV prevalence among female sex workers (%)



Orphan school attendance ratio

UNICEF, UNAIDS and WHO, Children and AIDS: Country Fact Sheets 2009 67

1.5

1.0

0.5

0.0

Children and AIDS fact sheet: Kazakhstan

Estimated adult HIV prevalence rate		0.1%
Source: UNAIDS, 2008		
PREVENT MOTHER-TO-CHILD TRANSMISSION OF H	IV	
Antenatal care coverage Source: MICS, 2006		100%
Estimated number of births per year Source: UN Population Division, 2008		304,000
Estimated number of HIV+ pregnant women Source: UNAIDS/WHO, 2009		<200 [<100 - <200]*
Number and % of HIV+ pregnant women receiving ARVs for PMTCT Source: MOH, 2008	174	_ [>95%]*
PROVIDE PAEDIATRIC HIV TREATMENT Estimated number of children living with HIV		-
Number and % of infants born to HIV+ women receiving cotrimoxazole prophylaxis within 2 months of birth Source: MOH, 2008	148	>95%
Number and % of infants born to HIV+ women receiving a virological test for HIV diagnosis within 2 months of birth Source: MOH, 2008	181	>95%
Estimated number of children in need of ART Source: UNAIDS/WHO, 2009		_ [<100]*
Number and % of children in need receiving ART Source: MOH, 2008	132	_ [>95%]*

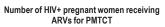
PREVENT INFECTION AMONG ADOLESCENTS AND YOUNG PEOPLE

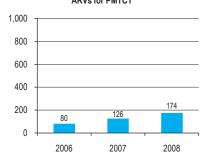
Estimated HIV prevalence among young people aged 15–24 Source: UNAIDS, 2008	M:	0.2%	F:	0.1%	
HIV prevalence among most-at-risk populations Source: UNAIDS, 2008	FSW:	1.4%	IDU:	7.4%	
Knowledge of HIV prevention among young people aged 15–24 Source: MICS, 2006	M:	-	F:	22.4%	
Sex before age 15 among young people aged 15–19	M:	-	F:	-	
% of young people aged 15–24 who had sex with more than one partner in the last 12 months	M:	_	F:	-	
Condom use at last sex among young people aged 15–24 with multiple partners	M:	-	F:	-	
% of sex workers who used a condom with their most recent client Source: UNAIDS, 2008	M:	-	F:	97%	
% of IDUs who used sterile equipment at last injection Source: UNAIDS, 2008				59%	
% of men who used a condom the last time they had sex with a male partner _{Source: UNAIDS, 2008}				66%	

PROTECT AND SUPPORT CHILDREN AFFECTED BY HIV AND AIDS

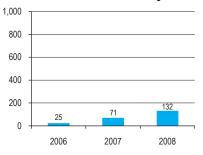
Estimated number of children orphaned by all causes Source: UNAIDS, 2008	470,000
Estimated number of children orphaned by AIDS	-
Estimated number of double orphans by all causes Source: UNAIDS, 2008	31,000
Orphan school attendance ratio	-
% of orphans receiving external support	-

M/F = male/female; FSW = female sex workers; IDU = injecting drug users. Dash (-) means data not available.
* Represents the uncertainty range around the estimates.

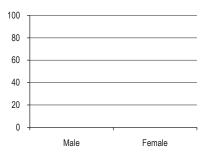




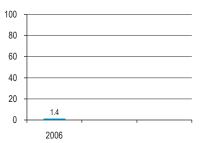
Number of children in need receiving ART

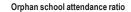



% of young people aged 15–24 with multiple partners and who used a condom at last sex



HIV prevalence among female sex workers (%)







Children and AIDS fact sheet: Kenya

Estimated adult HIV prevalence rate	7.	1% – 8.5%	
Source: UNAIDS, 2008			
PREVENT MOTHER-TO-CHILD TRANSMISSION OF HIV	,		
Antenatal care coverage Source: DHS, 2003		88%	
Estimated number of births per year Source: UN Population Division, 2008		1,506,000	
Estimated number of HIV+ pregnant women Source: UNAIDS/WHO, 2009	[53,	110,000 000 - 160,000]*	
Number and % of HIV+ pregnant women receiving ARVs for PMTCT 59, Source: MOH, 2008	601	56% [37% - >95%]*	

PROVIDE PAEDIATRIC HIV TREATMENT Estimated number of children living with HIV		-
Number and % of infants born to HIV+ women receiving cotrimoxazole prophylaxis within 2 months of birth Source: MOH, 2008	2,091	2%
Number and % of infants born to HIV+ women receiving a virological test for HIV diagnosis within 2 months of birth	_	-
Estimated number of children in need of ART Source: UNAIDS/WHO, 2009		49,000 [25,000 – 71,000]*
Number and % of children in need receiving ART Source: MOH, 2008	20,517	42% [29% - 83%]*


PREVENT INFECTION AMONG ADOLESCENTS AND YOUNG PEOPLE

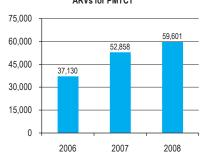
Estimated HIV prevalence among young people aged 15-24	M:	-	F:	-	
HIV prevalence among most-at-risk populations Source: UNAIDS, 2008	FSW:	-	IDU:	50.0%	
Knowledge of HIV prevention among young people aged 15–24 Source: DHS, 2003	M:	47.2%	F:	33.8%	
Sex before age 15 among young people aged 15–19 Source: DHS, 2003	M:	30.9%	F:	14.5%	
% of young people aged 15–24 who had sex with more than one partner in the last 12 months Source: DHS, 2003	M:	11.3%	F:	1.6%	
Condom use at last sex among young people aged 15–24 with multiple partners Source: DHS, 2003	M:	52.1%	F:	9.1%	
% of sex workers who used a condom with their most recent client	M:	-	F:	-	
% of IDUs who used sterile equipment at last injection				-	
% of men who used a condom the last time they had sex with a male partner _{Source: UNAIDS, 2008}				75%	

PROTECT AND SUPPORT CHILDREN AFFECTED BY HIV AND AIDS

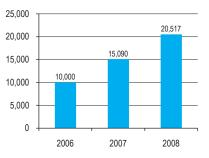
Estimated number of children orphaned by all causes Source: UNAIDS, 2008	2,500,000
Estimated number of children orphaned by AIDS	-
Estimated number of double orphans by all causes Source: UNAIDS, 2008	470,000
Orphan school attendance ratio Source: DHS, 2003	0.95
% of orphans receiving external support	-

M/F = male/female; FSW = female sex workers; IDU = injecting drug users. Dash (-) means data not available.
* Represents the uncertainty range around the estimates.

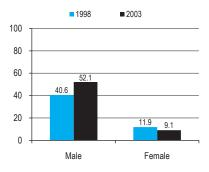




Number of children in need receiving ART



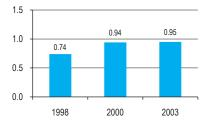
% of young people aged 15-24 with multiple partners and who used a condom at last sex



HIV prevalence among female sex workers (%)



Orphan school attendance ratio



Estimated adult HIV prevalence rate

PREVENT MOTHER-TO-CHILD TRANSMISSION OF HIV

Antenatal care coverage		-
Estimated number of births per year Source: UN Population Division, 2008		2,000
Estimated number of HIV+ pregnant women		-
Number and % of HIV+ pregnant women receiving ARVs for PMTCT Source: MOH, 2008	0	-

PROVIDE PAEDIATRIC HIV TREATMENT

Estimated	number o	of children	living	with HIV
-----------	----------	-------------	--------	----------

Number and % of infants born to HIV+ women receiving cotrimoxazole prophylaxis within 2 months of birth

Number and % of infants born to HIV+ women receiving a virological test for HIV diagnosis within 2 months of birth

Estimated number of children in need of ART Number and % of children in need receiving ART

Source: MOH, 2008

PREVENT INFECTION AMONG ADOLESCENTS AND YOUNG PEOPLE

Estimated HIV prevalence among young people aged 15–24	M:	-	F:	-	
HIV prevalence among most-at-risk populations	FSW:	-	IDU:	-	
Knowledge of HIV prevention among young people aged 15–24	M:	-	F:	-	
Sex before age 15 among young people aged 15–19	M:	-	F:	-	
% of young people aged 15–24 who had sex with more than one partner in the last 12 months	M:	_	F:	-	
Condom use at last sex among young people aged 15–24 with multiple partners	M:	-	F:	-	
% of sex workers who used a condom with their most recent client	M:	-	F:	-	
% of IDUs who used sterile equipment at last injection				-	
% of men who used a condom the last time they had sex with a male partner				-	

PROTECT AND SUPPORT CHILDREN AFFECTED BY HIV AND AIDS

Estimated number of children orphaned by all causes	-
Estimated number of children orphaned by AIDS	-
Estimated number of double orphans by all causes	-
Orphan school attendance ratio	-
% of orphans receiving external support	-

1

_

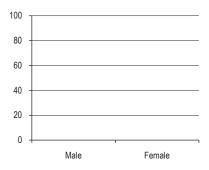
Number of HIV+ pregnant women receiving ARVs for PMTCT

,000 ·	
800 ·	
600 ·	
400 ·	
200 ·	
0 -	· · · · · · · · · · · · · · · · · · ·
	2008

Number of children in need receiving ART

,000	1
800	
600	
400	
200	
0	
	2008


% of young people aged 15–24 with multiple partners and who used a condom at last sex



HIV prevalence among female sex workers (%)

100 -	
80 -	
60 -	
40 -	
20 -	
0 -	· · · · · · · · · · · · · · · · · · ·

Orphan school attendance ratio



M/F = male/female; FSW = female sex workers; IDU = injecting drug users. Dash (–) means data not available. * Represents the uncertainty range around the estimates.

^{0 -}

Estimated adult HIV prevalence rate

.

PREVENT MOTHER-TO-CHILD TRANSMISSION OF HIV

Antenatal care coverage	-	
Estimated number of births per year Source: UN Population Division, 2008	52,000	
Estimated number of HIV+ pregnant women	-	
Number and % of HIV+ pregnant women receiving ARVs for PMTCT		

PROVIDE PAEDIATRIC HIV TREATMENT f abilda . e. e.

Estimated number of children living with HIV		-
Number and % of infants born to HIV+ women receiving cotrimoxazole prophylaxis within 2 months of birth	-	-
Number and % of infants born to HIV+ women receiving a virological test for HIV diagnosis within 2 months of birth	-	_
Estimated number of children in need of ART		-
Number and % of children in need receiving ART	-	-

PREVENT INFECTION AMONG ADOLESCENTS AND YOUNG PEOPLE

Estimated HIV prevalence among young people aged 15–24	M:	-	F:	-	
HIV prevalence among most-at-risk populations	FSW:	-	IDU:	-	
Knowledge of HIV prevention among young people aged 15–24	M:	-	F:	-	
Sex before age 15 among young people aged 15–19	M:	-	F:	-	
% of young people aged 15–24 who had sex with more than one partner in the last 12 months	M:	-	F:	-	
Condom use at last sex among young people aged 15–24 with multiple partners	M:	_	F:	-	
% of sex workers who used a condom with their most recent client	M:	-	F:	-	
% of IDUs who used sterile equipment at last injection				-	
% of men who used a condom the last time they had sex with a male partner				_	

PROTECT AND SUPPORT CHILDREN AFFECTED BY HIV AND AIDS

Estimated number of children orphaned by all causes	-
Estimated number of children orphaned by AIDS	-
Estimated number of double orphans by all causes	-
Orphan school attendance ratio	-
% of orphans receiving external support	-

M/F = male/female; FSW = female sex workers; IDU = injecting drug users. Dash (–) means data not available. * Represents the uncertainty range around the estimates.

Rev. December 2009

_

1,000 -	
800 -	
600 -	
400 -	
200 -	
0 -	· · · · · · · · · · · · · · · · · · ·

Number of children in need receiving ART

1,000	1
800	
600	
400	
200	
0	ļ

% of young people aged 15–24 with multiple partners and who used a condom at last sex

100	T		
80	+		
60	+		
40	+		
20	+		
0	+		
		Male	Female

HIV prevalence among female sex workers (%)



Orphan school attendance ratio 1.5 1.0 0.5 0.0

Children and AIDS fact sheet: Kyrgyzstan

Estimated adult HIV prevalence rate		0.1%	
Source: UNAIDS, 2008			
PREVENT MOTHER-TO-CHILD TRANSMISSION OF HI	v		
Antenatal care coverage Source: MICS, 2006		97%	
Estimated number of births per year Source: UN Population Division, 2008		120,000	
Estimated number of HIV+ pregnant women Source: UNAIDS/WHO, 2009		<200 [<100 – <500]*	
Number and % of HIV+ pregnant women receiving ARVs for PMTCT Source: MOH, 2008	15		
PROVIDE PAEDIATRIC HIV TREATMENT			
Estimated number of children living with HIV		-	
Number and % of infants born to HIV+ women receiving cotrimoxazole prophylaxis within 2 months of birth Source: MOH, 2008	27	15%	
Number and % of infants born to HIV+ women receiving a virological test for HIV diagnosis within 2 months of birth Source: MOH, 2008	0	0%	
Estimated number of children in need of ART Source: UNAIDS/WHO, 2009			
Number and % of children in need receiving ART Source: MOH, 2008	37	 [28% – >95%]*	

PREVENT INFECTION AMONG ADOLESCENTS AND YOUNG PEOPLE

	• / • •				
Estimated HIV prevalence among young people aged 15–24 Source: UNAIDS, 2008	M:	0.2%	F:	0.1%	
HIV prevalence among most-at-risk populations	FSW:	-	IDU:	-	
Knowledge of HIV prevention among young people aged 15–24 Source: MICS, 2006	M:	-	F:	20.3%	
Sex before age 15 among young people aged 15–19 Source: MICS, 2006	M:	-	F:	0.2%	
% of young people aged 15–24 who had sex with more than one partner in the last 12 months Source: MICS, 2006	M:	-	F:	0.7%	
Condom use at last sex among young people aged 15–24 with multiple partners	M:	-	F:	-	
% of sex workers who used a condom with their most recent client Source: UNAIDS, 2008	M:	-	F:	84%	
% of IDUs who used sterile equipment at last injection Source: UNAIDS, 2008				77%	
% of men who used a condom the last time they had sex with a male partner Source: UNAIDS, 2008				81%	

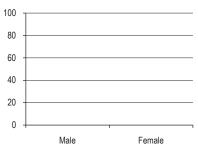
PROTECT AND SUPPORT CHILDREN AFFECTED BY HIV AND AIDS

Estimated number of children orphaned by all causes Source: UNAIDS, 2008	140,000
Estimated number of children orphaned by AIDS	-
Estimated number of double orphans by all causes Source: UNAIDS, 2008	7,500
Orphan school attendance ratio	-
% of orphans receiving external support	-

% of young people aged 15-24 with multiple partners and who used a condom at last sex

Number of HIV+ pregnant women receiving ARVs for PMTCT


Number of children in need receiving ART



HIV prevalence among female sex workers (%)



Orphan school attendance ratio



M/F = male/female; FSW = female sex workers; IDU = injecting drug users. Dash (-) means data not available.
* Represents the uncertainty range around the estimates.

Children and AIDS fact sheet: Lao People's Democratic Republic

Estimated adult HIV prevalence rate

0.2%

PREVENT MOTHER-TO-CHILD TRANSMISSION OF HIV Antenatal care coverage 35% Source: MICS, 2006 Estimated number of births per year 170,000 Source: UN Population Division, 2008 Estimated number of HIV+ pregnant women <200 Source: UNAIDS/WHO. 2009 [<100 - <500]* Number and % of HIV+ pregnant women receiving ARVs for PMTCT 21 _ Source: MOH, 2008 [8% - 28%]* **PROVIDE PAEDIATRIC HIV TREATMENT** Estimated number of children living with HIV _ Number and % of infants born to HIV+ women receiving cotrimoxazole prophylaxis within 2 months of birth 17 10% Source: MOH. 2008 Number and % of infants born to HIV+ women receiving a virological test for HIV diagnosis within 2 months of birth Estimated number of children in need of ART Source: UNAIDS/WHO, 2009 [<100 - <200]* Number and % of children in need receiving ART 72 Source: MOH 2008 [53% - >95%]*

PREVENT INFECTION AMONG ADOLESCENTS AND YOUNG PEOPLE

Estimated HIV prevalence among young people aged 15–24 Source: UNAIDS, 2008	M:	0.2%	F:	0.1%	
HIV prevalence among most-at-risk populations	FSW:	-	IDU:	-	
Knowledge of HIV prevention among young people aged 15-24	M:	-	F:	-	
Sex before age 15 among young people aged 15–19	M:	-	F:	-	
% of young people aged 15–24 who had sex with more than one partner in the last 12 months	M:	-	F:	-	
Condom use at last sex among young people aged 15–24 with multiple partners	M:	-	F:	-	
% of sex workers who used a condom with their most recent client Source: UNAIDS, 2008	M:	59%	F:	89%	
% of IDUs who used sterile equipment at last injection				-	
% of men who used a condom the last time they had sex with a male partner _{Source: UNAIDS, 2008}				24%	

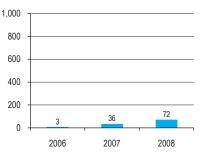
PROTECT AND SUPPORT CHILDREN AFFECTED BY HIV AND AIDS

Estimated number of ch Source: UNAIDS, 2008	nildren orphaned by all causes	210,000
Estimated number of ch	nildren orphaned by AIDS	-
Estimated number of do Source: UNAIDS, 2008	ouble orphans by all causes	17,000
Orphan school attendar	nce ratio	-
% of orphans receiving	external support	-

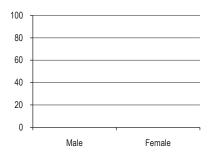
M/F = male/female; FSW = female sex workers; IDU = injecting drug users. Dash (-) means data not available. * Represents the uncertainty range around the estimates. Rev. December 2009

Number of HIV+ pregnant women receiving ARVs for PMTCT

Number of children in need receiving ART




% of young people aged 15-24 with multiple partners and who used a condom at last sex



HIV prevalence among female sex workers (%)





Children and AIDS fact sheet: Lebanon

Estimated adult HIV prevalence rate	0.1%	
Source: UNAIDS, 2008		
PREVENT MOTHER-TO-CHILD TRANSMISSION OF HIV		
Antenatal care coverage Source: PAPFAM, 2004	96%	
Estimated number of births per year Source: UN Population Division, 2008	66,000	
Estimated number of HIV+ pregnant women Source: UNAIDS/WHO, 2009	<100 [<100]*	
Number and % of HIV+ pregnant women receiving ARVs for PMTCT		
PROVIDE PAEDIATRIC HIV TREATMENT		
Estimated number of children living with HIV	-	
Number and % of infants born to HIV+ women receiving cotrimoxazole prophylaxis within 2 months of birth		
Number and % of infants born to HIV+ women receiving a virological		

test for HIV diagnosis within 2 months of birth	-	-
Estimated number of children in need of ART Source: UNAIDS/WHO, 2009		_ [<100]*
Number and % of children in need receiving ART	9	_
Source: MOH, 2007		[28% - 69%]*


PREVENT INFECTION AMONG ADOLESCENTS AND YOUNG PEOPLE

Estimated HIV prevalence among young people aged 15–24 Source: UNAIDS, 2008	M:	0.1%	F:	0.1%	
HIV prevalence among most-at-risk populations	FSW:	-	IDU:	-	
Knowledge of HIV prevention among young people aged 15–24	M:	-	F:	-	
Sex before age 15 among young people aged 15–19	M:	-	F:	-	
% of young people aged 15–24 who had sex with more than one partner in the last 12 months	M:	-	F:	-	
Condom use at last sex among young people aged 15–24 with multiple partners	M:	-	F:	-	
% of sex workers who used a condom with their most recent client Source: UNAIDS, 2008	M:	47%	F:	34%	
% of IDUs who used sterile equipment at last injection Source: UNAIDS, 2008				60%	
% of men who used a condom the last time they had sex with a male partner Source: UNAIDS, 2008				39%	

PROTECT AND SUPPORT CHILDREN AFFECTED BY HIV AND AIDS

Estimated number of children orphaned by all causes Source: UNAIDS, 2008	71,000
Estimated number of children orphaned by AIDS	-
Estimated number of double orphans by all causes Source: UNAIDS, 2008	2,900
Orphan school attendance ratio	-
% of orphans receiving external support	-

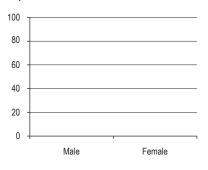
M/F = male/female; FSW = female sex workers; IDU = injecting drug users. Dash (–) means data not available. * Represents the uncertainty range around the estimates. Number of HIV+ pregnant women receiving ARVs for PMTCT



Number of children in need receiving ART


1,000	1
800	
600	
400	
200	
0	9
	2007

% of young people aged 15–24 with multiple partners and who used a condom at last sex



HIV prevalence among female sex workers (%)





Children and AIDS fact sheet: Lesotho

Estimated adult HIV prevalence rate	23.2%
Source: UNAIDS, 2008	
PREVENT MOTHER-TO-CHILD TRANSMISSION OF HIV	
Antenatal care coverage	90%
Source: DHS, 2004	

Estimated number of births per year		59,000
Source: UN Population Division, 2008		
Estimated number of HIV+ pregnant women		14,000
Source: UNAIDS/WHO, 2009	• ·	600 – 19,000]*
Number and % of HIV+ pregnant women receiving ARVs for PMTCT	8,056	57%
Source: MOH. 2008		[43% – 94%]*

PROVIDE PAEDIATRIC HIV TREATMENT

Estimated number of children living with HIV Source: UNAIDS, 2008		12,000	
Number and % of infants born to HIV+ women receiving cotrimoxazole prophylaxis within 2 months of birth Source: MOH, 2008	1,542	11%	
Number and % of infants born to HIV+ women receiving a virological test for HIV diagnosis within 2 months of birth	-	-	
Estimated number of children in need of ART Source: UNAIDS/WHO, 2009		7,300 [4,300 – 9,700]*	
Number and % of children in need receiving ART Source: MOH, 2008	3,038	42% [31% – 70%]*	

PREVENT INFECTION AMONG ADOLESCENTS AND YOUNG PEOPLE

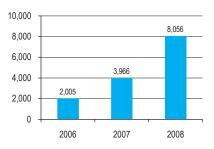
TREVENT INTEGRICING ADDEESCENT				LOFL	
Estimated HIV prevalence among young people aged 15–24 Source: UNAIDS, 2008	M:	5.9%	F:	14.9%	
HIV prevalence among most-at-risk populations	FSW:	-	IDU:	-	
Knowledge of HIV prevention among young people aged 15–24 Source: DHS, 2004	M:	18.4%	F:	25.8%	
Sex before age 15 among young people aged 15–19 Source: DHS, 2004	M:	17.6%	F:	6.9%	
% of young people aged 15–24 who had sex with more than one partner in the last 12 months Source: DHS, 2004	M:	18.3%	F:	4.5%	
Condom use at last sex among young people aged 15–24 with multiple partners Source: DHS, 2004	M:	51.3%	F:	30.7%	
% of sex workers who used a condom with their most recent client	M:	-	F:	-	
% of IDUs who used sterile equipment at last injection				-	
% of men who used a condom the last time they had sex with a male partner				-	

PROTECT AND SUPPORT CHILDREN AFFECTED BY HIV AND AIDS

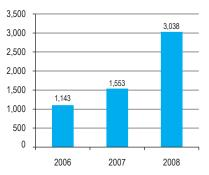
Estimated number of children orphaned by all causes Source: UNAIDS, 2008	160,000
Estimated number of children orphaned by AIDS Source: UNAIDS, 2008	110,000
Estimated number of double orphans by all causes Source: UNAIDS, 2008	49,000
Orphan school attendance ratio Source: DHS, 2004	0.95
% of orphans receiving external support	-

M/F = male/female; FSW = female sex workers; IDU = injecting drug users. Dash (-) means data not available.
* Represents the uncertainty range around the estimates.

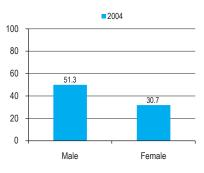
Number of HIV+ pregnant women receiving ARVs for PMTCT




Number of children in need receiving ART

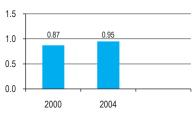


% of young people aged 15–24 with multiple partners and who used a condom at last sex



HIV prevalence among female sex workers (%)





Children and AIDS fact sheet: Liberia

Estimated adult HIV prevalence rate		1.7%	
Source: UNAIDS, 2008			
PREVENT MOTHER-TO-CHILD TRANSMISSION OF H	IV		
Antenatal care coverage Source: DHS, 2007		79%	
Estimated number of births per year Source: UN Population Division, 2008		145,000	
Estimated number of HIV+ pregnant women Source: UNAIDS/WHO, 2009		2,700 [1,300 - 4,100]*	
Number and % of HIV+ pregnant women receiving ARVs for PMTCT Source: MOH, 2008	381	14% [9% – 29%]*	
PROVIDE PAEDIATRIC HIV TREATMENT			
Estimated number of children living with HIV Source: UNAIDS, 2008		3,100	
Number and % of infants born to HIV+ women receiving cotrimoxazole prophylaxis within 2 months of birth Source: MOH, 2007	112	4%	
Number and % of infants born to HIV+ women receiving a virological test for HIV diagnosis within 2 months of birth Source: MOH, 2007	4	<1%	
Estimated number of children in need of ART Source: UNAIDS/WHO, 2009		1,100 [<1,000 – 1,800]*	
Number and % of children in need receiving ART Source: MOH, 2007	92	8% [5% – 17%]*	

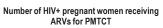
PREVENT INFECTION AMONG ADOLESCENTS AND YOUNG PEOPLE

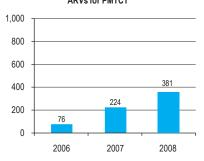
	• /				
Estimated HIV prevalence among young people aged 15–24 Source: UNAIDS, 2008	M:	0.4%	F:	1.3%	
HIV prevalence among most-at-risk populations	FSW:	-	IDU:	-	
Knowledge of HIV prevention among young people aged 15–24 Source: DHS, 2007	M:	27.2%	F:	20.5%	
Sex before age 15 among young people aged 15–19 Source: DHS, 2007	M:	8.6%	F:	18.7%	
% of young people aged 15–24 who had sex with more than one partner in the last 12 months Source: DHS, 2007	M:	15.0%	F:	7.4%	
Condom use at last sex among young people aged 15–24 with multiple partners Source: DHS, 2007	M:	27.8%	F:	16.2%	
% of sex workers who used a condom with their most recent client	M:	-	F:	-	
% of IDUs who used sterile equipment at last injection				-	
% of men who used a condom the last time they had sex with a male partner				_	

PROTECT AND SUPPORT CHILDREN AFFECTED BY HIV AND AIDS

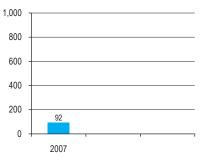
Estimated number of children orphaned by all causes Source: UNAIDS, 2008	270,000
Estimated number of children orphaned by AIDS Source: UNAIDS, 2008	15,000
Estimated number of double orphans by all causes Source: UNAIDS, 2008	45,000
Orphan school attendance ratio Source: DHS, 2007	0.85
% of orphans receiving external support	-

M/F = male/female; FSW = female sex workers; IDU = injecting drug users. Dash (-) means data not available.
* Represents the uncertainty range around the estimates.

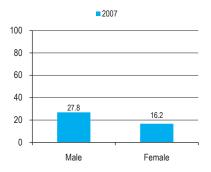




Number of children in need receiving ART



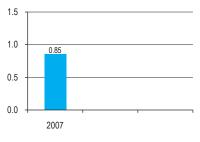
% of young people aged 15–24 with multiple partners and who used a condom at last sex



HIV prevalence among female sex workers (%)







76 UNICEF, UNAIDS and WHO, Children and AIDS: Country Fact Sheets 2009

Children and AIDS fact sheet: Libyan Arab Jamahiriya

_

Estimated adult HIV prevalence rate

PREVENT MOTHER-TO-CHILD TRANSMISSION OF HIV

Antenatal care coverage		-
Estimated number of births per year Source: UN Population Division, 2008	147	,000
Estimated number of HIV+ pregnant women		-
Number and % of HIV+ pregnant women receiving ARVs for PMTCT	-	-

PROVIDE PAEDIATRIC HIV TREATMENT . . .

Estimated number of children living with HIV		-
Number and % of infants born to HIV+ women receiving cotrimoxazole prophylaxis within 2 months of birth	-	-
Number and % of infants born to HIV+ women receiving a virological test for HIV diagnosis within 2 months of birth	-	-
Estimated number of children in need of ART		-
Number and % of children in need receiving ART	-	-

PREVENT INFECTION AMONG ADOLESCENTS AND YOUNG PEOPLE

Estimated HIV prevalence among young people aged 15–24	M:	-	F:	-	
HIV prevalence among most-at-risk populations	FSW:	-	IDU:	-	
Knowledge of HIV prevention among young people aged 15–24	M:	-	F:	-	
Sex before age 15 among young people aged 15–19	M:	-	F:	-	
% of young people aged 15–24 who had sex with more than one partner in the last 12 months	M:	_	F:	-	
Condom use at last sex among young people aged 15–24 with multiple partners	M:	-	F:	-	
% of sex workers who used a condom with their most recent client	M:	-	F:	-	
% of IDUs who used sterile equipment at last injection				-	
% of men who used a condom the last time they had sex with a male partner				_	

PROTECT AND SUPPORT CHILDREN AFFECTED BY HIV AND AIDS

Estimated number of children orphaned by all causes	-
Estimated number of children orphaned by AIDS	-
Estimated number of double orphans by all causes	-
Orphan school attendance ratio	-
% of orphans receiving external support	_

M/F = male/female; FSW = female sex workers; IDU = injecting drug users. Dash (-) means data not available.
* Represents the uncertainty range around the estimates.

Rev. December 2009

Number of HIV+ pregnant women receiving ARVs for PMTCT				
1,000				
800				
600				
400				
200				

Number of children in need receiving ART

0


1,000	
800	
600	
400	
200	
0	· · · · · · · · · · · · · · · · · · ·

% of young people aged 15-24 with multiple partners and who used a condom at last sex

100	٦		
80	-		
60	1		
40	-		
20	-		
0			ı
		Male	Female

HIV prevalence among female sex workers (%)

100	1
80	
60	
40	
20	
0	



Children and AIDS fact sheet: Madagascar

Estimated adult HIV prevalence rate		0.1%	
Source: UNAIDS, 2008			
PREVENT MOTHER-TO-CHILD TRANSMISSION OF HIV	/		
Antenatal care coverage Source: DHS, 2003–2004		80%	
Estimated number of births per year Source: UN Population Division, 2008		687,000	
Estimated number of HIV+ pregnant women Source: UNAIDS/WHO, 2009		<1,000 [0 - 2,000]*	
Number and % of HIV+ pregnant women receiving ARVs for PMTCT Source: MOH, 2008	18		
PROVIDE PAEDIATRIC HIV TREATMENT			
Estimated number of children living with HIV Source: UNAIDS, 2008		<500	
Number and % of infants born to HIV+ women receiving cotrimoxazole prophylaxis within 2 months of birth			
	-	-	
Number and % of infants born to HIV+ women receiving a virological			
test for HIV diagnosis within 2 months of birth Source: MOH.2006	2	<1%	
Estimated number of children in need of ART Source: UNAIDS/WHO, 2009			
Number and % of children in need receiving ART	4	_	
Source: MOH, 2008		[0% – 3%]*	

PREVENT INFECTION AMONG ADOLESCENTS AND YOUNG PEOPLE

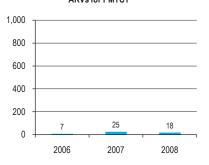
Estimated HIV prevalence among young people aged 15–24 Source: UNAIDS, 2008	M:	0.2%	F:	0.1%	
HIV prevalence among most-at-risk populations Source: UNAIDS, 2008	FSW:	0.5%	IDU:	-	
Knowledge of HIV prevention among young people aged 15–24 Source: DHS, 2003-2004	M:	15.7%	F:	19.4%	
Sex before age 15 among young people aged 15–19 Source: DHS, 2003-2004	M:	7.7%	F:	16.0%	
% of young people aged 15–24 who had sex with more than one partner in the last 12 months Source: DHS, 2003-2004	M:	18.5 %	F:	3.4%	
Condom use at last sex among young people aged 15–24 with multiple partners Source: DHS, 2003–2004	M:	13.3%	F:	2.1%	
% of sex workers who used a condom with their most recent client	M:	-	F:	-	
% of IDUs who used sterile equipment at last injection				-	
% of men who used a condom the last time they had sex with a male partner				-	

PROTECT AND SUPPORT CHILDREN AFFECTED BY HIV AND AIDS

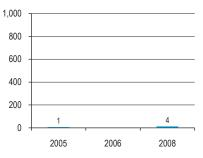
Estimated number of children orphaned by all causes Source: UNAIDS, 2008	840,000
Estimated number of children orphaned by AIDS Source: UNAIDS, 2008	3,400
Estimated number of double orphans by all causes Source: UNAIDS, 2008	75,000
Orphan school attendance ratio Source: DHS, 2003–2004	0.75
% of orphans receiving external support	-

M/F = male/female; FSW = female sex workers; IDU = injecting drug users. Dash (-) means data not available.
* Represents the uncertainty range around the estimates.

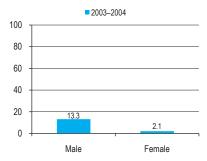
Number of HIV+ pregnant women receiving ARVs for PMTCT



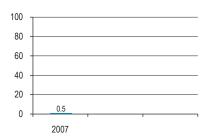
Number of children in need receiving ART

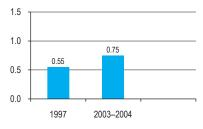


% of young people aged 15-24 with multiple partners and who used a condom at last sex



HIV prevalence among female sex workers (%)





Children and AIDS fact sheet: Malawi

Estimated adult HIV prevalence rate	11.9%
Source: UNAIDS, 2008	

PREVENT MOTHER-TO-CHILD TRANSMISSION OF	HIV		
Antenatal care coverage Source: MICS, 2006		92%	
Estimated number of births per year Source: UN Population Division, 2008		599,000	
Estimated number of HIV+ pregnant women Source: UNAIDS/WHO, 2009			
Number and % of HIV+ pregnant women receiving ARVs for PMTCT Source: MOH, 2008	33,838		

PROVIDE PAEDIATRIC HIV TREATMENT

Estimated number of children living with HIV Source: UNAIDS, 2008		91,000	
Number and % of infants born to HIV+ women receiving cotrimoxazole prophylaxis within 2 months of birth Source: MOH, 2008	21,841	37%	
Number and % of infants born to HIV+ women receiving a virological test for HIV diagnosis within 2 months of birth Source: MOH, 2008	1,752	3%	
Estimated number of children in need of ART Source: UNAIDS/WHO, 2009		 [17,000 – 45,000]*	
Number and % of children in need receiving ART Source: MOH, 2008	13,600		

PREVENT INFECTION AMONG ADOLESCENTS AND YOUNG PEOPLE

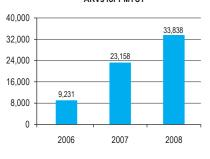
Estimated HIV prevalence among young people aged 15–24 Source: UNAIDS, 2008	M:	2.4%	F:	8.4%	
HIV prevalence among most-at-risk populations Source: UNAIDS, 2008	FSW:	69.1%	IDU:	-	
Knowledge of HIV prevention among young people aged 15–24 Source: MICS, 2006	M:	41.9%	F:	42.1%	
Sex before age 15 among young people aged 15–19 Source: MICS, 2006	M:	16.1%	F:	14.1%	
% of young people aged 15–24 who had sex with more than one partner in the last 12 months Source: MICS, 2006	M:	5.6%	F:	1.1%	
Condom use at last sex among young people aged 15–24 with multiple partners Source: MICS, 2006	M:	45.7%	F:	47.6%	
% of sex workers who used a condom with their most recent client Source: UNAIDS, 2008	M:	-	F:	69%	
% of IDUs who used sterile equipment at last injection				-	
% of men who used a condom the last time they had sex with a male partner				-	

PROTECT AND SUPPORT CHILDREN AFFECTED BY HIV AND AIDS

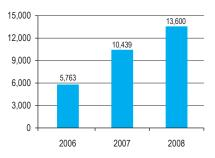
Estimated number of children orphaned by all causes Source: UNAIDS, 2008	1,100,000
Estimated number of children orphaned by AIDS Source: UNAIDS, 2008	550,000
Estimated number of double orphans by all causes Source: UNAIDS, 2008	230,000
Orphan school attendance ratio Source: MICS, 2006	0.97
% of orphans receiving external support Source: MICS, 2006	18.5%

M/F = male/female; FSW = female sex workers; IDU = injecting drug users. Dash (-) means data not available.
* Represents the uncertainty range around the estimates.

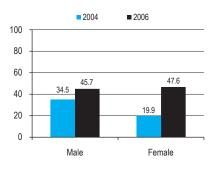
Number of HIV+ pregnant women receiving ARVs for PMTCT



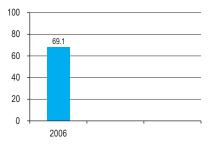
Number of children in need receiving ART

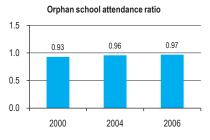


% of young people aged 15–24 with multiple partners and who used a condom at last sex



HIV prevalence among female sex workers (%)





Children and AIDS fact sheet: Malaysia

E-Period - 1 10 100 / even de service		0.5%	
Estimated adult HIV prevalence rate Source: UNAIDS, 2008		0.5%	_
Source: UNAIDS, 2008			
PREVENT MOTHER-TO-CHILD TRANSMISSION OF H	N		
Antenatal care coverage		79%	
Source: MOH, 2005		1970	
		FF1 000	
Estimated number of births per year Source: UN Population Division, 2008		551,000	
Estimated number of HIV+ pregnant women		1,100	
Source: UNAIDS/WHO, 2009		[<500 – 1,900]*	
Number and % of HIV+ pregnant women receiving ARVs for PMTCT	189	-	
Source: MOH, 2008		[10% – 39%]*	
PROVIDE PAEDIATRIC HIV TREATMENT			
Estimated number of children living with HIV		-	
Number and % of infants born to HIV+ women receiving cotrimoxazole			
prophylaxis within 2 months of birth			
	_	-	
Number and % of infants born to HIV+ women receiving a virological			
test for HIV diagnosis within 2 months of birth	185	17%	
Source: MOH, 2008	100	11 /0	
Estimated number of children in need of ART		_	
Source: UNAIDS/WHO, 2009		[<500 - <1,000]*	
Number and % of children in need receiving ART	501		
Source: MOH, 2008	501		
		(

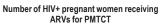
PREVENT INFECTION AMONG ADOLESCENTS AND YOUNG PEOPLE

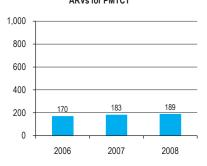
Estimated HIV prevalence among young people aged 15–24 Source: UNAIDS, 2008	M:	0.6%	F:	0.3%	
HIV prevalence among most-at-risk populations Source: UNAIDS, 2008	FSW:	-	IDU:	4.5%	
Knowledge of HIV prevention among young people aged 15–24	M:	-	F:	-	
Sex before age 15 among young people aged 15–19	M:	-	F:	-	
% of young people aged 15–24 who had sex with more than one partner in the last 12 months	M:	-	F:	_	
Condom use at last sex among young people aged 15–24 with multiple partners	M:	-	F:	-	
% of sex workers who used a condom with their most recent client	M:	-	F:	-	
% of IDUs who used sterile equipment at last injection Source: UNAIDS, 2008				28%	
% of men who used a condom the last time they had sex with a male partner				-	

PROTECT AND SUPPORT CHILDREN AFFECTED BY HIV AND AIDS

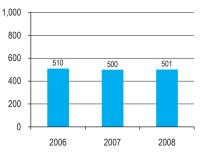
Estimated number of children orphaned by all causes Source: UNAIDS, 2008	410,000	
Estimated number of children orphaned by AIDS	-	
Estimated number of double orphans by all causes Source: UNAIDS, 2008	13,000	
Orphan school attendance ratio	-	
% of orphans receiving external support	-	

M/F = male/female; FSW = female sex workers; IDU = injecting drug users. Dash (-) means data not available.
* Represents the uncertainty range around the estimates.

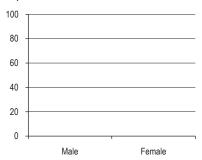




Number of children in need receiving ART



% of young people aged 15–24 with multiple partners and who used a condom at last sex



HIV prevalence among female sex workers (%)

100 -	
80 -	
60 -	
40 -	
20 -	
0 -	· · · · · · · · · · · · · · · · · · ·



Children and AIDS fact sheet: Maldives

Estimated adult HIV prevalence rate

PREVENT MOTHER-TO-CHILD TRANSMISSION OF HIV

Antenatal care coverage		-	
Estimated number of births per year Source: UN Population Division, 2008		6,000	
Estimated number of HIV+ pregnant women Source: UNAIDS/WHO, 2009		<100 [<100]*	
Number and % of HIV+ pregnant women receiving ARVs for PMTCT Source: MOH, 2008	0	_ [0%]*	
PROVIDE PAEDIATRIC HIV TREATMENT Estimated number of children living with HIV		-	
Number and % of infants born to HIV+ women receiving cotrimoxazole prophylaxis within 2 months of birth Source: MOH, 2008	0	0%	
Number and % of infants born to HIV+ women receiving a virological test for HIV diagnosis within 2 months of birth Source: MOH, 2008	0	0%	
Estimated number of children in need of ART Source: UNAIDS/WHO, 2009		_ [<100]*	
Number and % of children in need receiving ART Source: MOH, 2008	0	_ [0%]*	

PREVENT INFECTION AMONG ADOLESCENTS AND YOUNG PEOPLE

Estimated HIV prevalence among young people aged 15–24	M:	-	F:	-	
HIV prevalence among most-at-risk populations	FSW:	-	IDU:	-	
Knowledge of HIV prevention among young people aged 15–24	M:	-	F:	-	
Sex before age 15 among young people aged 15–19	M:	-	F:	-	
% of young people aged 15–24 who had sex with more than one partner in the last 12 months	M:	-	F:	-	
Condom use at last sex among young people aged 15–24 with multiple partners	M:	-	F:	-	
% of sex workers who used a condom with their most recent client	M:	-	F:	-	
% of IDUs who used sterile equipment at last injection				-	
% of men who used a condom the last time they had sex with a male partner				-	

PROTECT AND SUPPORT CHILDREN AFFECTED BY HIV AND AIDS

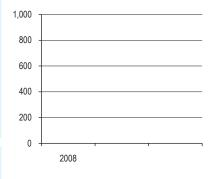
Estimated number of children orphaned by all causes Source: UNAIDS, 2008	8,800	
Estimated number of children orphaned by AIDS	-	
Estimated number of double orphans by all causes Source: UNAIDS, 2008	<1,000	
Orphan school attendance ratio	-	
% of orphans receiving external support	-	

M/F = male/female; FSW = female sex workers; IDU = injecting drug users. Dash (-) means data not available.
* Represents the uncertainty range around the estimates.

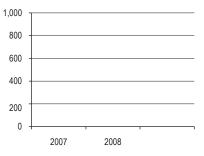
Rev. December 2009

Number of HIV+ pregnant women receiving ARVs for PMTCT

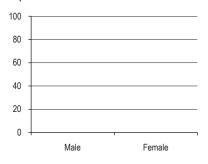
_



Number of children in need receiving ART



% of young people aged 15–24 with multiple partners and who used a condom at last sex



HIV prevalence among female sex workers (%)

100 -	
80 -	
60 -	
40 -	
20 -	
0 -	· · · · ·

Children and AIDS fact sheet: Mali

Estimated adult HIV prevalence rate	1.5%
Source: UNAIDS, 2008	

PREVENT MOTHER-TO-CHILD TRANSMISSION OF H	-IIV		
Antenatal care coverage Source: DHS, 2006		70%	
Estimated number of births per year Source: UN Population Division, 2008		542,000	
Estimated number of HIV+ pregnant women Source: UNAIDS/WHO, 2009		4,300 [2,100 – 6,700]*	
Number and % of HIV+ pregnant women receiving ARVs for PMTCT Source: MOH, 2008	1,115	[17% – 54%]*	

PROVIDE PAEDIATRIC HIV TREATMENT

Estimated number of children living with HIV Source: UNAIDS, 2008		9,400	
Number and % of infants born to HIV+ women receiving cotrimoxazole prophylaxis within 2 months of birth Source: MOH, 2008	4,507	>95%	
Number and % of infants born to HIV+ women receiving a virological test for HIV diagnosis within 2 months of birth	-	-	
Estimated number of children in need of ART Source: UNAIDS/WHO, 2009			
Number and % of children in need receiving ART Source: MOH, 2008	1,383	* [41% - >95%]*	

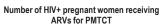
PREVENT INFECTION AMONG ADOLESCENTS AND YOUNG PEOPLE

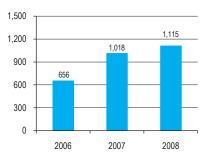
TREVENT IN LOTION AMONG ADDEESCENT				LOFI	_
Estimated HIV prevalence among young people aged 15–24 Source: UNAIDS, 2008	M:	0.4%	F:	1.1%	
HIV prevalence among most-at-risk populations Source: UNAIDS, 2008	FSW:	35.3%	IDU:	-	
Knowledge of HIV prevention among young people aged 15–24 Source: DHS, 2006	M:	22.2%	F:	17.9%	
Sex before age 15 among young people aged 15–19 Source: DHS, 2006	M:	6.3%	F:	23.5%	
% of young people aged 15–24 who had sex with more than one partner in the last 12 months Source: DHS, 2006	M:	6.1%	F:	1.6%	
Condom use at last sex among young people aged 15–24 with multiple partners Source: DHS, 2006	M:	28.2%	F:	7.9%	
% of sex workers who used a condom with their most recent client Source: UNAIDS, 2008	M:	-	F:	99%	
% of IDUs who used sterile equipment at last injection				-	
% of men who used a condom the last time they had sex with a male partner Source: UNAIDS, 2008				54%	

PROTECT AND SUPPORT CHILDREN AFFECTED BY HIV AND AIDS

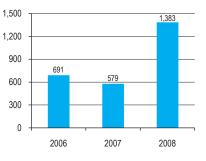
Estimated number of children orphaned by all causes Source: UNAIDS, 2008	550,000
Estimated number of children orphaned by AIDS Source: UNAIDS, 2008	44,000
Estimated number of double orphans by all causes Source: UNAIDS, 2008	48,000
Orphan school attendance ratio Source: DHS, 2006	0.87
% of orphans receiving external support	-

M/F = male/female; FSW = female sex workers; IDU = injecting drug users. Dash (-) means data not available.
* Represents the uncertainty range around the estimates.

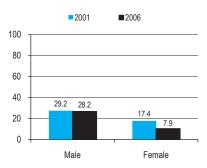




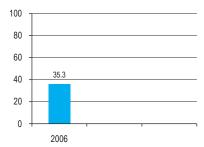
Number of children in need receiving ART




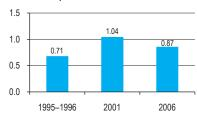
% of young people aged 15–24 with multiple partners and who used a condom at last sex



HIV prevalence among female sex workers (%)







Children and AIDS fact sheet: Marshall Islands

Estimated adult HIV prevalence rate

PREVENT MOTHER-TO-CHILD TRANSMISSION OF HIV Antenatal care coverage Source: DHS, 2007		81%
Estimated number of births per year Source: UN Population Division, 2008		1,000
Estimated number of HIV+ pregnant women		-
Number and % of HIV+ pregnant women receiving ARVs for PMTCT	_	-

PROVIDE PAEDIATRIC HIV TREATMENT

Estimated number of children living with HIV		-
Number and % of infants born to HIV+ women receiving cotrimoxaz prophylaxis within 2 months of birth	zole –	-
Number and % of infants born to HIV+ women receiving a virologic test for HIV diagnosis within 2 months of birth	al —	-
Estimated number of children in need of ART		-
Number and % of children in need receiving ART Source: MOH, 2008	0	-

PREVENT INFECTION AMONG ADOLESCENTS AND YOUNG PEOPLE

Estimated HIV prevalence among young people aged 15–24	M:	-	F:	-	
HIV prevalence among most-at-risk populations	FSW:	-	IDU:	-	
Knowledge of HIV prevention among young people aged 15–24 Source: DHS, 2007	M:	39.4%	F:	26.6%	
Sex before age 15 among young people aged 15–19 Source: DHS, 2007	M:	24.6%	F:	15.0%	
% of young people aged 15–24 who had sex with more than one partner in the last 12 months Source: DHS, 2007	M:	9.7%	F:	4.7%	
Condom use at last sex among young people aged 15–24 with multiple partners Source: DHS, 2007	M:	22.6%	F:	8.8%	
% of sex workers who used a condom with their most recent client	M:	-	F:	-	
% of IDUs who used sterile equipment at last injection				-	
% of men who used a condom the last time they had sex with a male partner				-	

PROTECT AND SUPPORT CHILDREN AFFECTED BY HIV AND AIDS

Estimated number of children orphaned by all causes	-
Estimated number of children orphaned by AIDS	-
Estimated number of double orphans by all causes	-
Orphan school attendance ratio	-
% of orphans receiving external support	-

M/F = male/female; FSW = female sex workers; IDU = injecting drug users. Dash (-) means data not available.
* Represents the uncertainty range around the estimates.

Rev. December 2009

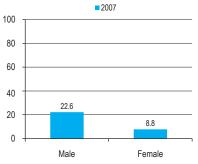
_

,000 -	
800 -	
600 -	
400 -	
400 - 200 -	
0 -	· · · · · · · · · · · · · · · · · · ·

Number of children in need receiving ART

1,000	
800	
600	
400	
200	
0	· · · · · · · · · · · · · · · · · · ·
	2008

% of young people aged 15–24 with multiple partners and who used a condom at last sex



HIV prevalence among female sex workers (%)

100 -	
80 -	
60 -	
40 -	
20 -	
0 -	· · · · · · · · · · · · · · · · · · ·

Children and AIDS fact sheet: Mauritania

Estimated adult HIV prevalence rate		0.8%
······		
PREVENT MOTHER-TO-CHILD TRANSMISSION Antenatal care coverage Source: MICS, 2007		75%
Estimated number of births per year Source: UN Population Division, 2008		108,000
Estimated number of HIV+ pregnant women Source: UNAIDS/WHO, 2009		<500 [<200 - <1,000]*
Number and % of HIV+ pregnant women receiving ARVs for PMTCT Source: MOH, 2008	45	
PROVIDE PAEDIATRIC HIV TREATMENT		
Estimated number of children living with HIV Source: UNAIDS, 2008		<500
Number and % of infants born to HIV+ women receiving cotrimoxazole prophylaxis within 2 months of birth Source: MOH, 2007	18	4%
Number and % of infants born to HIV+ women receiving a virological test for HIV diagnosis within 2 months of birth	-	
Estimated number of children in need of ART Source: UNAIDS/WHO, 2009		 [<100 - <1,000]*
Number and % of children in need receiving ART Source: MOH, 2008	13	[3% – 14%]*
PREVENT INFECTION AMONG ADOLESCENTS		
Estimated HIV prevalence among young people aged 15–24 Source: UNAIDS, 2008	M: 0.9%	F: 0.5%
HIV prevalence among most-at-risk populations	FSW: –	IDU: –

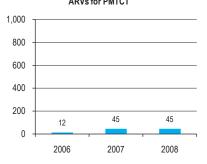
HIV prevalence among most-at-risk populations	FSW:	-	IDU:	-	
Knowledge of HIV prevention among young people aged 15–24 Source: MICS, 2007	M:	14.0%	F:	4.8%	
Sex before age 15 among young people aged 15-19	M:	-	F:	-	
% of young people aged 15–24 who had sex with more than one partner in the last 12 months	M:	-	F:	-	
Condom use at last sex among young people aged 15–24 with multiple partners	M:	-	F:	-	
% of sex workers who used a condom with their most recent client	M:	-	F:	-	
% of IDUs who used sterile equipment at last injection				-	
% of men who used a condom the last time they had sex with a male partner				-	

PROTECT AND SUPPORT CHILDREN AFFECTED BY HIV AND AIDS

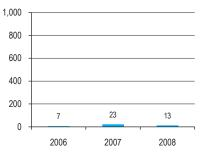
Estimated number of children orphaned by all causes Source: UNAIDS, 2008	83,000
Estimated number of children orphaned by AIDS Source: UNAIDS, 2008	3,000
Estimated number of double orphans by all causes Source: UNAIDS, 2008	4,500
Orphan school attendance ratio Source: MICS, 2007	0.66
% of orphans receiving external support	-

M/F = male/female; FSW = female sex workers; IDU = injecting drug users. Dash (-) means data not available.
* Represents the uncertainty range around the estimates.

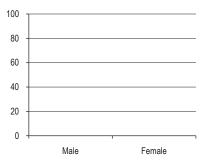
Number of HIV+ pregnant women receiving ARVs for PMTCT




Number of children in need receiving ART

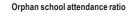


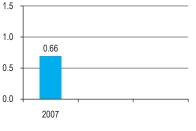
% of young people aged 15–24 with multiple partners and who used a condom at last sex



HIV prevalence among female sex workers (%)







Children and AIDS fact sheet: Mauritius

Estimated adult HIV prevalence rate	1.7%
Source: UNAIDS, 2008	

PREVENT MOTHER-TO-CHILD TRANSMISSION OF HIV Antenatal care coverage

Antonatal care coverage	-	
Estimated number of births per year Source: UN Population Division, 2008	18,000	
Estimated number of HIV+ pregnant women Source: UNAIDS/WHO, 2009	<200 [<100 - <500]*	
Number and % of HIV+ pregnant women receiving ARVs for PMTCT Source: MOH, 2007	19 – [8% – 37%]*	

PROVIDE PAEDIATRIC HIV TREATMENT

Estimated number of children living with HIV Source: UNAIDS, 2008		<100
Number and % of infants born to HIV+ women receiving cotrimoxazole prophylaxis within 2 months of birth	-	-
Number and % of infants born to HIV+ women receiving a virological test for HIV diagnosis within 2 months of birth	_	-
Estimated number of children in need of ART Source: UNAIDS/WHO, 2009		_ [<100]*
Number and % of children in need receiving ART	-	-

PREVENT INFECTION AMONG ADOLESCENTS AND YOUNG PEOPLE

Estimated HIV prevalence among young people aged 15–24 Source: UNAIDS, 2008	M:	1.8%	F:	1.0%
HIV prevalence among most-at-risk populations	FSW:	-	IDU:	-
Knowledge of HIV prevention among young people aged 15–24	M:	-	F:	-
Sex before age 15 among young people aged 15–19	M:	-	F:	-
% of young people aged 15–24 who had sex with more than one partner in the last 12 months	M:	_	F:	-
Condom use at last sex among young people aged 15–24 with multiple partners	M:	-	F:	-
% of sex workers who used a condom with their most recent client Source: UNAIDS, 2008	M:	-	F:	100%
% of IDUs who used sterile equipment at last injection Source: UNAIDS, 2008				32%
% of men who used a condom the last time they had sex with a male partner Source: UNAIDS, 2008				52%

PROTECT AND SUPPORT CHILDREN AFFECTED BY HIV AND AIDS

Estimated number of children orphaned by all causes Source: UNAIDS, 2008	21,000
Estimated number of children orphaned by AIDS Source: UNAIDS, 2008	<500
Estimated number of double orphans by all causes Source: UNAIDS, 2008	<1,000
Orphan school attendance ratio	-
% of orphans receiving external support	-

M/F = male/female; FSW = female sex workers; IDU = injecting drug users. Dash (–) means data not available. * Represents the uncertainty range around the estimates.

Rev. December 2009

1,000	1	
800		
600		
400		
200		
200	19	
0	───	
	2007	

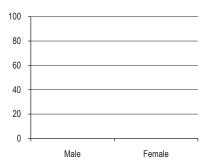
Number of HIV+ pregnant women receiving ARVs for PMTCT

Number of children in need receiving ART


1


,000 -	
800 -	
600 -	
400 -	
200 -	
0 -	ļ

% of young people aged 15–24 with multiple partners and who used a condom at last sex



HIV prevalence among female sex workers (%)





Children and AIDS fact sheet: Mexico

Children and AIDS fact Sheet. Mexico			
Estimated adult HIV prevalence rate		0.3%	
Source: UNAIDS, 2008			
PREVENT MOTHER-TO-CHILD TRANSMISSION OF HI Antenatal care coverage	V	94%	
Source: Health Situation in the Americas, PAHO/WHO, 2008		94 /0	
Estimated number of births per year Source: UN Population Division, 2008		2,049,000	
Estimated number of HIV+ pregnant women Source: UNAIDSWHO, 2009		5,700 [2,900 - 8,500]*	
Number and % of HIV+ pregnant women receiving ARVs for PMTCT Source: MOH, 2008	458		
PROVIDE PAEDIATRIC HIV TREATMENT			
Estimated number of children living with HIV		-	
Number and % of infants born to HIV+ women receiving cotrimoxazole			
prophylaxis within 2 months of birth	-	-	
Number and % of infants born to HIV+ women receiving a virological test for HIV diagnosis within 2 months of birth			
·	_	-	
Estimated number of children in need of ART Source: UNAIDS/WHO, 2009			
Number and % of children in need receiving ART	1,356	-	
Source: MOH, 2008		[38% - >95%]*	


PREVENT INFECTION AMONG ADOLESCENTS AND YOUNG PEOPLE

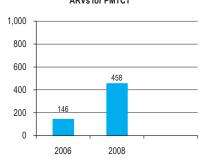
Estimated HIV prevalence among young people aged 15–24 Source: UNAIDS, 2008	M:	0.3%	F:	0.2%	
HIV prevalence among most-at-risk populations Source: UNAIDS, 2008	FSW:	5.5%	IDU:	2.8%	
Knowledge of HIV prevention among young people aged 15–24	M:	-	F:	-	
Sex before age 15 among young people aged 15–19 Source: Encuesta Nacional de Juventad, 2005	M:	11.4%	F:	17.0%	
% of young people aged 15–24 who had sex with more than one partner in the last 12 months	M:	-	F:	-	
Condom use at last sex among young people aged 15–24 with multiple partners	M:	-	F:	-	
% of sex workers who used a condom with their most recent client Source: UNAIDS, 2008	M:	96%	F:	96%	
% of IDUs who used sterile equipment at last injection Source: UNAIDS, 2008				14%	
% of men who used a condom the last time they had sex with a male partner Source: UNAIDS, 2008				79%	

PROTECT AND SUPPORT CHILDREN AFFECTED BY HIV AND AIDS

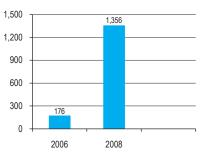
Estimated number of children orphaned by all causes Source: UNAIDS, 2008	1,400,000
Estimated number of children orphaned by AIDS	-
Estimated number of double orphans by all causes Source: UNAIDS, 2008	34,000
Orphan school attendance ratio	-
% of orphans receiving external support	-

M/F = male/female; FSW = female sex workers; IDU = injecting drug users. Dash (-) means data not available.
* Represents the uncertainty range around the estimates.

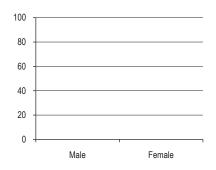




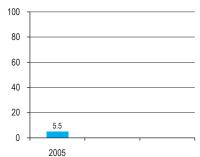
Number of children in need receiving ART

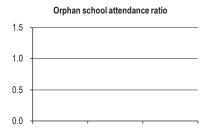


% of young people aged 15–24 with multiple partners and who used a condom at last sex



HIV prevalence among female sex workers (%)





Rev. December 2009

UNICEF, UNAIDS and WHO, Children and AIDS: Country Fact Sheets 2009

Children and AIDS fact sheet: Micronesia (Federated States of)

_

F:

IDU:

F:

F:

F:

F:

F:

_

_

_

M٠

FSW:

M:

M:

M:

M:

M٠

Estimated adult HIV prevalence rate

. .

PREVENT MOTHER-TO-CHILD TRANSMISSION OF HIV

Antenatal care coverage	-	
Estimated number of births per year Source: UN Population Division, 2008	3,000	
Estimated number of HIV+ pregnant women	-	
Number and % of HIV+ pregnant women receiving ARVs for PMTCT	· _	

PROVIDE PAEDIATRIC HIV TREATMENT

Estimated HIV prevalence among young people aged 15-24

Knowledge of HIV prevention among young people aged 15-24

% of young people aged 15-24 who had sex with more than one

Condom use at last sex among young people aged 15-24 with multiple

% of sex workers who used a condom with their most recent client

% of IDUs who used sterile equipment at last injection

HIV prevalence among most-at-risk populations

Sex before age 15 among young people aged 15–19

partner in the last 12 months

partners

. . . .

Estimated number of children living with HIV		-	
Number and % of infants born to HIV+ women receiving cotrimoxazole prophylaxis within 2 months of birth	_	-	
Number and % of infants born to HIV+ women receiving a virological test for HIV diagnosis within 2 months of birth	_	-	
Estimated number of children in need of ART		-	
Number and % of children in need receiving ART Source: MOH, 2008	0	-	

PREVENT INFECTION AMONG ADOLESCENTS AND YOUNG PEOPLE

Number of HIV+ pregnant women receiving ARVs for PMTCT

1,000 -	
800 -	
600 -	
400 -	
200 -	
0 -	· · · · · · · · · · · · · · · · · · ·

Number of children in need receiving ART

1


,000	1
800	
600	
400	
200	
0	· · · · · · · · · · · · · · · · · · ·
	2008

% of young people aged 15-24 with multiple partners and who used a condom at last sex

100	1		
80			
60			
40			
20			
0		ı	
	Male	Female	
HIV prevalence among female sex workers (%)			
100	1		

100 -	
80 -	
60 -	
40 -	
20 -	

Orphan school attendance ratio



% of men who used a condom the last time they had sex with a male partner _	
PROTECT AND SUPPORT CHILDREN AFFECTED BY HIV AND AIDS	í
Estimated number of children orphaned by all causes –	

Estimated number of children orphaned by AIDS	-
Estimated number of double orphans by all causes	-
Orphan school attendance ratio	-
% of orphans receiving external support	-

M/F = male/female; FSW = female sex workers; IDU = injecting drug users. Dash (-) means data not available. * Represents the uncertainty range around the estimates.

Rev. December 2009

0

Children and AIDS fact sheet: Mongolia

Estimated adult HIV prevalence rate		0.1%	_
Source: UNAIDS, 2008			-
PREVENT MOTHER-TO-CHILD TRANSMISSION OF HIV			
Antenatal care coverage Source: MICS, 2005		99%	
Estimated number of births per year Source: UN Population Division, 2008		50,000	
Estimated number of HIV+ pregnant women Source: UNAIDS/WHO, 2009		<100 [<100]*	
Number and % of HIV+ pregnant women receiving ARVs for PMTCT Source: MOH, 2008	0	[0%]*	
PROVIDE PAEDIATRIC HIV TREATMENT			
Estimated number of children living with HIV		-	
Number and % of infants born to HIV+ women receiving cotrimoxazole prophylaxis within 2 months of birth Source: MOH, 2008	0	0%	
Number and % of infants born to HIV+ women receiving a virological test for HIV diagnosis within 2 months of birth Source: MOH, 2008	0	0%	
Estimated number of children in need of ART Source: UNAIDS/WHO, 2009		 [<100]*	
Number and % of children in need receiving ART Source: MOH, 2008	0	[0%]*	

PREVENT INFECTION AMONG ADOLESCENTS AND YOUNG PEOPLE

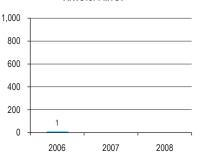
Estimated HIV prevalence among young people aged 15–24 Source: UNAIDS, 2008	M:	0.1%	F:	-
HIV prevalence among most-at-risk populations	FSW:	-	IDU:	-
Knowledge of HIV prevention among young people aged 15–24 Source: MICS, 2005	M:	-	F:	31.4%
Sex before age 15 among young people aged 15–19	M:	-	F:	-
% of young people aged 15–24 who had sex with more than one partner in the last 12 months	M:	-	F:	-
Condom use at last sex among young people aged 15–24 with multiple partners	M:	-	F:	-
% of sex workers who used a condom with their most recent client Source: UNAIDS, 2008	M:	-	F:	92%
% of IDUs who used sterile equipment at last injection				-
% of men who used a condom the last time they had sex with a male partner Source: UNAIDS, 2008				67%

PROTECT AND SUPPORT CHILDREN AFFECTED BY HIV AND AIDS

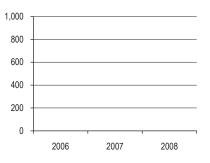
Estimated number of children orphaned by all causes Source: UNAIDS, 2008	64,000
Estimated number of children orphaned by AIDS	-
Estimated number of double orphans by all causes Source: UNAIDS, 2008	4,000
Orphan school attendance ratio Source: MICS, 2005	0.96
% of orphans receiving external support	-

M/F = male/female; FSW = female sex workers; IDU = injecting drug users. Dash (-) means data not available.
* Represents the uncertainty range around the estimates.

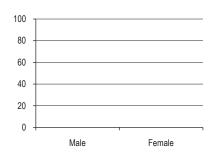
Number of HIV+ pregnant women receiving ARVs for PMTCT



Number of children in need receiving ART



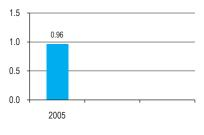
% of young people aged 15–24 with multiple partners and who used a condom at last sex



HIV prevalence among female sex workers (%)



Orphan school attendance ratio



Children and AIDS fact sheet: Montenegro

Estimated adult HIV prevalence rate

PREVENT MOTHER-TO-CHILD TRANSMISSION OF HIV

Antenatal care coverage Source: MICS, 2005		97%
Estimated number of births per year Source: UN Population Division, 2008		115,000
Estimated number of HIV+ pregnant women Source: UNAIDSWHO, 2009		-
Number and % of HIV+ pregnant women receiving ARVs for PMTCT Source: MOH, 2007	1	-

PROVIDE PAEDIATRIC HIV TREATMENT

Estimated number of children living with HIV

Number and % of infants born to HIV+ women receiving cotrimoxazole prophylaxis within 2 months of birth

Number and % of infants born to HIV+ women receiving a virological test for HIV diagnosis within 2 months of birth

Estimated number of children in need of ART Number and % of children in need receiving ART

Source: MOH, 2008

PREVENT INFECTION AMONG ADOLESCENTS AND YOUNG PEOPLE

Estimated HIV prevalence among young people aged 15–24	M:	-	F:	-	
HIV prevalence among most-at-risk populations	FSW:	-	IDU:	-	
Knowledge of HIV prevention among young people aged 15–24 Source: MICS, 2005	M:	-	F:	29.8%	
Sex before age 15 among young people aged 15–19 Source: MICS, 2005	M:	-	F:	0.4%	
% of young people aged 15–24 who had sex with more than one partner in the last 12 months Source: MICS, 2005	M:	_	F:	0.2%	
Condom use at last sex among young people aged 15–24 with multiple partners	M:	-	F:	-	
% of sex workers who used a condom with their most recent client	M:	-	F:	-	
% of IDUs who used sterile equipment at last injection				-	
% of men who used a condom the last time they had sex with a male partner				-	

PROTECT AND SUPPORT CHILDREN AFFECTED BY HIV AND AIDS

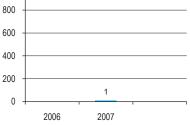
Estimated number of children orphaned by all causes	-
Estimated number of children orphaned by AIDS	-
Estimated number of double orphans by all causes	-
Orphan school attendance ratio	-
% of orphans receiving external support	_

M/F = male/female; FSW = female sex workers; IDU = injecting drug users. Dash (-) means data not available. * Represents the uncertainty range around the estimates.

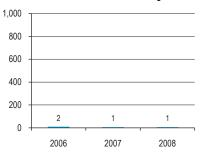
Rev. December 2009

_

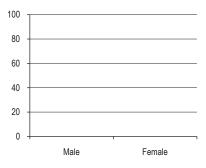
1



Number of children in need receiving ART



% of young people aged 15-24 with multiple partners and who used a condom at last sex



HIV prevalence among female sex workers (%)



Orphan school attendance ratio

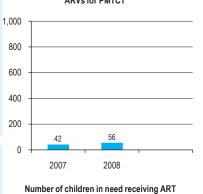


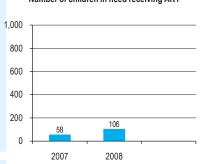
1.5

Children and AIDS fact sheet: Morocco

Estimated adult HIV prevalence rate		0.1%
Source: UNAIDS, 2008		
PREVENT MOTHER-TO-CHILD TRANSMISSION OI	F HIV	
Antenatal care coverage Source: DHS, 2003–2004		68%
Estimated number of births per year Source: UN Population Division, 2008		646,000
Estimated number of HIV+ pregnant women Source: UNAIDS/WHO, 2009		<500 [<200 - <1000]*
Number and % of HIV+ pregnant women receiving ARVs for PMTCT Source: MOH, 2008	56	 [9% – 33%]*
PROVIDE PAEDIATRIC HIV TREATMENT		
Estimated number of children living with HIV		-
Number and % of infants born to HIV+ women receiving cotrimoxazole prophylaxis within 2 months of birth Source: MOH, 2008	19	5%
Number and % of infants born to HIV+ women receiving a virological test for HIV diagnosis within 2 months of birth Source: MOH, 2008	4	1%
Estimated number of children in need of ART Source: UNAIDS/WHO, 2009		 [<100 – <500]*
Number and % of children in need receiving ART Source: MOH, 2008	106	 [48% - >95%]*

Number of HIV+ pregnant women receiving ARVs for PMTCT






PREVENT INFECTION AMONG ADOLESCENTS AND YOUNG PEOPLE

Estimated HIV prevalence among young people aged 15–24 Source: UNAIDS, 2008	M:	0.1%	F:	0.1%
HIV prevalence among most-at-risk populations Source: UNAIDS, 2008	FSW:	2.6%	IDU:	-
Knowledge of HIV prevention among young people aged 15–24 Source: DHS, 2003–2004	M:	-	F:	11.7%
Sex before age 15 among young people aged 15–19	M:	-	F:	-
% of young people aged 15–24 who had sex with more than one partner in the last 12 months	M:	-	F:	-
Condom use at last sex among young people aged 15–24 with multiple partners	M:	-	F:	-
% of sex workers who used a condom with their most recent client Source: UNAIDS, 2008	M:	-	F:	54%
% of IDUs who used sterile equipment at last injection Source: UNAIDS, 2008				7%
% of men who used a condom the last time they had sex with a male partner				-

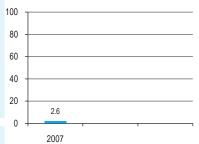
PROTECT AND SUPPORT CHILDREN AFFECTED BY HIV AND AIDS

Estimated number of children orphaned by all causes Source: UNAIDS, 2008	630,000
Estimated number of children orphaned by AIDS	-
Estimated number of double orphans by all causes Source: UNAIDS, 2008	32,000
Orphan school attendance ratio	-
% of orphans receiving external support	-


% of young people aged 15–24 with multiple partners and who used a condom at last sex



HIV prevalence among female sex workers (%)



Orphan school attendance ratio



M/F = male/female; FSW = female sex workers; IDU = injecting drug users. Dash (-) means data not available.
* Represents the uncertainty range around the estimates.

Children and AIDS fact sheet: Mozambique

Estimated adult HIV prevalence rate	12.5%
Source: UNAIDS, 2008	

PREVENT MOTHER-TO-CHILD TRANSMISSION OF	HIV		
Antenatal care coverage Source: MICS, 2008		89%	
Estimated number of births per year Source: UN Population Division, 2008		876,000	
Estimated number of HIV+ pregnant women		110,000	
Source: UNAIDS/WHO, 2009	[50,00	00 – 180,000]*	
Number and % of HIV+ pregnant women receiving ARVs for PMTCT Source: MOH, 2008	46,848	42% [26% – 93%]*	

PROVIDE PAEDIATRIC HIV TREATMENT

Estimated number of children living with HIV Source: UNAIDS, 2008		100,000	
Number and % of infants born to HIV+ women receiving cotrimoxazole prophylaxis within 2 months of birth	-	-	
Number and % of infants born to HIV+ women receiving a virological test for HIV diagnosis within 2 months of birth	-	-	
Estimated number of children in need of ART Source: UNAIDS/WHO, 2009		45,000 [24,000 - 67,000]*	
Number and % of children in need receiving ART Source: MOH, 2008	9,393	21% [14% – 40%]*	

PREVENT INFECTION AMONG ADOLESCENTS AND YOUNG PEOPLE

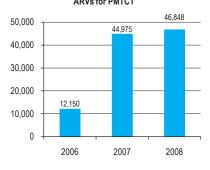
					-
Estimated HIV prevalence among young people aged 15–24 Source: UNAIDS, 2008	M:	2.9%	F:	8.5%	
HIV prevalence among most-at-risk populations	FSW:	-	IDU:	-	
Knowledge of HIV prevention among young people aged 15–24 Source: MICS, 2008	M:	-	F:	13.9%	
Sex before age 15 among young people aged 15–19 Source: MICS, 2008	M:	-	F:	29.0%	
% of young people aged 15–24 who had sex with more than one partner in the last 12 months Source: MICS, 2008	M:	-	F:	4.7%	
Condom use at last sex among young people aged 15–24 with multiple partners Source: DHS, 2003	M:	29.6%	F:	20.4%	
% of sex workers who used a condom with their most recent client	M:	-	F:	-	
% of IDUs who used sterile equipment at last injection				-	
% of men who used a condom the last time they had sex with a male partner				_	

PROTECT AND SUPPORT CHILDREN AFFECTED BY HIV AND AIDS

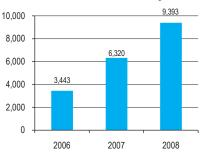
Estimated number of children orphaned by all causes Source: UNAIDS, 2008	1,400,000
Estimated number of children orphaned by AIDS Source: UNAIDS, 2008	400,000
Estimated number of double orphans by all causes Source: UNAIDS, 2008	300,000
Orphan school attendance ratio Source: MICS, 2008	0.89
% of orphans receiving external support Source: MICS, 2008	22.1%

M/F = male/female; FSW = female sex workers; IDU = injecting drug users. Dash (-) means data not available.
* Represents the uncertainty range around the estimates.

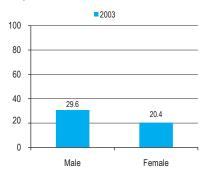
Number of HIV+ pregnant women receiving ARVs for PMTCT




Number of children in need receiving ART



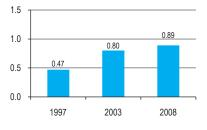
% of young people aged 15–24 with multiple partners and who used a condom at last sex



HIV prevalence among female sex workers (%)



Orphan school attendance ratio



Children and AIDS fact sheet: Myanmar

Estimated adult HIV prevalence rate Source: UNAIDS, 2008

PREVENT MOTHER-TO-CHILD TRANSMISSION OF HIV

Antenatal care coverage		-
Estimated number of births per year Source: UN Population Division, 2008	1,	020,000
Estimated number of HIV+ pregnant women Source: UNAIDS/WHO, 2009	[2,10	5,200 0 - 10,000]*
Number and % of HIV+ pregnant women receiving ARVs for PMTCT Source: MOH, 2008	1,377 [[*]	

PROVIDE PAEDIATRIC HIV TREATMENT

	-
265	5%
-	-
	 [1,400 – 4,700]*
966	[21% - 71%]*
	-

PREVENT INFECTION AMONG ADOLESCENTS AND YOUNG PEOPLE

Estimated HIV prevalence among young people aged 15–24 Source: UNAIDS, 2008	M:	0.7%	F:	0.6%
HIV prevalence among most-at-risk populations	FSW:	-	IDU:	-
Knowledge of HIV prevention among young people aged 15–24	M:	-	F:	-
Sex before age 15 among young people aged 15–19	M:	-	F:	-
% of young people aged 15–24 who had sex with more than one partner in the last 12 months	M:	-	F:	-
Condom use at last sex among young people aged 15–24 with multiple partners	M:	-	F:	-
% of sex workers who used a condom with their most recent client	M:	-	F:	-
% of IDUs who used sterile equipment at last injection				-
% of men who used a condom the last time they had sex with a male partner				-

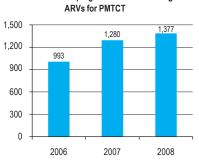
PROTECT AND SUPPORT CHILDREN AFFECTED BY HIV AND AIDS

Estimated number of children orphaned by all causes Source: UNAIDS, 2008	1,600,000
Estimated number of children orphaned by AIDS	-
Estimated number of double orphans by all causes Source: UNAIDS, 2008	120,000
Orphan school attendance ratio	-
% of orphans receiving external support	-

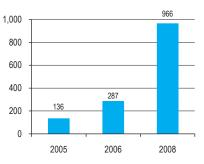
M/F = male/female; FSW = female sex workers; IDU = injecting drug users. Dash (-) means data not available. * Represents the uncertainty range around the estimates.

92

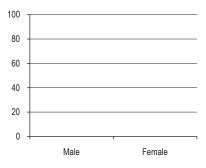
0.7%



Number of children in need receiving ART




% of young people aged 15–24 with multiple partners and who used a condom at last sex



HIV prevalence among female sex workers (%)

100 -	
80 -	
60 -	
40 -	
20 -	
0 -	· · · · ·



Children and AIDS fact sheet: Namibia

Estimated adult HIV prevalence rate	15.3%
Source: UNAIDS, 2008	
PREVENT MOTHER-TO-CHILD TRANSMISSION OF HIV	
Antenatal care coverage Source: DHS, 2006–2007	95%
Estimated number of births per year Source: UN Population Division, 2008	59,000
Estimated number of HIV+ pregnant women Source: UNAIDS/WHO, 2009	8,200 [4,400 – 12,000]*
Number and % of HIV+ pregnant women receiving ARVs for PMTCT 7,474 Source: MOH, 2008	91% [63% - >95%]*
PROVIDE PAEDIATRIC HIV TREATMENT	
Estimated number of children living with HIV Source: UNAIDS, 2008	14,000
Number and % of infants born to HIV+ women receiving cotrimoxazole prophylaxis within 2 months of birth	-
Number and % of infants born to HIV+ women receiving a virological test for HIV diagnosis within 2 months of birth 1,334 Source: MOH, 2008	16%
Estimated number of children in need of ART Source: UNAIDS/WHO, 2009	5,800 [3,100 – 7,800]*
Number and % of children in need receiving ART 7,504 Source: MOH, 2008	>95% [>95%]*

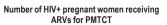
PREVENT INFECTION AMONG ADOLESCENTS AND YOUNG PEOPLE

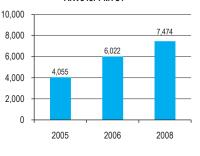
				LOIL	
Estimated HIV prevalence among young people aged 15–24 Source: UNAIDS, 2008	M:	3.4%	F:	10.3%	
HIV prevalence among most-at-risk populations	FSW:	-	IDU:	-	
Knowledge of HIV prevention among young people aged 15–24 Source: DHS, 2006–2007	M:	61.9%	F:	64.9%	
Sex before age 15 among young people aged 15–19 Source: DHS, 2006–2007	M:	19.2%	F:	7.4%	
% of young people aged 15–24 who had sex with more than one partner in the last 12 months Source: DHS, 2006–2007	M:	11.1%	F:	2.2%	
Condom use at last sex among young people aged 15–24 with multiple partners Source: DHS, 2006-2007	M:	82.2%	F:	73.7%	
% of sex workers who used a condom with their most recent client	M:	-	F:	-	
% of IDUs who used sterile equipment at last injection				-	
% of men who used a condom the last time they had sex with a male partner				_	

PROTECT AND SUPPORT CHILDREN AFFECTED BY HIV AND AIDS

Estimated number of children orphaned by all causes Source: UNAIDS, 2008	110,000
Estimated number of children orphaned by AIDS Source: UNAIDS, 2008	66,000
Estimated number of double orphans by all causes Source: UNAIDS, 2008	17,000
Orphan school attendance ratio Source: DHS, 2006–2007	1.00
% of orphans receiving external support Source: DHS, 2006-2007	16.5%

M/F = male/female; FSW = female sex workers; IDU = injecting drug users. Dash (-) means data not available.
* Represents the uncertainty range around the estimates.

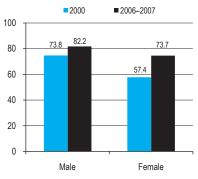





Number of children in need receiving ART

10,000 8,000 6,000 4,000 2,000 0 2006 2007 2008

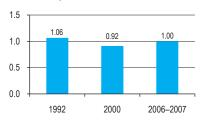
% of young people aged 15–24 with multiple partners and who used a condom at last sex



HIV prevalence among female sex workers (%)



Orphan school attendance ratio



Children and AIDS fact sheet: Nauru

Estimated adult HIV prevalence rate

PREVENT MOTHER-TO-CHILD TRANSMISSION OF HIV		
Antenatal care coverage Source: DHS, 2007	95%	
Estimated number of births per year Source: UN Population Division, 2008	0	
Estimated number of HIV+ pregnant women	-	
Number and % of HIV+ pregnant women receiving ARVs for PMTCT –	-	

PROVIDE PAEDIATRIC HIV TREATMENT

Estimated number of children living with HIV		-
Number and % of infants born to HIV+ women receiving cotrimoxazole prophylaxis within 2 months of birth	-	-
Number and % of infants born to HIV+ women receiving a virological test for HIV diagnosis within 2 months of birth	-	-
Estimated number of children in need of ART		-
Number and % of children in need receiving ART Source: MOH, 2008	0	-

PREVENT INFECTION AMONG ADOLESCENTS AND YOUNG PEOPLE

Estimated HIV prevalence among young people aged 15–24	M:	-	F:	-	
HIV prevalence among most-at-risk populations	FSW:	-	IDU:	-	
Knowledge of HIV prevention among young people aged 15–24	M:	-	F:	-	
Sex before age 15 among young people aged 15–19	M:	-	F:	-	
% of young people aged 15–24 who had sex with more than one partner in the last 12 months	M:	-	F:	-	
Condom use at last sex among young people aged 15–24 with multiple partners	M:	-	F:	-	
% of sex workers who used a condom with their most recent client	M:	-	F:	-	
% of IDUs who used sterile equipment at last injection				-	
% of men who used a condom the last time they had sex with a male partner				-	

PROTECT AND SUPPORT CHILDREN AFFECTED BY HIV AND AIDS

Estimated number of children orphaned by all causes	-
Estimated number of children orphaned by AIDS	-
Estimated number of double orphans by all causes	-
Orphan school attendance ratio	-
% of orphans receiving external support	-

M/F = male/female; FSW = female sex workers; IDU = injecting drug users. Dash (-) means data not available.
* Represents the uncertainty range around the estimates.

800 -	
600 -	
400 -	
200 -	
0 -	· · · · · · · · · · · · · · · · · · ·

Number of HIV+ pregnant women receiving ARVs for PMTCT

_

1,000

Number of children in need receiving ART


1,000	1
800	
600	
400	
200	
0	· · · · · · · · · · · · · · · · · · ·
	2008

% of young people aged 15-24 with multiple partners and who used a condom at last sex

100	1	
80		
60		
40		
20		
0		,1
	Male	Female

HIV prevalence among female sex workers (%)

100 ·	
80 -	
60 ·	
40 -	
20 -	
0 -	· · · · · · · · · · · · · · · · · · ·



Children and AIDS fact sheet: Nepal

Estimated adult HIV prevalence rate	0.5%
Source: UNAIDS, 2008	
PREVENT MOTHER-TO-CHILD TRANSMISSION OF HIV	
Antenatal care coverage Source: DHS, 2006	44%
Estimated number of births per year Source: UN Population Division, 2008	732,000
Estimated number of HIV+ pregnant women Source: UNAIDSIWHO, 2009	1,400 [<1,000 – 2,100]*
Number and % of HIV+ pregnant women receiving ARVs for PMTCT 4 Source: MOH, 2008	7 <u> </u>
PROVIDE PAEDIATRIC HIV TREATMENT	
Estimated number of children living with HIV	-
Number and % of infants born to HIV+ women receiving cotrimoxazole prophylaxis within 2 months of birth 5	7 4%
Source: MOH, 2008	
Number and % of infants born to HIV+ women receiving a virological test for HIV diagnosis within 2 months of birth	
Estimated number of children in need of ART Source: UNAIDS/WHO, 2009	
Number and % of children in need receiving ART 11 Source: MOH, 2008	9 — [10% - 26%]*

PREVENT INFECTION AMONG ADOLESCENTS AND YOUNG PEOPLE

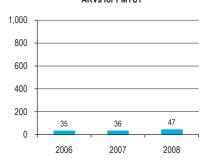
Estimated HIV prevalence among young people aged 15–24 Source: UNAIDS, 2008	M:	0.5%	F:	0.3%	
HIV prevalence among most-at-risk populations Source: UNAIDS, 2008	FSW:	1.7%	IDU:	34.7%	
Knowledge of HIV prevention among young people aged 15–24 Source: DHS, 2006	M:	43.6%	F:	27.6%	
Sex before age 15 among young people aged 15–19 Source: DHS, 2006	M:	3.1%	F:	5.5%	
% of young people aged 15–24 who had sex with more than one partner in the last 12 months Source: DHS, 2006	M:	2.1%	F:	0.1%	
Condom use at last sex among young people aged 15–24 with multiple partners	M:	58.6%	F:	_	
Source: DHS, 2006					
% of sex workers who used a condom with their most recent client Source: UNAIDS, 2008	M:	93%	F:	77%	
% of IDUs who used sterile equipment at last injection Source: UNAIDS, 2008				96%	
% of men who used a condom the last time they had sex with a male partner				74%	

PROTECT AND SUPPORT CHILDREN AFFECTED BY HIV AND AIDS

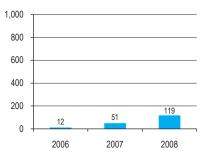
Estimated number of children orphaned by all causes Source: UNAIDS, 2008	990,000
Estimated number of children orphaned by AIDS	-
Estimated number of double orphans by all causes Source: UNAIDS, 2008	95,000
Orphan school attendance ratio	-
% of orphans receiving external support	-

M/F = male/female; FSW = female sex workers; IDU = injecting drug users. Dash (-) means data not available.
* Represents the uncertainty range around the estimates.

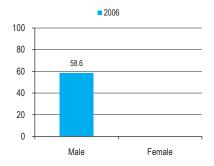
Number of HIV+ pregnant women receiving ARVs for PMTCT



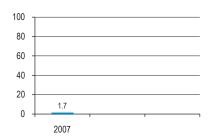
Number of children in need receiving ART




% of young people aged 15–24 with multiple partners and who used a condom at last sex



HIV prevalence among female sex workers (%)



Orphan school attendance ratio



Children and AIDS fact sheet: Nicaragua

Estimated adult HIV prevalence rate		0.2%	
Source: UNAIDS, 2008			
PREVENT MOTHER-TO-CHILD TRANSMISSION OF HIV	/		
Antenatal care coverage Source: DHS, 2006–2007		90%	
Estimated number of births per year Source: UN Population Division, 2008		140,000	
Estimated number of HIV+ pregnant women Source: UNAIDS/WHO, 2009		<100 [<100]*	
Number and % of HIV+ pregnant women receiving ARVs for PMTCT Source: MOH, 2008	53		
PROVIDE PAEDIATRIC HIV TREATMENT			
Estimated number of children living with HIV		-	
Number and % of infants born to HIV+ women receiving cotrimoxazole prophylaxis within 2 months of birth	40		
Source: MOH, 2008	49	>95%	
Number and % of infants born to HIV+ women receiving a virological test for HIV diagnosis within 2 months of birth	_	_	
Estimated number of children in need of ART Source: UNAIDS/WHO, 2009		* [<100]*	
Number and % of children in need receiving ART Source: MOH, 2008	68		


PREVENT INFECTION AMONG ADOLESCENTS AND YOUNG PEOPLE

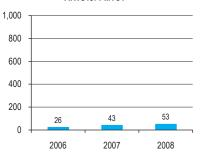
Estimated HIV prevalence among young people aged 15–24 Source: UNAIDS, 2008	M:	0.3%	F:	0.1%
HIV prevalence among most-at-risk populations	FSW:	-	IDU:	-
Knowledge of HIV prevention among young people aged 15–24	M:	-	F:	-
Sex before age 15 among young people aged 15–19 Source: ENDESA, 2006–2007	M:	-	F:	13.0%
% of young people aged 15–24 who had sex with more than one partner in the last 12 months	M:	-	F:	-
Condom use at last sex among young people aged 15–24 with multiple partners	M:	-	F:	-
% of sex workers who used a condom with their most recent client	M:	-	F:	-
% of IDUs who used sterile equipment at last injection				-
% of men who used a condom the last time they had sex with a male partner				-

PROTECT AND SUPPORT CHILDREN AFFECTED BY HIV AND AIDS

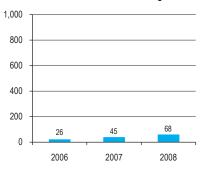
Estimated number of children orphaned by all causes Source: UNAIDS, 2008	110,000	
Estimated number of children orphaned by AIDS	-	
Estimated number of double orphans by all causes Source: UNAIDS, 2008	3,900	
Orphan school attendance ratio	-	
% of orphans receiving external support	-	

M/F = male/female; FSW = female sex workers; IDU = injecting drug users. Dash (-) means data not available.
* Represents the uncertainty range around the estimates.

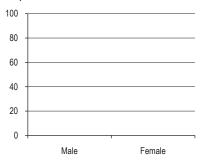





Number of children in need receiving ART




% of young people aged 15–24 with multiple partners and who used a condom at last sex



HIV prevalence among female sex workers (%)





Children and AIDS fact sheet: Niger

Estimated adult HIV prevalence rate		0.8%	
Source: UNAIDS, 2008			
PREVENT MOTHER-TO-CHILD TRANSMISSION OF H	IV		
Antenatal care coverage Source: DHS, 2006		46%	
Estimated number of births per year Source: UN Population Division, 2008		791,000	
Estimated number of HIV+ pregnant women Source: UNAIDSIWHO, 2009		3,700 [1,800 - 6,200]*	
Number and % of HIV+ pregnant women receiving ARVs for PMTCT Source: MOH, 2008	1,183	 [19% – 67%]*	
PROVIDE PAEDIATRIC HIV TREATMENT			
Estimated number of children living with HIV Source: UNAIDS, 2008		3,200	
Number and % of infants born to HIV+ women receiving cotrimoxazole prophylaxis within 2 months of birth Source: MOH, 2008	201	5%	
Number and % of infants born to HIV+ women receiving a virological test for HIV diagnosis within 2 months of birth	_	-	
Estimated number of children in need of ART Source: UNAIDSIWHO, 2009			
Number and % of children in need receiving ART Source: MOH, 2008	140		


PREVENT INFECTION AMONG ADOLESCENTS AND YOUNG PEOPLE

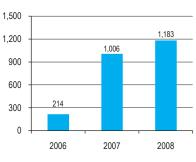
Estimated HIV prevalence among young people aged 15–24 Source: UNAIDS, 2008	M:	0.9%	F:	0.5%	
HIV prevalence among most-at-risk populations Source: UNAIDS, 2008	FSW:	38.4%	IDU:	-	
Knowledge of HIV prevention among young people aged 15–24 Source: DHS, 2006	M:	15.9%	F:	13.4%	
Sex before age 15 among young people aged 15–19 Source: DHS, 2006	M:	5.3%	F:	25.7%	
% of young people aged 15–24 who had sex with more than one partner in the last 12 months _{Source: DHS, 2006}	M:	2.4%	F:	0.4%	
Condom use at last sex among young people aged 15–24 with multiple partners Source: DHS, 2006	M:	41.7%	F:	-	
% of sex workers who used a condom with their most recent client Source: UNAIDS, 2008	M:	-	F:	96%	
% of IDUs who used sterile equipment at last injection				-	
% of men who used a condom the last time they had sex with a male partner				_	

PROTECT AND SUPPORT CHILDREN AFFECTED BY HIV AND AIDS

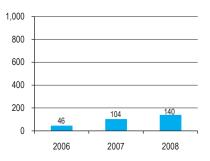
Estimated number of children orphaned by all causes Source: UNAIDS, 2008	570,000
Estimated number of children orphaned by AIDS Source: UNAIDS, 2008	25,000
Estimated number of double orphans by all causes Source: UNAIDS, 2008	43,000
Orphan school attendance ratio Source: DHS, 2006	0.67
% of orphans receiving external support	-

M/F = male/female; FSW = female sex workers; IDU = injecting drug users. Dash (-) means data not available.
* Represents the uncertainty range around the estimates.

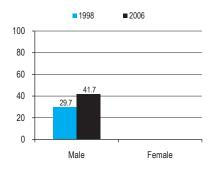




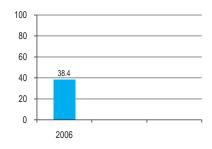
Number of children in need receiving ART

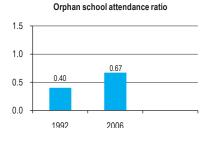


% of young people aged 15–24 with multiple partners and who used a condom at last sex



HIV prevalence among female sex workers (%)





Children and AIDS fact sheet: Nigeria

Estimated adult HIV prevalence rate	3.1%
Source: UNAIDS, 2008	

PREVENT MOTHER-TO-CHILD TRANSMISSION OF	HIV		
Antenatal care coverage Source: DHS, 2008		58%	
Estimated number of births per year Source: UN Population Division, 2008		6,028,000	
Estimated number of HIV+ pregnant women Source: UNAIDSWH0, 2009	[110	210,000 0,000 - 300,000]*	
Number and % of HIV+ pregnant women receiving ARVs for PMTCT Source: MOH, 2008	19,804	10% [7% – 18%]*	

PROVIDE PAEDIATRIC HIV TREATMENT

Estimated number of children living with HIV Source: UNAIDS, 2008		220,000	
Number and % of infants born to HIV+ women receiving cotrimoxazole prophylaxis within 2 months of birth Source: MOH, 2008	5,650	3%	
Number and % of infants born to HIV+ women receiving a virological test for HIV diagnosis within 2 months of birth	-	-	
Estimated number of children in need of ART Source: UNAIDS/WHO, 2009	[57,0	110,000 000 – 160,000]*	
Number and % of children in need receiving ART Source: MOH, 2008	12,565	12% [8% - 22%]*	

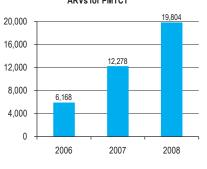
PREVENT INFECTION AMONG ADOLESCENTS AND YOUNG PEOPLE

	• /				
Estimated HIV prevalence among young people aged 15–24 Source: UNAIDS, 2008	M:	0.8%	F:	2.3%	
HIV prevalence among most-at-risk populations Source: UNAIDS, 2008	FSW:	32.7%	IDU:	5.6%	
Knowledge of HIV prevention among young people aged 15–24 Source: DHS, 2003	M:	21.3%	F:	17.8%	
Sex before age 15 among young people aged 15–19 Source: DHS, 2003	M:	7.9%	F:	20.3%	
% of young people aged 15–24 who had sex with more than one partner in the last 12 months Source: DHS, 2003	M:	8.4%	F:	2.2%	
Condom use at last sex among young people aged 15–24 with multiple partners Source: DHS, 2003	M:	38.4%	F:	17.3%	
% of sex workers who used a condom with their most recent client Source: UNAIDS, 2008	M:	-	F:	98%	
% of IDUs who used sterile equipment at last injection Source: UNAIDS, 2008				89%	
% of men who used a condom the last time they had sex with a male partner Source: UNAIDS, 2008				53%	

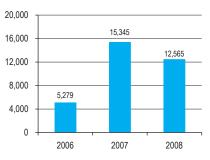
PROTECT AND SUPPORT CHILDREN AFFECTED BY HIV AND AIDS

Est	timated number of children orphaned by all causes Source: UNAIDS, 2008	9,700,000	
Est	timated number of children orphaned by AIDS Source: UNAIDS, 2008	1,200,000	
Est	timated number of double orphans by all causes Source: UNAIDS, 2008	1,700,000	
Or	phan school attendance ratio Source: DHS, 2003	0.64	
%	of orphans receiving external support	-	

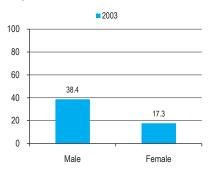
Number of HIV+ pregnant women receiving ARVs for PMTCT



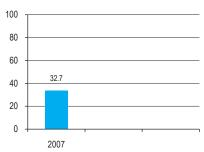
Number of children in need receiving ART



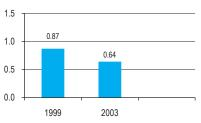
% of young people aged 15-24 with multiple partners and who used a condom at last sex



HIV prevalence among female sex workers (%)



Orphan school attendance ratio



M/F = male/female; FSW = female sex workers; IDU = injecting drug users. Dash (-) means data not available.
* Represents the uncertainty range around the estimates.

Children and AIDS fact sheet: Niue

Estimated adult HIV prevalence rate

PREVENT MOTHER-TO-CHILD TRANSMISSION OF HIV

Antenatal care coverage		-
Estimated number of births per year Source: UN Population Division, 2008		0
Estimated number of HIV+ pregnant women		-
Number and % of HIV+ pregnant women receiving ARVs for PMTCT	-	-

PROVIDE PAEDIATRIC HIV TREATMENT

Estimated number of children living with HIV		-
Number and % of infants born to HIV+ women receiving cotrimoxazole prophylaxis within 2 months of birth	-	_
Number and % of infants born to HIV+ women receiving a virological test for HIV diagnosis within 2 months of birth	-	_
Estimated number of children in need of ART		-
Number and % of children in need receiving ART Source: MOH, 2008	0	-

PREVENT INFECTION AMONG ADOLESCENTS AND YOUNG PEOPLE

Estimated HIV prevalence among young people aged 15–24	M:	-	F:	-
HIV prevalence among most-at-risk populations	FSW:	-	IDU:	-
Knowledge of HIV prevention among young people aged 15-24	M:	-	F:	-
Sex before age 15 among young people aged 15–19	M:	-	F:	-
% of young people aged 15–24 who had sex with more than one partner in the last 12 months	M:	-	F:	-
Condom use at last sex among young people aged 15–24 with multiple partners	M:	_	F:	-
% of sex workers who used a condom with their most recent client	M:	-	F:	-
% of IDUs who used sterile equipment at last injection				-
% of men who used a condom the last time they had sex with a male partner				_

PROTECT AND SUPPORT CHILDREN AFFECTED BY HIV AND AIDS

Estimated number of children orphaned by all causes	-
Estimated number of children orphaned by AIDS	-
Estimated number of double orphans by all causes	-
Orphan school attendance ratio	-
% of orphans receiving external support	-

M/F = male/female; FSW = female sex workers; IDU = injecting drug users. Dash (-) means data not available. * Represents the uncertainty range around the estimates.

Rev. December 2009

Number of HIV+ pregnant women receiving ARVs for PMTCT

_

1,000	
800	
600	
400	
200	
0	


Number of children in need receiving ART


1,000	
800	+
600	
600	
400	
200	
0	+ · · · ·
	2008

% of young people aged 15–24 with multiple partners and who used a condom at last sex

100	1	
80		
60		
40		
20		
0		ı
	Male	Female

HIV prevalence among female sex workers (%)





Children and AIDS fact sheet: Occupied Palestinian Territory

_

Estimated adult HIV prevalence rate

.

PREVENT MOTHER-TO-CHILD TRANSMISSION OF HIV

Antenatal care coverage Source: FHS. 2006		99%
Estimated number of births per year Source: UN Population Division, 2008		148,000
Estimated number of HIV+ pregnant women		-
Number and $\%$ of HIV+ pregnant women receiving ARVs for PMTCT	-	-

PROVIDE PAEDIATRIC HIV TREATMENT . e. e.

......

e . 1. 11. 1

Estimated number of children living with HIV		-	
Number and % of infants born to HIV+ women receiving cotrimoxazole prophylaxis within 2 months of birth	-	-	
Number and % of infants born to HIV+ women receiving a virological test for HIV diagnosis within 2 months of birth	-	-	
Estimated number of children in need of ART		-	
Number and % of children in need receiving ART	-	-	

PREVENT INFECTION AMONG ADOLESCENTS AND YOUNG PEOPLE

Estimated HIV prevalence among young people aged 15–24	M:	-	F:	-	
HIV prevalence among most-at-risk populations	FSW:	-	IDU:	-	
Knowledge of HIV prevention among young people aged 15–24	M:	-	F:	-	
Sex before age 15 among young people aged 15–19	M:	-	F:	-	
% of young people aged 15–24 who had sex with more than one partner in the last 12 months	M:	-	F:	-	
Condom use at last sex among young people aged 15–24 with multiple partners	M:	_	F:	-	
% of sex workers who used a condom with their most recent client	M:	-	F:	-	
% of IDUs who used sterile equipment at last injection				-	
% of men who used a condom the last time they had sex with a male partner				-	

PROTECT AND SUPPORT CHILDREN AFFECTED BY HIV AND AIDS

Estimated number of children orphaned by all causes	-
Estimated number of children orphaned by AIDS	-
Estimated number of double orphans by all causes	-
Orphan school attendance ratio	-
% of orphans receiving external support	-

M/F = male/female; FSW = female sex workers; IDU = injecting drug users. Dash (-) means data not available. * Represents the uncertainty range around the estimates.

Number of HIV+ pregnant women receiving ARVs for PMTCT 1,000 800 600 400 200 0

Number of children in need receiving ART

1


,000,	1
800	
600	
000	
400	
400	
000	
200	
0	+

% of young people aged 15-24 with multiple partners and who used a condom at last sex

100	1	
80		
60		
40		
20		
0		ı
	Male	Female

HIV prevalence among female sex workers (%)

100 -	
80 -	
60 -	
40 -	
20 -	
0 -	· · · · · ·



Estimated adult HIV prevalence rate

PREVENT MOTHER-TO-CHILD TRANSMISSION OF HIV

Antenatal care coverage		-	
Estimated number of births per year Source: UN Population Division, 2008		61,000	
Estimated number of HIV+ pregnant women Source: UNAIDS/WHO, 2009		<100 [<100]*	
Number and % of HIV+ pregnant women receiving ARVs for PMTCT Source: MOH, 2008	4		
PROVIDE PAEDIATRIC HIV TREATMENT			
Estimated number of children living with HIV		-	
Number and % of infants born to HIV+ women receiving cotrimoxazole prophylaxis within 2 months of birth Source: MOH, 2008	4	21%	
Number and % of infants born to HIV+ women receiving a virological test for HIV diagnosis within 2 months of birth Source: MOH, 2008	4	21%	
Estimated number of children in need of ART Source: UNAIDS/WHO, 2009		<100 [<100]*	
Number and % of children in need receiving ART Source: MOH, 2008	30	_ [>95%]*	

PREVENT INFECTION AMONG ADOLESCENTS AND YOUNG PEOPLE

Estimated HIV prevalence among young people aged 15–24	M:	-	F:	-	
HIV prevalence among most-at-risk populations	FSW:	-	IDU:	-	
Knowledge of HIV prevention among young people aged 15–24	M:	-	F:	-	
Sex before age 15 among young people aged 15–19	M:	-	F:	-	
% of young people aged 15–24 who had sex with more than one partner in the last 12 months	M:	-	F:	-	
Condom use at last sex among young people aged 15–24 with multiple partners	M:	-	F:	-	
% of sex workers who used a condom with their most recent client	M:	-	F:	-	
% of IDUs who used sterile equipment at last injection				-	
% of men who used a condom the last time they had sex with a male partner				-	

PROTECT AND SUPPORT CHILDREN AFFECTED BY HIV AND AIDS

Estimated number of children orphaned by all causes	-
Estimated number of children orphaned by AIDS	-
Estimated number of double orphans by all causes	-
Orphan school attendance ratio	-
% of orphans receiving external support	_

M/F = male/female; FSW = female sex workers; IDU = injecting drug users. Dash (-) means data not available. * Represents the uncertainty range around the estimates.

Rev. December 2009

 Number of HIV+ pregnant women receiving ARVs for PMTCT

 1,000

 800

 600

 400

 200

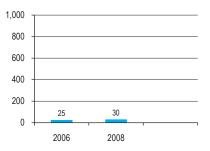
 0

 4

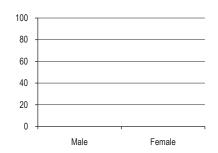
 2008

_

Number of children in need receiving ART




% of young people aged 15–24 with multiple partners and who used a condom at last sex



HIV prevalence among female sex workers (%)

100 -	
80 -	
60 -	
40 -	
20 -	
0 -	· · · · · · · · · · · · · · · · · · ·



Children and AIDS fact sheet: Pakistan

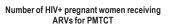
Estimated adult HIV prevalence rate		0.1%	
Source: UNAIDS, 2008			
PREVENT MOTHER-TO-CHILD TRANSMISSION OF HIV			
Antenatal care coverage Source: DHS, 2006–2007		61%	
Estimated number of births per year Source: UN Population Division, 2008		5,337,000	
Estimated number of HIV+ pregnant women Source: UNAIDS/WHO, 2009		1,800 [<1,000 – 3,700]*	
Number and % of HIV+ pregnant women receiving ARVs for PMTCT Source: MOH, 2008	14	* [<1% – 2%]*	
PROVIDE PAEDIATRIC HIV TREATMENT			
Estimated number of children living with HIV		-	
Number and % of infants born to HIV+ women receiving cotrimoxazole prophylaxis within 2 months of birth Source: MOH, 2008	1	0%	
Number and % of infants born to HIV+ women receiving a virological test for HIV diagnosis within 2 months of birth	_	-	
Estimated number of children in need of ART Source: UNAIDS/WHO, 2009		<1,000 [<500 – 1,400]*	
Number and % of children in need receiving ART Source: MOH, 2008	38	_ [3% – 12%]*	

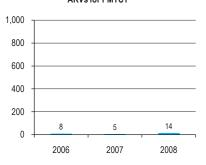
PREVENT INFECTION AMONG ADOLESCENTS AND YOUNG PEOPLE

Estimated HIV prevalence among young people aged 15–24 Source: UNAIDS, 2008	M:	0.1%	F:	0.1%	
HIV prevalence among most-at-risk populations Source: UNAIDS, 2008	FSW:	0.9%	IDU:	-	
Knowledge of HIV prevention among young people aged 15–24 Source: DHS, 2006-2007	M:	-	F:	3.4%	
Sex before age 15 among young people aged 15–19	M:	-	F:	-	
% of young people aged 15–24 who had sex with more than one partner in the last 12 months	M:	-	F:	-	
Condom use at last sex among young people aged 15–24 with multiple partners	M:	-	F:	-	
% of sex workers who used a condom with their most recent client Source: UNAIDS, 2008	M:	21%	F:	45%	
% of IDUs who used sterile equipment at last injection				-	
% of men who used a condom the last time they had sex with a male partner Source: UNAIDS, 2008				24%	
PROTECT AND SUPPORT CHILDREN AFFEC	TED B		AND	AIDS	

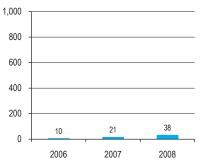
Estimated number of children orphaned by all causes Source: UNAIDS, 2008	3,900,000
Estimated number of children orphaned by AIDS	-
Estimated number of double orphans by all causes Source: UNAIDS, 2008	200,000
Orphan school attendance ratio	-
% of orphans receiving external support	-

M/F = male/female; FSW = female sex workers; IDU = injecting drug users. Dash (-) means data not available.
* Represents the uncertainty range around the estimates.

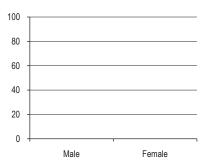


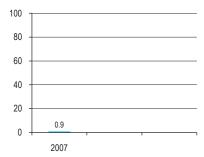


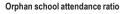
Number of children in need receiving ART



% of young people aged 15–24 with multiple partners and who used a condom at last sex









Estimated adult HIV prevalence rate

PREVENT MOTHER-TO-CHILD TRANSMISSION OF HIV

Antenatal care coverage	-
Estimated number of births per year Source: UN Population Division, 2008	0
Estimated number of HIV+ pregnant women	-
Number and % of HIV+ pregnant women receiving ARVs for PMTCT –	-

PROVIDE PAEDIATRIC HIV TREATMENT

Estimated number of children living with HIV		-
Number and % of infants born to HIV+ women receiving cotrimoxazole prophylaxis within 2 months of birth	-	-
Number and % of infants born to HIV+ women receiving a virological test for HIV diagnosis within 2 months of birth	-	-
Estimated number of children in need of ART		-
Number and % of children in need receiving ART Source: MOH, 2008	0	-

PREVENT INFECTION AMONG ADOLESCENTS AND YOUNG PEOPLE

Estimated HIV prevalence among young people aged 15–24	M:	-	F:	-	
HIV prevalence among most-at-risk populations	FSW:	-	IDU:	-	
Knowledge of HIV prevention among young people aged 15–24	M:	-	F:	-	
Sex before age 15 among young people aged 15–19	M:	-	F:	-	
% of young people aged 15–24 who had sex with more than one partner in the last 12 months	M:	-	F:	-	
Condom use at last sex among young people aged 15–24 with multiple partners	M:	-	F:	-	
% of sex workers who used a condom with their most recent client	M:	-	F:	-	
% of IDUs who used sterile equipment at last injection				-	
% of men who used a condom the last time they had sex with a male partner				-	

PROTECT AND SUPPORT CHILDREN AFFECTED BY HIV AND AIDS

Estimated number of children orphaned by all causes	-
Estimated number of children orphaned by AIDS	-
Estimated number of double orphans by all causes	-
Orphan school attendance ratio	-
% of orphans receiving external support	-

M/F = male/female; FSW = female sex workers; IDU = injecting drug users. Dash (-) means data not available. * Represents the uncertainty range around the estimates.

Rev. December 2009

1,000	1
800	
600	
400	
200	
0	· · · · · · · · · · · · · · · · · · ·

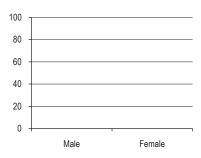
Number of HIV+ pregnant women receiving ARVs for PMTCT

_

Number of children in need receiving ART


1,000	1	
800		
600	-	
400		
200	-	
0		ı
	2007 2008	}

% of young people aged 15–24 with multiple partners and who used a condom at last sex



HIV prevalence among female sex workers (%)

100 ·	
80 ·	
60 ·	
40 ·	
20 -	
0 -	· · · · · ·



Children and AIDS fact sheet: Panama

Estimated adult HIV prevalence rate	1.0%
Source: UNAIDS, 2008	

PREVENT MOTHER-TO-CHILD TRANSMISSION OF HIV

Antenatal care coverage		-	
Estimated number of births per year Source: UN Population Division, 2008		70,000	
Estimated number of HIV+ pregnant women Source: UNAIDS/WHO, 2009		<500 [<100 - <1,000]*	
Number and % of HIV+ pregnant women receiving ARVs for PMTCT Source: MOH, 2007	71		
PROVIDE PAEDIATRIC HIV TREATMENT			
Estimated number of children living with HIV		-	
Number and % of infants born to HIV+ women receiving cotrimoxazole prophylaxis within 2 months of birth Source: MOH, 2008	62	28%	
Number and % of infants born to HIV+ women receiving a virological test for HIV diagnosis within 2 months of birth	_	_	
Estimated number of children in need of ART Source: UNAIDS/WHO, 2009		<200 [<100 - <500]*	

PREVENT INFECTION AMONG ADOLESCENTS AND YOUNG PEOPLE

267

[90% - >95%]*

Number and % of children in need receiving ART

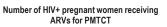
Source: MOH, 2008

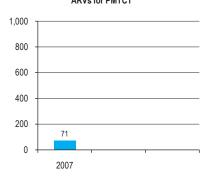
Estimated HIV prevalence among young people aged 15–24 Source: UNAIDS, 2008	M:	1.1%	F:	0.6%	
HIV prevalence among most-at-risk populations	FSW:	-	IDU:	-	
Knowledge of HIV prevention among young people aged 15–24	M:	-	F:	-	
Sex before age 15 among young people aged 15–19	M:	-	F:	-	
% of young people aged 15–24 who had sex with more than one partner in the last 12 months	M:	-	F:	-	
Condom use at last sex among young people aged 15–24 with multiple partners	M:	-	F:	-	
% of sex workers who used a condom with their most recent client Source: UNAIDS, 2008	M:	64%	F:	84%	
% of IDUs who used sterile equipment at last injection				-	
% of men who used a condom the last time they had sex with a male partner _{Source: UNAIDS, 2008}				86%	

PROTECT AND SUPPORT CHILDREN AFFECTED BY HIV AND AIDS

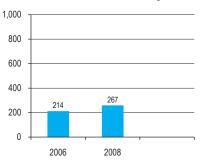
Estimated number of children orphaned by all causes Source: UNAIDS, 2008	48,000	
Estimated number of children orphaned by AIDS	-	
Estimated number of double orphans by all causes Source: UNAIDS, 2008	1,200	
Orphan school attendance ratio	-	
% of orphans receiving external support	-	

M/F = male/female; FSW = female sex workers; IDU = injecting drug users. Dash (-) means data not available.
* Represents the uncertainty range around the estimates.

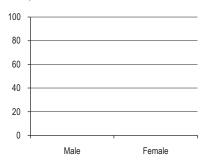




Number of children in need receiving ART




% of young people aged 15-4 with multiple partners and who used a condom at last sex



HIV prevalence among female sex workers (%)





Children and AIDS fact sheet: Papua New Guinea

Estimated adult HIV prevalence rate	1.5%
Source: UNAIDS, 2008	

PREVENT MOTHER-TO-CHILD TRANSMISSION OF HIV				
	Antenatal care coverage Source: DHS, 2006		79%	
	Estimated number of births per year Source: UN Population Division, 2008		207,000	
	Estimated number of HIV+ pregnant women Source: UNAIDS/WHO, 2009		1,900 [<1,000 – 2,900]*	
	Number and % of HIV+ pregnant women receiving ARVs for PMTCT Source: MOH, 2008	257	13% [9% - 28%]*	
	PROVIDE PAEDIATRIC HIV TREATMENT			
	Estimated number of children living with HIV Source: UNAIDS, 2008		1,100	
	Number and % of infants born to HIV+ women receiving cotrimoxazole prophylaxis within 2 months of birth Source: MOH, 2008	99	5%	
	Number and % of infants born to HIV+ women receiving a virological test for HIV diagnosis within 2 months of birth Source: MOH, 2008	0	0%	
	Estimated number of children in need of ART Source: UNAIDSIWHO, 2009		<1,000 [<1,000 - 1,500]*	
	Number and % of children in need receiving ART Source: MOH, 2008	329	33% [22% - 61%]*	

PREVENT INFECTION AMONG ADOLESCENTS AND YOUNG PEOPLE

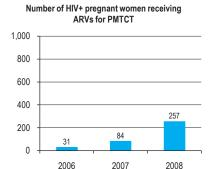
	• /				-
Estimated HIV prevalence among young people aged 15–24 Source: UNAIDS, 2008	M:	0.6%	F:	0.7%	
HIV prevalence among most-at-risk populations	FSW:	-	IDU:	-	
Knowledge of HIV prevention among young people aged 15-24	M:	-	F:	-	
Sex before age 15 among young people aged 15–19 Source: DHS, 2006	M:	3.5%	F:	4.2%	
% of young people aged 15–24 who had sex with more than one partner in the last 12 months	M:	_	F:	-	
Condom use at last sex among young people aged 15–24 with multiple partners	M:	-	F:	-	
% of sex workers who used a condom with their most recent client Source: UNAIDS, 2008	M:	-	F:	94%	
% of IDUs who used sterile equipment at last injection				-	
% of men who used a condom the last time they had sex with a male partner Source: UNAIDS, 2008				88%	

PROTECT AND SUPPORT CHILDREN AFFECTED BY HIV AND AIDS

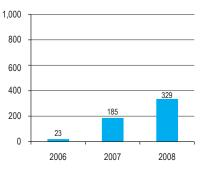
Estimated number of children orphaned by all causes Source: UNAIDS, 2008	330,000	
Estimated number of children orphaned by AIDS	-	
Estimated number of double orphans by all causes Source: UNAIDS, 2008	38,000	
Orphan school attendance ratio	-	
% of orphans receiving external support	-	

M/F = male/female; FSW = female sex workers; IDU = injecting drug users. Dash (–) means data not available. * Represents the uncertainty range around the estimates.

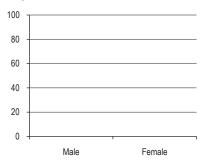
Rev. December 2009



Number of children in need receiving ART



% of young people aged 15–24 with multiple partners and who used a condom at last sex



HIV prevalence among female sex workers (%)



Orphan school attendance ratio 1.5 1.0 0.5 0.0

Children and AIDS fact sheet: Paraguay

Children and AIDS fact sheet. Paraguay		
Estimated adult HIV prevalence rate	0.6%	
Source: UNAIDS, 2008		_
PREVENT MOTHER-TO-CHILD TRANSMISSION OF HIV Antenatal care coverage Source: Encuesta Nacional de Demografía y Salud Sexual y Reproductiva, 2008	96%	
Estimated number of births per year Source: UN Population Division, 2008	154,000	
Estimated number of HIV+ pregnant women Source: UNAIDS/WHO, 2009	<500 [<200 - <1,000]*	
Number and % of HIV+ pregnant women receiving ARVs for PMTCT 156 Source: MOH, 2008	_ [29% – >95%]*	
PROVIDE PAEDIATRIC HIV TREATMENT Estimated number of children living with HIV	-	
Number and % of infants born to HIV+ women receiving cotrimoxazole prophylaxis within 2 months of birth 121 Source: MOH, 2008	38%	
Number and % of infants born to HIV+ women receiving a virological test for HIV diagnosis within 2 months of birth 2 Source: MOH, 2008	1%	
Estimated number of children in need of ART Source: UNAIDS/WHO, 2009	<200 [<100 - <200]*	
Number and % of children in need receiving ART 130 Source: MOH, 2008		

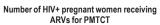
PREVENT INFECTION AMONG ADOLESCENTS AND YOUNG PEOPLE

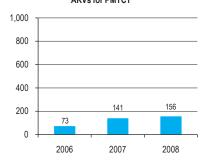
Estimated HIV prevalence among young people aged 15–24 Source: UNAIDS, 2008	M:	0.7%	F:	0.3%	
HIV prevalence among most-at-risk populations Source: UNAIDS, 2008	FSW:	4.3%	IDU:	9.1%	
Knowledge of HIV prevention among young people aged 15–24	M:	-	F:	-	
Sex before age 15 among young people aged 15–19 Source: Encuesta Nacional de Demografia y Salud Sexual y Reproductiva, 2008	M:	-	F:	7.3%	
% of young people aged 15–24 who had sex with more than one partner in the last 12 months Source: Encuesta Nacional de Demografia y Salud Sexual y Reproductiva, 2008	M:	-	F:	7.1%	
Condom use at last sex among young people aged 15–24 with multiple partners Source: Encuesta Nacional de Demografía y Salud Sexual y Reproductiva, 2008	M:	_	F:	51.3%	
% of sex workers who used a condom with their most recent client Source: UNAIDS, 2008	M:	71%	F:	78%	
% of IDUs who used sterile equipment at last injection Source: UNAIDS, 2008				80%	
% of men who used a condom the last time they had sex with a male partner				_	

PROTECT AND SUPPORT CHILDREN AFFECTED BY HIV AND AIDS

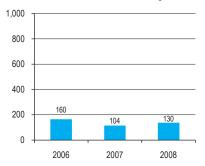
Estimated number of children orphaned by all causes Source: UNAIDS, 2008	130,000
Estimated number of children orphaned by AIDS	-
Estimated number of double orphans by all causes Source: UNAIDS, 2008	5,100
Orphan school attendance ratio	-
% of orphans receiving external support	-

M/F = male/female; FSW = female sex workers; IDU = injecting drug users. Dash (-) means data not available.
* Represents the uncertainty range around the estimates.

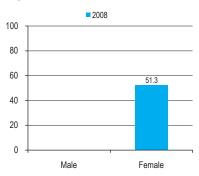


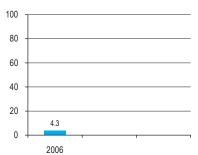


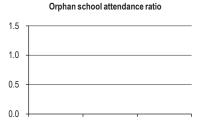
Number of children in need receiving ART



% of young people aged 15–24 with multiple partners and who used a condom at last sex







Children and AIDS fact sheet: Peru

_	Estimated adult HIV prevalence rate Source: UNAIDS, 2008		0.5%	_
	PREVENT MOTHER-TO-CHILD TRANSMISSION OF HI Antenatal care coverage Source: DHS. 2004-2006	v	91%	
	Estimated number of births per year Source: UN Population Division, 2008		609,000	
	Estimated number of HIV+ pregnant women Source: UNAIDS/WHO, 2009		<1,000 [<500 – 1,600]*	
	Number and % of HIV+ pregnant women receiving ARVs for PMTCT Source: MOH, 2008	477	* [29% - >95%]*	
	PROVIDE PAEDIATRIC HIV TREATMENT Estimated number of children living with HIV		-	
	Number and % of infants born to HIV+ women receiving cotrimoxazole prophylaxis within 2 months of birth	-	-	
	Number and % of infants born to HIV+ women receiving a virological test for HIV diagnosis within 2 months of birth	-	-	
	Estimated number of children in need of ART Source: UNAIDS/WHO, 2009		<500 [<200 - <1,000]*	
	Number and % of children in need receiving ART Source: MOH, 2008	426		

PREVENT INFECTION AMONG ADOLESCENTS AND YOUNG PEOPLE

The rent in concise abole open					-
Estimated HIV prevalence among young people aged 15–24 Source: UNAIDS, 2008	M:	0.5%	F:	0.3%	
HIV prevalence among most-at-risk populations Source: UNAIDS, 2008	FSW:	0.5%	IDU:	-	
Knowledge of HIV prevention among young people aged 15–24 Source: DHS, 2007	M:	-	F:	18.7%	
Sex before age 15 among young people aged 15–19 Source: DHS, 2007	M:	-	F:	4.8%	
% of young people aged 15–24 who had sex with more than one partner in the last 12 months Source: DHS, 2007	M:	-	F:	1.4%	
Condom use at last sex among young people aged 15–24 with multiple partners Source: DHS, 2007	M:	-	F:	38.0%	
% of sex workers who used a condom with their most recent client Source: UNAIDS, 2008	M:	42%	F:	96%	
% of IDUs who used sterile equipment at last injection				-	
% of men who used a condom the last time they had sex with a male partner Source: UNAIDS, 2008				47%	
PROTECT AND SUPPORT CHILDREN AFFEC	TED B			AIDS	

Estimated number of children orphaned by all causes Source: UNAIDS, 2008	570,000
Estimated number of children orphaned by AIDS	-
Estimated number of double orphans by all causes Source: UNAIDS, 2008	25,000
Orphan school attendance ratio	-
% of orphans receiving external support	-

M/F = male/female; FSW = female sex workers; IDU = injecting drug users. Dash (-) means data not available.
* Represents the uncertainty range around the estimates.

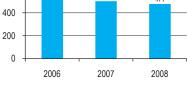
Rev.	December	2009

560 502 477

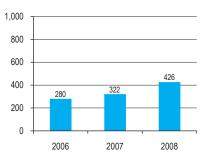
Number of HIV+ pregnant women receiving ARVs for PMTCT

1,000 800

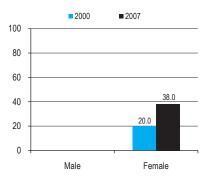
600

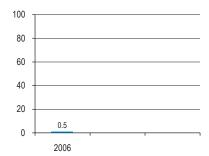


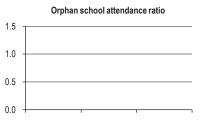
Number of children in need receiving ART



% of young people aged 15–24 with multiple partners and who used a condom at last sex







Children and AIDS fact sheet: Philippines

Estimated adult HIV prevalence rate

PREVENT MOTHER-TO-CHILD TRANSMISSION OF HIV

Antenatal care coverage Source: DHS, 2008		91%	
Estimated number of births per year Source: UN Population Division, 2008		2,236,000	
Estimated number of HIV+ pregnant women Source: UNAIDS/WHO, 2009		<200 [<100 - <500]*	
Number and % of HIV+ pregnant women receiving ARVs for PMTCT Source: MOH, 2008	1	 [<1% –1%]*	
PROVIDE PAEDIATRIC HIV TREATMENT			
Estimated number of children living with HIV		-	
Number and % of infants born to HIV+ women receiving cotrimoxazole prophylaxis within 2 months of birth Source: MOH, 2008	1	1%	
Number and % of infants born to HIV+ women receiving a virological test for HIV diagnosis within 2 months of birth	-	-	
Estimated number of children in need of ART Source: UNAIDS/WHO, 2009		<100 [<100 - <200]*	
Number and % of children in need receiving ART Source: MOH, 2008	11	* [8% – 31%]*	

PREVENT INFECTION AMONG ADOLESCENTS AND YOUNG PEOPLE

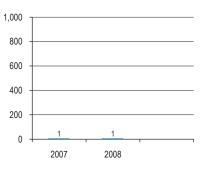
Estimated HIV prevalence among young people aged 15–24	M:	-	F:	-	
HIV prevalence among most-at-risk populations Source: UNAIDS, 2008	FSW:	0.1%	IDU:	0.1%	
Knowledge of HIV prevention among young people aged 15–24 Source: DHS, 2003	M:	17.6%	F:	11.8%	
Sex before age 15 among young people aged 15–19 Source: DHS, 2003	M:	2.8%	F:	1.4%	
% of young people aged 15–24 who had sex with more than one partner in the last 12 months Source: DHS, 2003	M:	6.2%	F:	-	
Condom use at last sex among young people aged 15–24 with multiple partners Source: DHS, 2003	M:	30.2%	F:	-	
% of sex workers who used a condom with their most recent client Source: UNAIDS, 2008	M:	50%	F:	65%	
% of IDUs who used sterile equipment at last injection Source: UNAIDS, 2008				48%	
% of men who used a condom the last time they had sex with a male partner Source: UNAIDS, 2008				32%	

PROTECT AND SUPPORT CHILDREN AFFECTED BY HIV AND AIDS

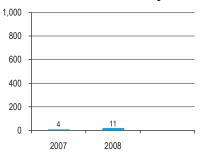
Estimated number of children orphaned by all causes Source: UNAIDS, 2008	1,800,000
Estimated number of children orphaned by AIDS	-
Estimated number of double orphans by all causes Source: UNAIDS, 2008	81,000
Orphan school attendance ratio	-
% of orphans receiving external support	-

M/F = male/female; FSW = female sex workers; IDU = injecting drug users. Dash (-) means data not available. * Represents the uncertainty range around the estimates. Number of HIV+ pregnant women receiving ARVs for PMTCT

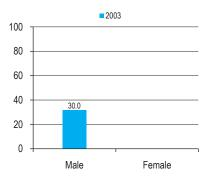
_



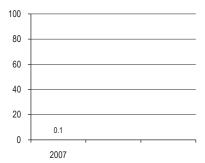
Number of children in need receiving ART




% of young people aged 15–24 with multiple partners and who used a condom at last sex



HIV prevalence among female sex workers (%)





Children and AIDS fact sheet: Qatar

Estimated adult HIV prevalence rate

PREVENT MOTHER-TO-CHILD TRANSMISSION OF HIV

Antenatal care coverage		-
Estimated number of births per year Source: UN Population Division, 2008		15,000
Estimated number of HIV+ pregnant women		-
Number and % of HIV+ pregnant women receiving ARVs for PMTCT	-	-

PROVIDE PAEDIATRIC HIV TREATMENT

Estimated number of children living with HIV		-
Number and % of infants born to HIV+ women receiving cotrimoxazole prophylaxis within 2 months of birth	-	-
Number and % of infants born to HIV+ women receiving a virological test for HIV diagnosis within 2 months of birth	-	-
Estimated number of children in need of ART		-
Number and % of children in need receiving ART	-	-

PREVENT INFECTION AMONG ADOLESCENTS AND YOUNG PEOPLE

Estimated HIV prevalence among young people aged 15–24	M:	-	F:	-	
HIV prevalence among most-at-risk populations	FSW:	-	IDU:	-	
Knowledge of HIV prevention among young people aged 15–24	M:	-	F:	-	
Sex before age 15 among young people aged 15–19	M:	-	F:	-	
% of young people aged 15–24 who had sex with more than one partner in the last 12 months	M:	_	F:	-	
Condom use at last sex among young people aged 15–24 with multiple partners	M:	_	F:	-	
% of sex workers who used a condom with their most recent client	M:	-	F:	-	
% of IDUs who used sterile equipment at last injection				-	
% of men who used a condom the last time they had sex with a male partner				-	
			A NUD	IDO	

PROTECT AND SUPPORT CHILDREN AFFECTED BY HIV AND AIDS

Estimated number of children orphaned by all causes	-
Estimated number of children orphaned by AIDS	-
Estimated number of double orphans by all causes	-
Orphan school attendance ratio	-
% of orphans receiving external support	-

M/F = male/female; FSW = female sex workers; IDU = injecting drug users. Dash (-) means data not available. * Represents the uncertainty range around the estimates.

1,000	
800	
600	
400	
200	
0	· · · · · · · · · · · · · · · · · · ·

Number of HIV+ pregnant women receiving ARVs for PMTCT

_

Number of children in need receiving ART

1,000	1
800	
600	
400	
200	
0	ļ,

% of young people aged 15-24 with multiple partners and who used a condom at last sex

100	1	
80		
60		
40		
20		
0		· · · · · · · · · · · · · · · · · · ·
	Male	Female

HIV prevalence among female sex workers (%)

100 -	
80 -	
60 -	
40 -	
20 -	
0 -	

Orphan school attendance ratio

1.5

1.0

0.5

Children and AIDS fact sheet: Republic of the Congo

Estimated adult HIV prevalence rate	3.5%
Source: UNAIDS, 2008	

PREVENT MOTHER-TO-CHILD TRANSMISSION OF H Antenatal care coverage Source: DHS, 2005	١V	86%	
Estimated number of births per year Source: UN Population Division, 2008		125,000	
Estimated number of HIV+ pregnant women Source: UNAIDS/WHO, 2009		4,300 [2,200 – 6,300]*	
Number and % of HIV+ pregnant women receiving ARVs for PMTCT Source: MOH, 2008	438	10% [7% – 20%]*	
PROVIDE PAEDIATRIC HIV TREATMENT			
Estimated number of children living with HIV Source: UNAIDS, 2008		6,600	
Number and % of infants born to HIV+ women receiving cotrimoxazole prophylaxis within 2 months of birth	-	-	
Number and % of infants born to HIV+ women receiving a virological test for HIV diagnosis within 2 months of birth	-	-	
Estimated number of children in need of ART Source: UNAIDS/WHO, 2009		2,300 [1,100 – 3,500]*	

PREVENT INFECTION AMONG ADOLESCENTS AND YOUNG PEOPLE

488

21%

[14% – 44%]*

Number and % of children in need receiving ART

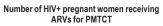
Source: MOH, 2008

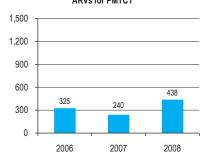
FREVENT INFECTION AMONG ADDLESCENT	JAN			COPL	
Estimated HIV prevalence among young people aged 15–24 Source: UNAIDS, 2008	M:	0.8%	F:	2.3%	
HIV prevalence among most-at-risk populations	FSW:	-	IDU:	-	
Knowledge of HIV prevention among young people aged 15–24 Source: DHS, 2005	M:	35.3%	F:	25.6%	
Sex before age 15 among young people aged 15–19 Source: DHS, 2005	M:	25.3%	F:	23.5%	
% of young people aged 15–24 who had sex with more than one partner in the last 12 months Source: DHS, 2005	M:	19.9%	F:	9.8%	
Condom use at last sex among young people aged 15–24 with multiple partners Source: DHS, 2005	M:	36.5%	F:	22.2%	
% of sex workers who used a condom with their most recent client	M:	-	F:	-	
% of IDUs who used sterile equipment at last injection				-	
% of men who used a condom the last time they had sex with a male partner				23%	
Source: UNAIDS, 2008					

PROTECT AND SUPPORT CHILDREN AFFECTED BY HIV AND AIDS

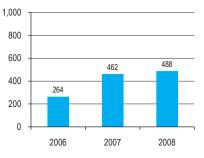
Estimated number of children orphaned by all causes Source: UNAIDS, 2008	210,000
Estimated number of children orphaned by AIDS Source: UNAIDS, 2008	69,000
Estimated number of double orphans by all causes Source: UNAIDS, 2008	31,000
Orphan school attendance ratio Source: DHS, 2005	0.88
% of orphans receiving external support	-

M/F = male/female; FSW = female sex workers; IDU = injecting drug users. Dash (-) means data not available.
* Represents the uncertainty range around the estimates.

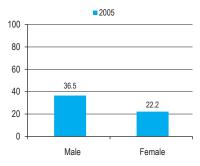




Number of children in need receiving ART



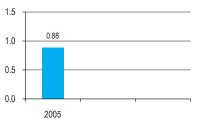
% of young people aged 15–24 with multiple partners and who used a condom at last sex



HIV prevalence among female sex workers (%)



Orphan school attendance ratio



Rev. December 2009

Children and AIDS fact sheet: Republic of Korea

Estimated adult HIV prevalence rate				<0.1%	
Source: UNAIDS, 2008					Number of HIV+ pregnant women receiving
PREVENT MOTHER-TO-CHILD TRANSMISS	ON OF	HIV			ARVs for PMTCT
Antenatal care coverage				-	1,000
Fatimated symbols of bittle new year			45	-0.000	800
Estimated number of births per year Source: UN Population Division, 2008			45	52,000	600
Estimated number of HIV+ pregnant women				_	000
					400
Number and % of HIV+ pregnant women receiving ARVs for PMTCT		-		-	200
					0
PROVIDE PAEDIATRIC HIV TREATMENT					· · · · ·
Estimated number of children living with HIV				-	Number of children in need receiving ART
Number and % of infants born to HIV+ women receiving cotrimoxazole	;				1,000
prophylaxis within 2 months of birth		-		-	
					800
Number and % of infants born to HIV+ women receiving a virological test for HIV diagnosis within 2 months of birth					600
		_		-	400
Estimated number of children in need of ART				-	
					200
Number and % of children in need receiving ART		-		-	0
PREVENT INFECTION AMONG ADOLESCEN) YOU <0.1%		EOPLE <0.1%	% of young people aged 15–24 with multiple
Estimated HIV prevalence among young people aged 15–24 Source: UNAIDS, 2008	IVI.	<0.1%	F. 1	SU.1%	partners and who used a condom at last sex
HIV prevalence among most-at-risk populations	FSW:	-	IDU:	_	100
					80
Knowledge of HIV prevention among young people aged 15–24	M:	-	F:	-	
Sex before age 15 among young people aged 15-19	M:	_	F:	_	60
					40
% of young people aged 15–24 who had sex with more than one					20

Condom use at last sex among young people aged 15-24 with multiple partners

partner in the last 12 months

% of sex workers who used a condom with their most recent client M: % of IDUs who used sterile equipment at last injection

% of men who used a condom the last time they had sex with a male partner

PROTECT AND SUPPORT CHILDREN AFFECTED BY HIV AND AIDS

Estimated number of children orphaned by all causes Source: UNAIDS, 2008	360,000
Estimated number of children orphaned by AIDS	-
Estimated number of double orphans by all causes Source: UNAIDS, 2008	3,900
Orphan school attendance ratio	-
% of orphans receiving external support	-

M/F = male/female; FSW = female sex workers; IDU = injecting drug users. Dash (-) means data not available.
* Represents the uncertainty range around the estimates.

Rev. December 2009

	ARVS for PMICI
1,000]
800	
600	
400	
200	
0	


,000 -	
800 -	
600 -	
400 -	
200 -	
0 -	

100	1	
80		
60		
40		
20		
0	<u> </u>	
	Male	Female

HIV prevalence among female sex workers (%)

100 ·	
80 -	
60 ·	
40 ·	
20 -	
0 -	· · · · · · · · · · · · · · · · · · ·

Orphan school attendance ratio



F:

F:

F:

_

_

M:

M:

Children and AIDS fact sheet: Republic of Moldova

Estimated adult HIV prevalence rate Source: UNAIDS, 2008	0.4%	
PREVENT MOTHER-TO-CHILD TRANSMISSION OF HIV Antenatal care coverage Source: DHS. 2005	98%	
Estimated number of births per year Source: UN Population Division, 2008	45,000	
Estimated number of HIV+ pregnant women	-	
Number and % of HIV+ pregnant women receiving ARVs for PMTCT 1 Source: MOH, 2008	29 –	
PROVIDE PAEDIATRIC HIV TREATMENT Estimated number of children living with HIV	-	
Number and % of infants born to HIV+ women receiving cotrimoxazole prophylaxis within 2 months of birth Source: MOH, 2008	28 –	
Number and % of infants born to HIV+ women receiving a virological test for HIV diagnosis within 2 months of birth Source: MOH, 2008	74 –	
Estimated number of children in need of ART	-	
Number and % of children in need receiving ART Source: MOH, 2008	31 –	

PREVENT INFECTION AMONG ADOLESCENTS AND YOUNG PEOPLE

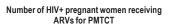
The rent in conor anono aboleocent				LOI	
Estimated HIV prevalence among young people aged 15–24 Source: UNAIDS, 2008	M:	0.4%	F:	0.2%	
HIV prevalence among most-at-risk populations Source: UNAIDS, 2008	FSW:	2.9%	IDU:	17.5%	
Knowledge of HIV prevention among young people aged 15–24 Source: National Representative Survey on Youth's KAP regarding HIV/AIDS	M:	39.1%	F:	42.2%	
Sex before age 15 among young people aged 15–19 Source: DHS, 2005	M:	9.0%	F:	1.3%	
% of young people aged 15–24 who had sex with more than one partner in the last 12 months Source: DHS, 2005	M:	16.9%	F:	2.1%	
Condom use at last sex among young people aged 15–24 with multiple partners Source: DHS, 2005	M:	60.0%	F:	29.6%	
% of sex workers who used a condom with their most recent client Source: UNAIDS, 2008	M:	-	F:	93%	
% of IDUs who used sterile equipment at last injection Source: UNAIDS, 2008				96%	
% of men who used a condom the last time they had sex with a male partner Source: UNAIDS, 2008				48%	

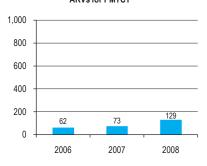
PROTECT AND SUPPORT CHILDREN AFFECTED BY HIV AND AIDS

Estimated number of children orphaned by all causes Source: UNAIDS, 2008	74,000
Estimated number of children orphaned by AIDS	-
Estimated number of double orphans by all causes Source: UNAIDS, 2008	3,600
Orphan school attendance ratio	-
% of orphans receiving external support	-

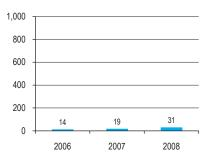
M/F = male/female; FSW = female sex workers; IDU = injecting drug users. Dash (–) means data not available. * Represents the uncertainty range around the estimates.

112

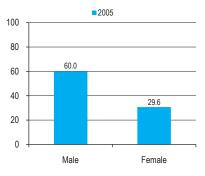




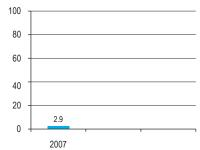
Number of children in need receiving ART




% of young people aged 15–24 with multiple partners and who used a condom at last sex



HIV prevalence among female sex workers (%)





Children and AIDS fact sheet: Romania

Estimated adult HIV prevalence rate		0.1%	
Source: UNAIDS, 2008			
PREVENT MOTHER-TO-CHILD TRANSMISSION OF HIV			
Antenatal care coverage Source: RHS, 2004		94%	
Estimated number of births per year Source: UN Population Division, 2008		214,000	
Estimated number of HIV+ pregnant women Source: UNAIDS/WHO, 2009		<200 [<100 - <500]*	
Number and % of HIV+ pregnant women receiving ARVs for PMTCT Source: MOH, 2008	109	 [32% - >95%]*	
PROVIDE PAEDIATRIC HIV TREATMENT			
Estimated number of children living with HIV		-	
Number and % of infants born to HIV+ women receiving cotrimoxazole			
prophylaxis within 2 months of birth Source: MOH, 2008	3	2%	
Number and % of infants born to HIV+ women receiving a virological test for HIV diagnosis within 2 months of birth	_	_	
Estimated number of children in need of ART Source: UNAIDS/WHO, 2009		<500 [<100 - <1,000]*	
Number and % of children in need receiving ART Source: MOH, 2008	216	 [33% – >95%]*	

PREVENT INFECTION AMONG ADOLESCENTS AND YOUNG PEOPLE

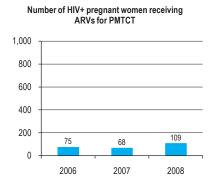
Estimated HIV prevalence among young people aged 15–24 Source: UNAIDS, 2008	M:	0.2%	F:	0.2%	
HIV prevalence among most-at-risk populations	FSW:	-	IDU:	-	
Knowledge of HIV prevention among young people aged 15–24 Source: RHS, 2004	M:	1.3%	F:	3.3%	
Sex before age 15 among young people aged 15–19	M:	-	F:	-	
% of young people aged 15–24 who had sex with more than one partner in the last 12 months	M:	-	F:	-	
Condom use at last sex among young people aged 15–24 with multiple partners	M:	-	F:	-	
% of sex workers who used a condom with their most recent client Source: UNAIDS, 2008	M:	-	F:	85%	
% of IDUs who used sterile equipment at last injection Source: UNAIDS, 2008				28%	
% of men who used a condom the last time they had sex with a male partner Source: UNAIDS, 2008				73%	

PROTECT AND SUPPORT CHILDREN AFFECTED BY HIV AND AIDS

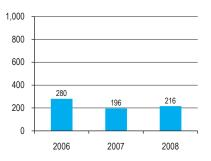
Estimated number of children orphaned by all causes Source: UNAIDS, 2008	300,000
Estimated number of children orphaned by AIDS	-
Estimated number of double orphans by all causes Source: UNAIDS, 2008	11,000
Orphan school attendance ratio	-
% of orphans receiving external support	-

M/F = male/female; FSW = female sex workers; IDU = injecting drug users. Dash (-) means data not available.
* Represents the uncertainty range around the estimates.

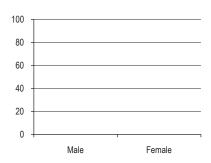
Rev. December 2009




Number of children in need receiving ART




% of young people aged 15–24 with multiple partners and who used a condom at last sex



HIV prevalence among female sex workers (%)





Children and AIDS fact sheet: Russian Federation

Estimated adult HIV prevalence rate	1.1%
Source: UNAIDS, 2008	

PREVENT MOTHER-TO-CHILD TRANSMISSION OF HIV Antenatal care coverage – Estimated number of births per year 1,545,000 Source: UN Population Division, 2008 1,545,000 Estimated number of HIV+ pregnant women – Number and % of HIV+ pregnant women receiving ARVs for PMTCT 8,367 Source: MOH, 2008 –

PROVIDE PAEDIATRIC HIV TREATMENT

Estimated number of children living with HIV		-
Number and % of infants born to HIV+ women receiving cotrimoxazole prophylaxis within 2 months of birth	-	-
Number and % of infants born to HIV+ women receiving a virological test for HIV diagnosis within 2 months of birth	-	-
Estimated number of children in need of ART		-
Number and % of children in need receiving ART Source: MOH, 2008	1,998	-

PREVENT INFECTION AMONG ADOLESCENTS AND YOUNG PEOPLE

Estimated HIV prevalence among young people aged 15–24 Source: UNAIDS, 2008	M:	1.3%	F:	0.6%	
HIV prevalence among most-at-risk populations Source: UNAIDS, 2008	FSW:	-	IDU:	10.3%	
Knowledge of HIV prevention among young people aged 15-24	M:	-	F:	-	
Sex before age 15 among young people aged 15–19	M:	-	F:	-	
% of young people aged 15–24 who had sex with more than one partner in the last 12 months	M:	_	F:	_	
Condom use at last sex among young people aged 15–24 with multiple partners	M:	-	F:	_	
% of sex workers who used a condom with their most recent client Source: UNAIDS, 2008	M:	-	F:	92%	
% of IDUs who used sterile equipment at last injection Source: UNAIDS, 2008				82%	
% of men who used a condom the last time they had sex with a male partner _{Source: UNAIDS, 2008}				60%	

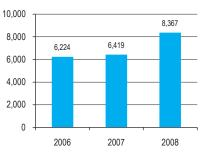
PROTECT AND SUPPORT CHILDREN AFFECTED BY HIV AND AIDS

Estimated number of children orphaned by all causes Source: UNAIDS, 2008	4,000,000
Estimated number of children orphaned by AIDS	-
Estimated number of double orphans by all causes Source: UNAIDS, 2008	220,000
Orphan school attendance ratio	-
% of orphans receiving external support	-

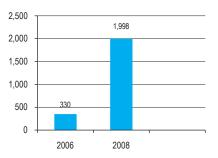
M/F = male/female; FSW = female sex workers; IDU = injecting drug users. Dash (-) means data not available.
* Represents the uncertainty range around the estimates.

114

Number of HIV+ pregnant women receiving ARVs for PMTCT



Number of children in need receiving ART




% of young people aged 15–24 with multiple partners and who used a condom at last sex

100	
80	
60	
40	
20	
0	ļ

HIV prevalence among female sex workers (%)

100 -	
80 -	
60 -	
40 -	
20 -	
0 -	· · · · · · · · · · · · · · · · · · ·



Children and AIDS fact sheet: Rwanda

Estimated adult HIV prevalence rate	2.8%
Source: UNAIDS, 2008	

PREVENT MOTHER-TO-CHILD TRANSMISSION OF	F HIV		
Antenatal care coverage Source: DHS, 2007–2008		96%	
Estimated number of births per year Source: UN Population Division, 2008		403,000	
Estimated number of HIV+ pregnant women		10,000	
Source: UNAIDS/WHO, 2009		[5,000 - 16,000]*	
Number and % of HIV+ pregnant women receiving ARVs for PMTCT Source: MOH, 2008	7,197	72% [45% – >95%]*	

PROVIDE PAEDIATRIC HIV TREATMENT

Estimated number of children living with HIV Source: UNAIDS, 2008		19,000	
Number and % of infants born to HIV+ women receiving cotrimoxazole prophylaxis within 2 months of birth Source: MOH, 2008	5,347	53%	
Number and % of infants born to HIV+ women receiving a virological test for HIV diagnosis within 2 months of birth Source: MOH, 2008	2,790	28%	
Estimated number of children in need of ART Source: UNAIDS/WHO, 2009		5,600 [2,600 - 8,300]*	
Number and % of children in need receiving ART Source: MOH, 2008	5,635	>95% [68% - >95%]*	

PREVENT INFECTION AMONG ADOLESCENTS AND YOUNG PEOPLE

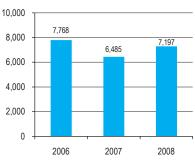
	• /				
Estimated HIV prevalence among young people aged 15–24 Source: UNAIDS, 2008	M:	0.5%	F:	1.4%	
HIV prevalence among most-at-risk populations	FSW:	-	IDU:	-	
Knowledge of HIV prevention among young people aged 15–24 Source: DHS, 2005	M:	53.6%	F:	50.9%	
Sex before age 15 among young people aged 15–19 Source: DHS, 2005	M:	15.3%	F:	5.2%	
% of young people aged 15–24 who had sex with more than one partner in the last 12 months Source: DHS, 2005	M:	0.7%	F:	0.2%	
Condom use at last sex among young people aged 15–24 with multiple partners	M:	-	F:	-	
% of sex workers who used a condom with their most recent client Source: UNAIDS, 2008	M:	-	F:	87%	
% of IDUs who used sterile equipment at last injection				-	
% of men who used a condom the last time they had sex with a male partner				-	

PROTECT AND SUPPORT CHILDREN AFFECTED BY HIV AND AIDS

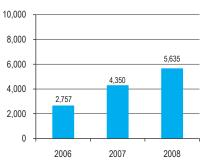
Estimated number of children orphaned by all causes Source: UNAIDS, 2008	860,000
Estimated number of children orphaned by AIDS Source: UNAIDS, 2008	220,000
Estimated number of double orphans by all causes Source: UNAIDS, 2008	290,000
Orphan school attendance ratio Source: DHS, 2005	0.82
% of orphans receiving external support Source: DHS, 2005	12.6%

M/F = male/female; FSW = female sex workers; IDU = injecting drug users. Dash (-) means data not available.
* Represents the uncertainty range around the estimates.

Number of HIV+ pregnant women receiving ARVs for PMTCT



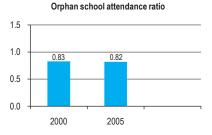
Number of children in need receiving ART



% of young people aged 15–24 with multiple partners and who used a condom at last sex

100 -	
80 -	
60 -	
40 -	
20 -	
0 -	ļ,





Children and AIDS fact sheet: Saint Kitts and Nevis

Estimated adult HIV prevalence rate

PREVENT MOTHER-TO-CHILD TRANSMISSION OF HIV	
Antenatal care coverage	100%
Source: Health Situation in the Americas, PAHO/WHO, 2008	
Estimated number of births per year Source: UN Population Division, 2008	0
Estimated number of HIV+ pregnant women	-
Number and % of HIV+ pregnant women receiving ARVs for PMTCT	-

PROVIDE PAEDIATRIC HIV TREATMENT

Estimated number of children living with HIV		-
Number and % of infants born to HIV+ women receiving cotrimoxazole prophylaxis within 2 months of birth	-	-
Number and % of infants born to HIV+ women receiving a virological test for HIV diagnosis within 2 months of birth	-	-
Estimated number of children in need of ART		-
Number and % of children in need receiving ART	-	-

PREVENT INFECTION AMONG ADOLESCENTS AND YOUNG PEOPLE

Estimated HIV prevalence among young people aged 15–24	M:	-	F:	-	
HIV prevalence among most-at-risk populations	FSW:	-	IDU:	-	
Knowledge of HIV prevention among young people aged 15–24	M:	-	F:	-	
Sex before age 15 among young people aged 15–19	M:	-	F:	-	
% of young people aged 15–24 who had sex with more than one partner in the last 12 months	M:	-	F:	-	
Condom use at last sex among young people aged 15–24 with multiple partners	M:	-	F:	-	
% of sex workers who used a condom with their most recent client	M:	-	F:	-	
% of IDUs who used sterile equipment at last injection				-	
% of men who used a condom the last time they had sex with a male partner				-	
PROTECT AND SUPPORT CHILDREN AFFEC	TED B'	Y HIV	AND A	IDS	

.

Estimated number of children orphaned by all causes	-
Estimated number of children orphaned by AIDS	-
Estimated number of double orphans by all causes	-
Orphan school attendance ratio	-
% of orphans receiving external support	-

M/F = male/female; FSW = female sex workers; IDU = injecting drug users. Dash (-) means data not available. * Represents the uncertainty range around the estimates.

Number of HIV+ pregnant women receiving ARVs for PMTCT 1,000 800 600 400 200 0

_

Number of children in need receiving ART

1,000	
800	
600	
400	
200	
0	ļ,

% of young people aged 15-24 with multiple partners and who used a condom at last sex

100	1		
80	-		
60	-		
40	-		
20	-		
0	_		r1
		Male	Female

HIV prevalence among female sex workers (%)

100 -	
80 -	
60 -	
40 -	
20 -	
0 -	



Children and AIDS fact sheet: Saint Lucia

Estimated adult HIV prevalence rate

PREVENT MOTHER-TO-CHILD TRANSMISSION OF HIV Antenatal care coverage Source: Health Situation in the Americas, PAHOWHO, 2008		99%	
Estimated number of births per year Source: UN Population Division, 2008		3,000	
Estimated number of HIV+ pregnant women		-	
Number and % of HIV+ pregnant women receiving ARVs for PMTCT Source: MOH, 2007	11	-	
PROVIDE PAEDIATRIC HIV TREATMENT			
Estimated number of children living with HIV		-	
Number and % of infants born to HIV+ women receiving cotrimoxazole prophylaxis within 2 months of birth	_	_	
Number and % of infants born to HIV+ women receiving a virological test for HIV diagnosis within 2 months of birth	_	_	
Estimated number of children in need of ART		-	
Number and % of children in need receiving ART Source: MOH, 2007	2	-	

PREVENT INFECTION AMONG ADOLESCENTS AND YOUNG PEOPLE

Estimated HIV prevalence among young people aged 15–24	M:	-	F:	-	
HIV prevalence among most-at-risk populations	FSW:	-	IDU:	-	
Knowledge of HIV prevention among young people aged 15–24	M:	-	F:	-	
Sex before age 15 among young people aged 15–19	M:	-	F:	-	
% of young people aged 15–24 who had sex with more than one partner in the last 12 months	M:	_	F:	-	
Condom use at last sex among young people aged 15–24 with multiple partners	M:	-	F:	-	
% of sex workers who used a condom with their most recent client	M:	-	F:	-	
% of IDUs who used sterile equipment at last injection				-	
% of men who used a condom the last time they had sex with a male partner Source: UNAIDS, 2008				74%	

PROTECT AND SUPPORT CHILDREN AFFECTED BY HIV AND AIDS

Estimated number of children orphaned by all causes	-
Estimated number of children orphaned by AIDS	-
Estimated number of double orphans by all causes	-
Orphan school attendance ratio	-
% of orphans receiving external support	-

M/F = male/female; FSW = female sex workers; IDU = injecting drug users. Dash (–) means data not available. * Represents the uncertainty range around the estimates.

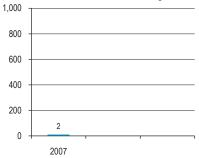
Rev. December 2009

Number of HIV+ pregnant women receiving ARVs for PMTCT

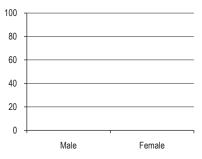
_

1,000	1
800	
600	
400	
200	
0	11
	2007

Number of children in need receiving ART




% of young people aged 15–24 with multiple partners and who used a condom at last sex



HIV prevalence among female sex workers (%)

100 -	
80 -	
60 -	
40 -	
20 -	
0 -	



Children and AIDS fact sheet: Saint Vincent and the Grenadines

_

Estimated adult HIV prevalence rate

PREVENT MOTHER-TO-CHILD TRANSMISSION OF HIV

Antenatal care coverage	95%
Source: Health Situation in the Americas, PAHO/WHO, 2007	
Estimated number of births per year	2,000
Source: UN Population Division, 2008	
Estimated number of HIV+ pregnant women	-
Number and % of HIV+ pregnant women receiving ARVs for PMTCT –	-

PROVIDE PAEDIATRIC HIV TREATMENT

Estimated number of children living with HIV		-	
Number and % of infants born to HIV+ women receiving cotrimoxazole prophylaxis within 2 months of birth	-	-	
Number and % of infants born to HIV+ women receiving a virological test for HIV diagnosis within 2 months of birth	_	-	
Estimated number of children in need of ART		-	
Number and % of children in need receiving ART	-	-	

PREVENT INFECTION AMONG ADOLESCENTS AND YOUNG PEOPLE

Estimated HIV prevalence among young people aged 15–24	M:	-	F:	-	
HIV prevalence among most-at-risk populations	FSW:	-	IDU:	-	
Knowledge of HIV prevention among young people aged 15–24	M:	-	F:	-	
Sex before age 15 among young people aged 15–19	M:	-	F:	-	
% of young people aged 15–24 who had sex with more than one partner in the last 12 months	M:	_	F:	-	
Condom use at last sex among young people aged 15–24 with multiple partners	M:	-	F:	-	
% of sex workers who used a condom with their most recent client	M:	-	F:	-	
% of IDUs who used sterile equipment at last injection				-	
% of men who used a condom the last time they had sex with a male partner				-	

PROTECT AND SUPPORT CHILDREN AFFECTED BY HIV AND AIDS

Estimated number of children orphaned by all causes	-
Estimated number of children orphaned by AIDS	-
Estimated number of double orphans by all causes	-
Orphan school attendance ratio	-
% of orphans receiving external support	-

M/F = male/female; FSW = female sex workers; IDU = injecting drug users. Dash (–) means data not available. * Represents the uncertainty range around the estimates.

Number of HIV+ pregnant women receiving ARVs for PMTCT

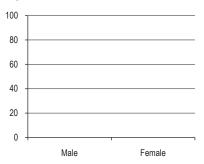
1,000	
800	
600	
400	
200	
0	· · · · · · · · · · · · · · · · · · ·

Number of children in need receiving ART

1

,000	1
800	
600	
400	
200	
0	ļ,


% of young people aged 15-24 with multiple partners and who used a condom at last sex



HIV prevalence among female sex workers (%)

100 -	
80 -	
60 -	
40 -	
20 -	
0 -	

Orphan school attendance ratio



Rev. December 2009

Children and AIDS fact sheet: Samoa

Estimated adult HIV prevalence rate

PREVENT MOTHER-TO-CHILD TRANSMISSION OF HIV

Antenatal care coverage	-	
Estimated number of births per year Source: UN Population Division, 2008	4,000	
Estimated number of HIV+ pregnant women	-	
Number and % of HIV+ pregnant women receiving ARVs for PMTCT –	-	

PROVIDE PAEDIATRIC HIV TREATMENT

e

Estimated number of children living with HIV		-
Number and % of infants born to HIV+ women receiving cotrimoxazole prophylaxis within 2 months of birth	-	-
Number and % of infants born to HIV+ women receiving a virological test for HIV diagnosis within 2 months of birth	-	-
Estimated number of children in need of ART		-
Number and % of children in need receiving ART	-	-

PREVENT INFECTION AMONG ADOLESCENTS AND YOUNG PEOPLE

Estimated HIV prevalence among young people aged 15–24	M:	-	F:	-	
HIV prevalence among most-at-risk populations	FSW:	-	IDU:	-	
Knowledge of HIV prevention among young people aged 15–24	M:	-	F:	-	
Sex before age 15 among young people aged 15–19	M:	-	F:	-	
% of young people aged 15–24 who had sex with more than one partner in the last 12 months	M:	-	F:	-	
Condom use at last sex among young people aged 15–24 with multiple partners	M:	-	F:	-	
% of sex workers who used a condom with their most recent client	M:	-	F:	-	
% of IDUs who used sterile equipment at last injection				-	
% of men who used a condom the last time they had sex with a male partner				-	
PROTECT AND SUPPORT CHILDREN AFFEC	TED BY	' HIV		IDS	
Estimated number of children orphaned by all causes				-	
Estimated number of children orphaned by AIDS				-	
Estimated number of double orphans by all causes				-	
Orphan school attendance ratio				_	

M/F = male/female; FSW = female sex workers; IDU = injecting drug users. Dash (–) means data not available. * Represents the uncertainty range around the estimates.

% of orphans receiving external support

Rev. December 2009

1,000 800 600 400 200 0

Number of HIV+ pregnant women receiving ARVs for PMTCT

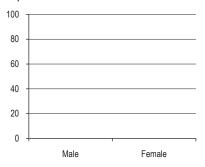
_

Number of children in need receiving ART

1

,000 -	
800 -	
600 -	
400 -	
200 -	
0 -	· · · · · · · · · · · · · · · · · · ·

% of young people aged 15–24 with multiple partners and who used a condom at last sex



HIV prevalence among female sex workers (%)

100	<u></u>
80	
60	
40	
20	
0	

Orphan school attendance ratio 1.5 1.0 0.5 0.0

Children and AIDS fact sheet: Sao Tome and Principe

Estimated adult HIV prevalence rate

PREVENT MOTHER-TO-CHILD TRANSMISSION OF HIV

Antenatal care coverage Source: MICS, 2006		97%
Estimated number of births per year Source: UN Population Division, 2008		5,000
Estimated number of HIV+ pregnant women		-
Number and % of HIV+ pregnant women receiving ARVs for PMTCT Source: MOH, 2008	22	-
PROVIDE PAEDIATRIC HIV TREATMENT		

Estimated number of children living with HIV

Number and % of infants born to HIV+ women receiving cotrimoxazole prophylaxis within 2 months of birth Source: MOH, 2008	11	-
Number and % of infants born to HIV+ women receiving a virological test for HIV diagnosis within 2 months of birth	-	-
Estimated number of children in need of ART		-
Number and % of children in need receiving ART Source: MOH, 2008	5	-

PREVENT INFECTION AMONG ADOLESCENTS AND YOUNG PEOPLE

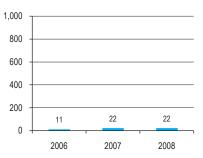
Estimated HIV prevalence among young people aged 15-24	M:	-	F:	-	
HIV prevalence among most-at-risk populations	FSW:	-	IDU:	-	
Knowledge of HIV prevention among young people aged 15–24 Source: MICS, 2006	M:	-	F:	43.6%	
Sex before age 15 among young people aged 15–19 Source: MICS, 2006	M:	-	F:	8.9%	
% of young people aged 15–24 who had sex with more than one partner in the last 12 months Source: MICS, 2006	M:	-	F:	1.6%	
Condom use at last sex among young people aged 15–24 with multiple partners Source: MICS, 2006	M:	-	F:	56.9%	
% of sex workers who used a condom with their most recent client Source: UNAIDS, 2008	M:	-	F:	60%	
% of IDUs who used sterile equipment at last injection				-	
% of men who used a condom the last time they had sex with a male partner				-	

PROTECT AND SUPPORT CHILDREN AFFECTED BY HIV AND AIDS

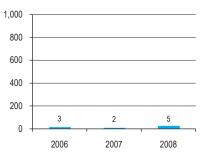
Estimated number of children orphaned by all causes	-
Estimated number of children orphaned by AIDS	-
Estimated number of double orphans by all causes	-
Orphan school attendance ratio	-
% of orphans receiving external support	-

Number of HIV+ pregnant women receiving ARVs for PMTCT

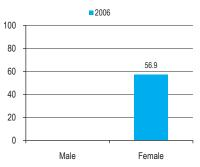
_




Number of children in need receiving ART



% of young people aged 15-24 with multiple partners and who used a condom at last sex



HIV prevalence among female sex workers (%)



Orphan school attendance ratio



M/F = male/female; FSW = female sex workers; IDU = injecting drug users. Dash (-) means data not available. * Represents the uncertainty range around the estimates.

Children and AIDS fact sheet: Saudi Arabia

Estimated adult HIV prevalence rate

PREVENT MOTHER-TO-CHILD TRANSMISSION OF HIV

Antenatal care coverage		-
Estimated number of births per year Source: UN Population Division, 2008		591,000
Estimated number of HIV+ pregnant women		-
Number and % of HIV+ pregnant women receiving ARVs for PMTCT	-	-

PROVIDE PAEDIATRIC HIV TREATMENT

Estimated number of children living with HIV		-
Number and % of infants born to HIV+ women receiving cotrimoxazole prophylaxis within 2 months of birth	-	-
Number and % of infants born to HIV+ women receiving a virological test for HIV diagnosis within 2 months of birth	-	-
Estimated number of children in need of ART		-
Number and % of children in need receiving ART	-	-

PREVENT INFECTION AMONG ADOLESCENTS AND YOUNG PEOPLE

Estimated HIV prevalence among young people aged 15–24	M:	-	F:	-	
HIV prevalence among most-at-risk populations	FSW:	-	IDU:	-	
Knowledge of HIV prevention among young people aged 15–24	M:	-	F:	-	
Sex before age 15 among young people aged 15–19	M:	-	F:	-	
% of young people aged 15–24 who had sex with more than one partner in the last 12 months	M:	_	F:	-	
Condom use at last sex among young people aged 15–24 with multiple partners	e M:	-	F:	-	
% of sex workers who used a condom with their most recent client	M:	-	F:	-	
% of IDUs who used sterile equipment at last injection				-	
% of men who used a condom the last time they had sex with a male partner				-	

PROTECT AND SUPPORT CHILDREN AFFECTED BY HIV AND AIDS

Estimated number of children orphaned by all causes	-
Estimated number of children orphaned by AIDS	-
Estimated number of double orphans by all causes	-
Orphan school attendance ratio	-
% of orphans receiving external support	-

M/F = male/female; FSW = female sex workers; IDU = injecting drug users. Dash (–) means data not available. * Represents the uncertainty range around the estimates.

Rev. December 2009

1,000	
800	
600	
400	
200	
0	· · · · · · · · · · · · · · · · · · ·

Number of HIV+ pregnant women receiving ARVs for PMTCT

_

Number of children in need receiving ART


1,000	1
800	
600	
400	
200	
0	ļ,

% of young people aged 15–24 with multiple partners and who used a condom at last sex

100	1	
80		
60		
40		
20	-	
0	-	т <u> </u>
	Male	Female

HIV prevalence among female sex workers (%)

100 ·	
80 ·	
60 ·	
40 ·	
20 ·	
0 -	· · · · · · · · · · · · · · · · · · ·



Children and AIDS fact sheet: Senegal

Estimated adult HIV prevalence rate	1.0%
Source: UNAIDS, 2008	

PREVENT MOTHER-TO-CHILD TRANSMISSION Antenatal care coverage Source: DHS, 2005	OF HIV	87%	
Estimated number of births per year Source: UN Population Division, 2008		470,000	
Estimated number of HIV+ pregnant women Source: UNAIDS/WHO, 2009		3,600 [1,600 – 5,600]*	
Number and % of HIV+ pregnant women receiving ARVs for PMTCT Source: MOH, 2008	473	* [8% – 29%]*	
PROVIDE PAEDIATRIC HIV TREATMENT			
Estimated number of children living with HIV Source: UNAIDS, 2008		3,100	
Number and % of infants born to HIV+ women receiving cotrimoxazole prophylaxis within 2 months of birth	-	-	
Number and % of infants born to HIV+ women receiving a virological test for HIV diagnosis within 2 months of birth	_	_	
Estimated number of children in need of ART Source: UNAIDS/WHO, 2009			
Number and % of children in need receiving ART Source: MOH, 2008	586		

PREVENT INFECTION AMONG ADOLESCENTS AND YOUNG PEOPLE

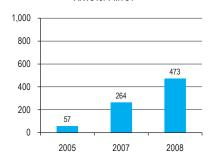
Estimated HIV prevalence among young people aged 15–24 Source: UNAIDS, 2008	M:	0.3%	F:	0.8%
HIV prevalence among most-at-risk populations Source: UNAIDS, 2008	FSW:	19.8%	IDU:	-
Knowledge of HIV prevention among young people aged 15–24 Source: DHS, 2005	M:	23.7%	F:	19.3%
Sex before age 15 among young people aged 15–19 Source: DHS, 2005	M:	12.7%	F:	9.1%
% of young people aged 15–24 who had sex with more than one partner in the last 12 months _{Source: DHS, 2005}	M:	6.3%	F:	0.8%
Condom use at last sex among young people aged 15–24 with multiple partners Source: DHS, 2005	M:	64.1%	F:	33.2%
% of sex workers who used a condom with their most recent client Source: UNAIDS, 2008	M:	-	F:	99%
% of IDUs who used sterile equipment at last injection				-
% of men who used a condom the last time they had sex with a male partner Source: UNAIDS, 2008				55%

PROTECT AND SUPPORT CHILDREN AFFECTED BY HIV AND AIDS

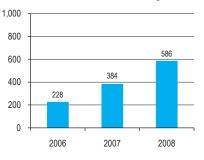
Estimated number of children orphaned by all causes Source: UNAIDS, 2008	350,000
Estimated number of children orphaned by AIDS Source: UNAIDS, 2008	8,400
Estimated number of double orphans by all causes Source: UNAIDS, 2008	19,000
Orphan school attendance ratio Source: DHS, 2005	0.83
% of orphans receiving external support	-

M/F = male/female; FSW = female sex workers; IDU = injecting drug users. Dash (-) means data not available.
* Represents the uncertainty range around the estimates.

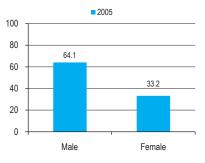
Number of HIV+ pregnant women receiving ARVs for PMTCT

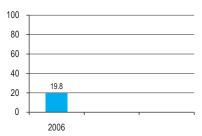


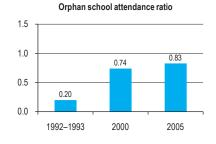
Number of children in need receiving ART



% of young people aged 15–24 with multiple partners and who used a condom at last sex







Children and AIDS fact sheet: Serbia

Estimated adult HIV prevalence rate		0.1%	
Source: UNAIDS, 2008			
PREVENT MOTHER-TO-CHILD TRANSMISSION OF H	IV		
Antenatal care coverage Source: MICS, 2005		98%	
Estimated number of births per year Source: UN Population Division, 2008		8,000	
Estimated number of HIV+ pregnant women Source: UNAIDS/WHO, 2009		<100 [<100]*	
Number and % of HIV+ pregnant women receiving ARVs for PMTCT Source: MOH, 2008	2	* [3% – 12%]*	
PROVIDE PAEDIATRIC HIV TREATMENT			
Estimated number of children living with HIV		-	
Number and % of infants born to HIV+ women receiving cotrimoxazole prophylaxis within 2 months of birth Source: MOH, 2008	1	3%	
Number and % of infants born to HIV+ women receiving a virological test for HIV diagnosis within 2 months of birth Source: MOH, 2008	1	3%	
Estimated number of children in need of ART Source: UNAIDS/WHO, 2009		_ [<100]*	
Number and % of children in need receiving ART Source: MOH, 2008	10	_ [>95%]*	

PREVENT INFECTION AMONG ADOLESCENTS AND YOUNG PEOPLE

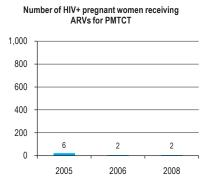
Estimated HIV prevalence among young people aged 15–24 Source: UNAIDS, 2008	M:	0.1%	F:	0.1%	
HIV prevalence among most-at-risk populations	FSW:	-	IDU:	-	
Knowledge of HIV prevention among young people aged 15–24 Source: MICS, 2005	M:	-	F:	42.3%	
Sex before age 15 among young people aged 15–19 Source: MICS, 2005	M:	-	F:	1.1%	
% of young people aged 15–24 who had sex with more than one partner in the last 12 months Source: MICS, 2005	M:	-	F:	2.4%	
Condom use at last sex among young people aged 15–24 with multiple partners Source: MICS, 2005	M:	-	F:	80.4%	
% of sex workers who used a condom with their most recent client	M:	-	F:	-	
% of IDUs who used sterile equipment at last injection				-	
% of men who used a condom the last time they had sex with a male partner				_	

PROTECT AND SUPPORT CHILDREN AFFECTED BY HIV AND AIDS

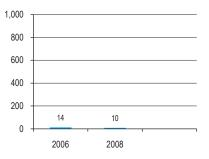
Estimated number of children orphaned by all causes Source: UNAIDS, 2008	130,000
Estimated number of children orphaned by AIDS	-
Estimated number of double orphans by all causes Source: UNAIDS, 2008	4,100
Orphan school attendance ratio	-
% of orphans receiving external support	-

M/F = male/female; FSW = female sex workers; IDU = injecting drug users. Dash (-) means data not available.
* Represents the uncertainty range around the estimates.

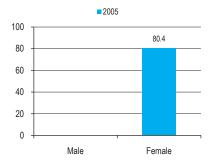
Rev. December 2009




Number of children in need receiving ART



% of young people aged 15–24 with multiple partners and who used a condom at last sex



HIV prevalence among female sex workers (%)



Orphan school attendance ratio 1.5 1.0 0.5 0.0

Children and AIDS fact sheet: Seychelles

Estimated adult HIV prevalence rate

PREVENT MOTHER-TO-CHILD TRANSMISSION OF HIV

Antenatal care coverage		-
Estimated number of births per year Source: UN Population Division, 2008		3,000
Estimated number of HIV+ pregnant women		-
Number and % of HIV+ pregnant women receiving ARVs for PMTCT Source: MOH, 2008	2	-

PROVIDE PAEDIATRIC HIV TREATMENT

Estimated number of children living with HIV		-
Number and % of infants born to HIV+ women receiving cotrimoxazole prophylaxis within 2 months of birth Source: MOH, 2008	3	-
Number and % of infants born to HIV+ women receiving a virological test for HIV diagnosis within 2 months of birth	_	-
Estimated number of children in need of ART		-
Number and % of children in need receiving ART Source: MOH, 2008	11	-

PREVENT INFECTION AMONG ADOLESCENTS AND YOUNG PEOPLE

HIV prevalence among most-at-risk populationsFSW:-IDU:-Knowledge of HIV prevention among young people aged 15–24M:-F:-Sex before age 15 among young people aged 15–19M:-F:-% of young people aged 15–24 who had sex with more than one partner in the last 12 monthsM:-F:-Condom use at last sex among young people aged 15–24 with multiple partnersM:-F:-% of sex workers who used a condom with their most recent clientM:-F:-% of IDUs who used sterile equipment at last injection% of men who used a condom the last time they had sex with a male partner	Estimated HIV prevalence among young people aged 15–24	M:	-	F:	-	
Sex before age 15 among young people aged 15–19 M: – F: – % of young people aged 15–24 who had sex with more than one partner in the last 12 months M: – F: – Condom use at last sex among young people aged 15–24 with multiple partners M: – F: – % of sex workers who used a condom with their most recent client M: – F: – % of IDUs who used sterile equipment at last injection – – – % of men who used a condom the last time they had sex with a male – –	HIV prevalence among most-at-risk populations	FSW:	-	IDU:	-	
% of young people aged 15–24 who had sex with more than one partner in the last 12 months M: - F: - Condom use at last sex among young people aged 15–24 with multiple partners M: - F: - % of sex workers who used a condom with their most recent client M: - F: - % of IDUs who used sterile equipment at last injection - - - % of men who used a condom the last time they had sex with a male - -	Knowledge of HIV prevention among young people aged 15–24	M:	-	F:	-	
partner in the last 12 months M: - F: - Condom use at last sex among young people aged 15–24 with multiple partners M: - F: - % of sex workers who used a condom with their most recent client M: - F: - % of IDUs who used sterile equipment at last injection - F: - % of men who used a condom the last time they had sex with a male - -	Sex before age 15 among young people aged 15–19	M:	-	F:	-	
partners M: - F: - % of sex workers who used a condom with their most recent client M: - F: - % of IDUs who used sterile equipment at last injection - F: - % of men who used a condom the last time they had sex with a male - -	, , , , ,	M:	-	F:	-	
% of IDUs who used sterile equipment at last injection – % of men who used a condom the last time they had sex with a male		M:	-	F:	-	
% of men who used a condom the last time they had sex with a male	% of sex workers who used a condom with their most recent client	M:	-	F:	-	
	% of IDUs who used sterile equipment at last injection				-	
					_	

PROTECT AND SUPPORT CHILDREN AFFECTED BY HIV AND AIDS

Estimated number of children orphaned by all causes	-
Estimated number of children orphaned by AIDS	-
Estimated number of double orphans by all causes	-
Orphan school attendance ratio	-
% of orphans receiving external support	-

Number of HIV+ pregnant women receiving ARVs for PMTCT

_

I,000 -		 		
800 -		 		
600 -				
400 -				
200 -		 		
0 -	2		-	
	2008			

Number of children in need receiving ART

1,000	1
800	
600	
400	
200	
0	11
0	2008


% of young people aged 15–24 with multiple partners and who used a condom at last sex

100	1	
80		
60		
40		
20		
0		
	Male	Female

HIV prevalence among female sex workers (%)

100 -	
80 -	
60 -	
40 -	
20 -	
0 -	

Orphan school attendance ratio



M/F = male/female; FSW = female sex workers; IDU = injecting drug users. Dash (–) means data not available. * Represents the uncertainty range around the estimates.

Children and AIDS fact sheet: Sierra Leone

Estimated adult HIV prevalence rate Source: UNAIDS, 2008		1.7%
PREVENT MOTHER-TO-CHILD TRANSMISSION C Antenatal care coverage	OF HIV	81%
Source: MICS, 2005 Estimated number of births per year Source: UN Population Division, 2008		223,000
Estimated number of HIV+ pregnant women Source: UNAIDS/WHO, 2009		3,300 [1,700 – 5,000]*
Number and % of HIV+ pregnant women receiving ARVs for PMTCT Source: MOH, 2008	1,018	31% [20% - 60%]*
PROVIDE PAEDIATRIC HIV TREATMENT		
Estimated number of children living with HIV Source: UNAIDS, 2008		4,000
Number and % of infants born to HIV+ women receiving cotrimoxazole prophylaxis within 2 months of birth Source: MOH, 2008	363	11%
Number and % of infants born to HIV+ women receiving a virological test for HIV diagnosis within 2 months of birth Source: MOH, 2008	0	0%
Estimated number of children in need of ART Source: UNAIDS/WHO, 2009		1,300 [<1,000 – 2,100]*
Number and % of children in need receiving ART Source: MOH, 2008	237	18% [11% - 38%]*

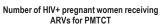
PREVENT INFECTION AMONG ADOLESCENTS AND YOUNG PEOPLE

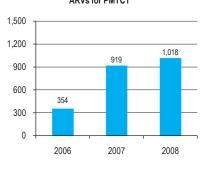
Estimated HIV prevalence among young people aged 15–24 Source: UNAIDS, 2008	M:	0.4%	F:	1.3%	
HIV prevalence among most-at-risk populations Source: UNAIDS, 2008	FSW:	8.5%	IDU:	-	
Knowledge of HIV prevention among young people aged 15–24 Source: MICS, 2005	M:	-	F:	17.1%	
Sex before age 15 among young people aged 15–19 Source: MICS, 2005	M:	-	F:	24.8%	
% of young people aged 15–24 who had sex with more than one partner in the last 12 months Source: MICS, 2005	M:	-	F:	3.5%	
Condom use at last sex among young people aged 15–24 with multiple partners Source: MICS, 2005	M:	-	F:	27.3%	
% of sex workers who used a condom with their most recent client Source: UNAIDS, 2008	M:	-	F:	68%	
% of IDUs who used sterile equipment at last injection				-	
% of men who used a condom the last time they had sex with a male partner				-	

PROTECT AND SUPPORT CHILDREN AFFECTED BY HIV AND AIDS

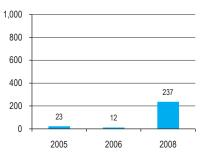
Estimated number of children orphaned by all causes Source: UNAIDS, 2008	350,000
Estimated number of children orphaned by AIDS Source: UNAIDS, 2008	16,000
Estimated number of double orphans by all causes Source: UNAIDS, 2008	53,000
Orphan school attendance ratio Source: MICS, 2005	0.83
% of orphans receiving external support Source: MICS, 2005	1.3%

M/F = male/female; FSW = female sex workers; IDU = injecting drug users. Dash (-) means data not available.
* Represents the uncertainty range around the estimates.

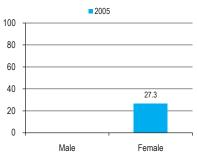


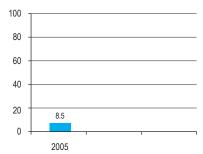


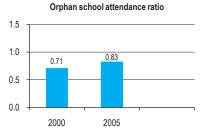
Number of children in need receiving ART



% of young people aged 15–24 with multiple partners and who used a condom at last sex







Children and AIDS fact sheet: Singapore

Estimated adult HIV prevalence rate	0.2%	
Source: UNAIDS, 2008		
PREVENT MOTHER-TO-CHILD TRANSMISSION OF HIV		
Antenatal care coverage	-	
Estimated number of births per year Source: UN Population Division, 2008	37,000	
Estimated number of HIV+ pregnant women	-	
Number and % of HIV+ pregnant women receiving ARVs for PMTCT -		
PROVIDE PAEDIATRIC HIV TREATMENT		
Estimated number of children living with HIV	-	
Number and % of infants born to HIV+ women receiving cotrimoxazole		
prophylaxis within 2 months of birth		
Number and % of infants born to HIV+ women receiving a virological		
test for HIV diagnosis within 2 months of birth		
Estimated number of children in need of ART	-	
Number and % of children in need receiving ART		

PREVENT INFECTION AMONG ADOLESCENTS AND YOUNG PEOPLE

Estimated HIV prevalence among young people aged 15–24 Source: UNAIDS, 2008	M:	0.2%	F:	0.1%	
HIV prevalence among most-at-risk populations	FSW:	-	IDU:	-	
Knowledge of HIV prevention among young people aged 15–24	M:	-	F:	-	
Sex before age 15 among young people aged 15–19	M:	-	F:	-	
% of young people aged 15–24 who had sex with more than one partner in the last 12 months	M:	_	F:	-	
Condom use at last sex among young people aged 15–24 with multiple partners	M:	-	F:	-	
% of sex workers who used a condom with their most recent client Source: UNAIDS, 2008	M:	-	F:	99%	
% of IDUs who used sterile equipment at last injection				-	
% of men who used a condom the last time they had sex with a male partner				-	

PROTECT AND SUPPORT CHILDREN AFFECTED BY HIV AND AIDS

Estimated number of children orphaned by all causes Source: UNAIDS, 2008	24,000	
Estimated number of children orphaned by AIDS	-	
Estimated number of double orphans by all causes Source: UNAIDS, 2008	<500	
Orphan school attendance ratio	-	
% of orphans receiving external support	-	

M/F = male/female; FSW = female sex workers; IDU = injecting drug users. Dash (–) means data not available. * Represents the uncertainty range around the estimates.

1,000	
800	
600	
400	
200	
0	ļ

Number of children in need receiving ART

1,000	1
800	
600	
400	
200	
0	

% of young people aged 15–24 with multiple partners and who used a condom at last sex

100	Τ		
80	+		
60	+		
40	+		
20	+		
0	ļ		
		Male	Female

HIV prevalence among female sex workers (%)

100 -	
80 -	
60 -	
40 -	
20 -	
0 -	

1.5		_
1.0		_
0.5		
0.0	 	-

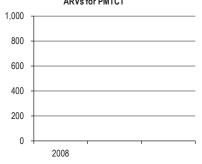
Children and AIDS fact sheet: Solomon Islands

Estimated adult HIV prevalence rate

PREVENT MOTHER-TO-CHILD TRANSMISSION OF HIV Antenatal care coverage Source: DHS, 2007		74%	
Estimated number of births per year Source: UN Population Division, 2008		16,000	
Estimated number of HIV+ pregnant women		-	
Number and % of HIV+ pregnant women receiving ARVs for PMTCT Source: MOH, 2008	0	-	
PROVIDE PAEDIATRIC HIV TREATMENT			
Estimated number of children living with HIV		-	
Number and % of infants born to HIV+ women receiving cotrimoxazole prophylaxis within 2 months of birth Source: MOH, 2008	0	-	
Number and % of infants born to HIV+ women receiving a virological test for HIV diagnosis within 2 months of birth	-	-	
Estimated number of children in need of ART		-	
Number and % of children in need receiving ART	_	_	

Number of HIV+ pregnant women receiving ARVs for PMTCT

_



Number of children in need receiving ART

1

000	1
800	
600	
000	
400	
400	
200	
0	+ , , , ,


% of young people aged 15–24 with multiple partners and who used a condom at last sex

100]	
80		
60		
40		
20		
0		·
	Male	Female

HIV prevalence among female sex workers (%)

100 -	
80 -	
60 -	
40 -	
20 -	
0 -	· · · · · · · · · · · · · · · · · · ·

Orphan school attendance ratio



PREVENT INFECTION AMONG ADOLESCENTS AND YOUNG PEOPLE

Estimated HIV prevalence among young people aged 15–24	M:	-	F:	-	
HIV prevalence among most-at-risk populations	FSW:	-	IDU:	-	
Knowledge of HIV prevention among young people aged 15–24	M:	-	F:	-	
Sex before age 15 among young people aged 15–19	M:	-	F:	-	
% of young people aged 15–24 who had sex with more than one partner in the last 12 months	M:	-	F:	-	
Condom use at last sex among young people aged 15–24 with multiple partners	M:	-	F:	-	
% of sex workers who used a condom with their most recent client	M:	-	F:	-	
% of IDUs who used sterile equipment at last injection				-	
% of men who used a condom the last time they had sex with a male partner				-	

PROTECT AND SUPPORT CHILDREN AFFECTED BY HIV AND AIDS

Estimated number of children orphaned by all causes	-
Estimated number of children orphaned by AIDS	-
Estimated number of double orphans by all causes	-
Orphan school attendance ratio	-
% of orphans receiving external support	-

M/F = male/female; FSW = female sex workers; IDU = injecting drug users. Dash (–) means data not available. * Represents the uncertainty range around the estimates.

Rev. December 2009

Children and AIDS fact sheet: Somalia

Estimated adult HIV prevalence rate		0.5%	
Source: UNAIDS, 2008			-
PREVENT MOTHER-TO-CHILD TRANSMISSION OF HIV			
Antenatal care coverage Source: MICS, 2006		26%	
Estimated number of births per year Source: UN Population Division, 2008		395,000	
Estimated number of HIV+ pregnant women Source: UNAIDS/WHO, 2009		1,900 [<1,000 – 3,100]*	
Number and % of HIV+ pregnant women receiving ARVs for PMTCT Source: MOH, 2008	6	* [<1% – 1%]*	
PROVIDE PAEDIATRIC HIV TREATMENT			
Estimated number of children living with HIV Source: UNAIDS, 2008		<1,000	
Number and % of infants born to HIV+ women receiving cotrimoxazole prophylaxis within 2 months of birth Source: MOH, 2008	0	0%	
Number and % of infants born to HIV+ women receiving a virological test for HIV diagnosis within 2 months of birth	_	-	
Estimated number of children in need of ART Source: UNAIDS/WHO, 2009		 [<500 – 1,400]*	
Number and % of children in need receiving ART Source: MOH, 2008	9	* [1% – 2%]*	

PREVENT INFECTION AMONG ADOLESCENTS AND YOUNG PEOPLE

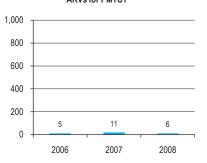
	• /				-
Estimated HIV prevalence among young people aged 15–24 Source: UNAIDS, 2008	M:	0.6%	F:	0.3%	
HIV prevalence among most-at-risk populations	FSW:	-	IDU:	-	
Knowledge of HIV prevention among young people aged 15–24 Source: MICS, 2006	M:	-	F:	3.7%	
Sex before age 15 among young people aged 15–19	M:	-	F:	-	
% of young people aged 15–24 who had sex with more than one partner in the last 12 months	M:	-	F:	-	
Condom use at last sex among young people aged 15–24 with multiple partners	M:	-	F:	-	
% of sex workers who used a condom with their most recent client	M:	-	F:	-	
% of IDUs who used sterile equipment at last injection				-	
% of men who used a condom the last time they had sex with a male partner				-	

PROTECT AND SUPPORT CHILDREN AFFECTED BY HIV AND AIDS

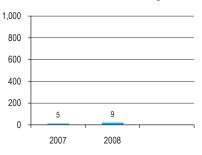
Estimated number of children orphaned by all causes Source: UNAIDS, 2008	590,000
Estimated number of children orphaned by AIDS Source: UNAIDS, 2008	8,800
Estimated number of double orphans by all causes Source: UNAIDS, 2008	100,000
Orphan school attendance ratio Source: MICS, 2006	0.78
% of orphans receiving external support	-

M/F = male/female; FSW = female sex workers; IDU = injecting drug users. Dash (-) means data not available.
* Represents the uncertainty range around the estimates.

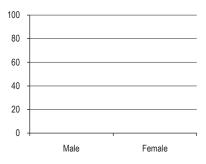
Number of HIV+ pregnant women receiving ARVs for PMTCT



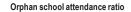
Number of children in need receiving ART

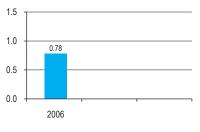


% of young people aged 15–24 with multiple partners and who used a condom at last sex









Children and AIDS fact sheet: South Africa

Estimated adult HIV prevalence rate	18.1%
Source: UNAIDS, 2008	
PREVENT MOTHER-TO-CHILD TRANSMISSION OF HIV	

Antenatal care coverage 92% Source: DHS, 2003 1,091,000 Estimated number of births per year 1,091,000 Source: UN Population Division, 2008 200,000 Estimated number of HIV+ pregnant women 200,000 Source: UNAIDS/WHO, 2009 [120,000 - 280,000]* Number and % of HIV+ pregnant women receiving ARVs for PMTCT 149,118 73% Source: MOH, 2008 [53% ->95%]* [53% ->95%]*

PROVIDE PAEDIATRIC HIV TREATMENT

Estimated number of children living with HIV Source: UNAIDS, 2008		280,000
Number and % of infants born to HIV+ women receiving cotrimoxazole prophylaxis within 2 months of birth	-	-
Number and % of infants born to HIV+ women receiving a virological test for HIV diagnosis within 2 months of birth	-	-
Estimated number of children in need of ART Source: UNAIDS/WHO, 2009	I	94,000 53,000 – 130,000]*
Number and % of children in need receiving ART Source: MOH, 2008	57,228	61% [45% - >95%]*

PREVENT INFECTION AMONG ADOLESCENTS AND YOUNG PEOPLE

				LOIL	
Estimated HIV prevalence among young people aged 15–24 Source: UNAIDS, 2008	M:	4.0%	F:	12.7%	
HIV prevalence among most-at-risk populations	FSW:	-	IDU:	-	
Knowledge of HIV prevention among young people aged 15–24	M:	-	F:	-	
Sex before age 15 among young people aged 15–19 Source: DHS, 2003	M:	11.7%	F:	7.2%	
% of young people aged 15–24 who had sex with more than one partner in the last 12 months Source: DHS, 2003	M:	15.6%	F:	3.3%	
Condom use at last sex among young people aged 15–24 with multiple partners Source: DHS, 2003	M:	11.3%	F:	1.8%	
% of sex workers who used a condom with their most recent client	M:	-	F:	-	
% of IDUs who used sterile equipment at last injection				-	
% of men who used a condom the last time they had sex with a male partner				-	

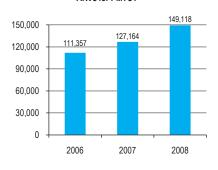
PROTECT AND SUPPORT CHILDREN AFFECTED BY HIV AND AIDS

Estimated number of children orphaned by all causes Source: UNAIDS, 2008	2,500,000	
Estimated number of children orphaned by AIDS Source: UNAIDS, 2008	1,400,000	
Estimated number of double orphans by all causes Source: UNAIDS, 2008	510,000	
Orphan school attendance ratio	-	
% of orphans receiving external support	-	

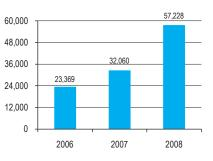
M/F = male/female; FSW = female sex workers; IDU = injecting drug users. Dash (-) means data not available.
* Represents the uncertainty range around the estimates.

Rev. December 2009

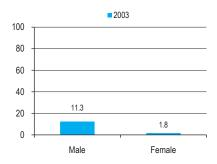
Number of HIV+ pregnant women receiving ARVs for PMTCT




Number of children in need receiving ART

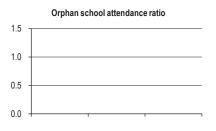


% of young people aged 15-24 with multiple partners and who used a condom at last sex



HIV prevalence among female sex workers (%)





Children and AIDS fact sheet: Sri Lanka

Estimated adult HIV prevalence rate

Source: MOH, 2008

PREVENT MOTHER-TO-CHILD TRANSMISSION OF HIV			
Antenatal care coverage Source: DHS, 2006–2007		99%	
Estimated number of births per year Source: UN Population Division, 2008		365,000	
Estimated number of HIV+ pregnant women Source: UNAIDS/WHO, 2009		<100 [<100 - <200]*	
Number and % of HIV+ pregnant women receiving ARVs for PMTCT Source: MOH, 2008	5	* [5% – 22%]*	
Estimated number of children living with HIV		-	
Number and % of infants born to HIV+ women receiving cotrimoxazole prophylaxis within 2 months of birth Source: MOH, 2008	5	9%	
Number and % of infants born to HIV+ women receiving a virological test for HIV diagnosis within 2 months of birth Source: MOH, 2008	0	0%	
Estimated number of children in need of ART Source: UNAIDS/WHO, 2009			
Number and % of children in need receiving ART	7	-	

PREVENT INFECTION AMONG ADOLESCENTS AND YOUNG PEOPLE

Estimated HIV prevalence among young people aged 15–24 Source: UNAIDS, 2008	M:	<0.1%	F:	-	
HIV prevalence among most-at-risk populations Source: UNAIDS, 2008	FSW:	0.2%	IDU:	-	
Knowledge of HIV prevention among young people aged 15–24	M:	-	F:	-	
Sex before age 15 among young people aged 15–19	M:	-	F:	-	
% of young people aged 15–24 who had sex with more than one partner in the last 12 months	M:	-	F:	-	
Condom use at last sex among young people aged 15–24 with multiple partners	M:	-	F:	-	
% of sex workers who used a condom with their most recent client Source: UNAIDS, 2008	M:	-	F:	89%	
% of IDUs who used sterile equipment at last injection				-	
% of men who used a condom the last time they had sex with a male partner Source: UNAIDS, 2008				61%	

PROTECT AND SUPPORT CHILDREN AFFECTED BY HIV AND AIDS

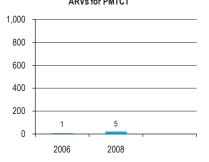
Estimated number of children orphaned by all causes Source: UNAIDS, 2008	330,000
Estimated number of children orphaned by AIDS	-
Estimated number of double orphans by all causes Source: UNAIDS, 2008	12,000
Orphan school attendance ratio	-
% of orphans receiving external support	-

M/F = male/female; FSW = female sex workers; IDU = injecting drug users. Dash (-) means data not available. * Represents the uncertainty range around the estimates.

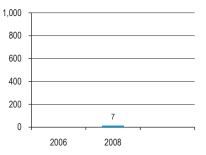
Number of HIV+ pregnant women receiving ARVs for PMTCT

_

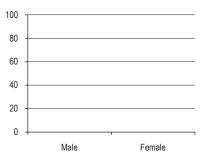
[16% - 64%]*



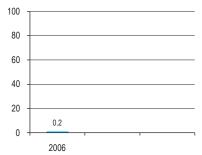
Number of children in need receiving ART



% of young people aged 15–24 with multiple partners and who used a condom at last sex



HIV prevalence among female sex workers (%)



Orphan school attendance ratio 1.5 1.0 0.5 0.0

Children and AIDS fact sheet: Sudan

Estimated adult HIV prevalence rate Source: UNAIDS, 2008		1.4%
PREVENT MOTHER-TO-CHILD TRANSMISSION OF HI	1	
Antenatal care coverage Source: Sudan Household Health Survey, 2006		64%
Estimated number of births per year Source: UN Population Division, 2008		1,296,000
Estimated number of HIV+ pregnant women Source: UNAIDS/WHO, 2009		12,000 [5,800 – 20,000]*
Number and % of HIV+ pregnant women receiving ARVs for PMTCT Source: MOH, 2008	68	1% [<1% – 1%]*
PROVIDE PAEDIATRIC HIV TREATMENT Estimated number of children living with HIV Source: UNAIDS, 2008		25,000
Number and % of infants born to HIV+ women receiving cotrimoxazole prophylaxis within 2 months of birth Source: MOH, 2007	14	<1%
Number and % of infants born to HIV+ women receiving a virological test for HIV diagnosis within 2 months of birth	_	_
Estimated number of children in need of ART Source: UNAIDS/WHO, 2009		6,200 [2,900 - 10,000]*
Number and % of children in need receiving ART Source: MOH, 2008	153	2% [1%-5%]*

PREVENT INFECTION AMONG ADOLESCENTS AND YOUNG PEOPLE

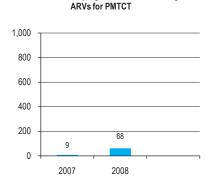
Estimated HIV prevalence among young people aged 15–24 Source: UNAIDS, 2008	M:	0.3%	F:	1.0%
HIV prevalence among most-at-risk populations	FSW:	-	IDU:	-
Knowledge of HIV prevention among young people aged 15–24	M:	-	F:	-
Sex before age 15 among young people aged 15–19	M:	-	F:	-
% of young people aged 15–24 who had sex with more than one partner in the last 12 months	M:	-	F:	-
Condom use at last sex among young people aged 15–24 with multiple partners	M:	-	F:	-
% of sex workers who used a condom with their most recent client	M:	-	F:	-
% of IDUs who used sterile equipment at last injection				-
% of men who used a condom the last time they had sex with a male partner				-

PROTECT AND SUPPORT CHILDREN AFFECTED BY HIV AND AIDS

Estimated number of children orphaned by all causes Source: UNAIDS, 2008	1,800,000
Estimated number of children orphaned by AIDS	-
Estimated number of double orphans by all causes Source: UNAIDS, 2008	210,000
Orphan school attendance ratio	-
% of orphans receiving external support	-

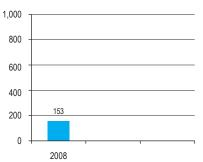
M/F = male/female; FSW = female sex workers; IDU = injecting drug users. Dash (-) means data not available.
* Represents the uncertainty range around the estimates.

Rev. December 2009

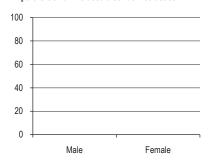


Number of HIV+ pregnant women receiving

Number of children in need receiving ART



% of young people aged 15–24 with multiple partners and who used a condom at last sex



HIV prevalence among female sex workers (%)

100 -	
80 -	
60 -	
40 -	
20 -	
0 -	· · · · · · · · · · · · · · · · · · ·



Children and AIDS fact sheet: Suriname

Estimated adult HIV prevalence rate		2.4%	
Source: UNAIDS, 2008			
PREVENT MOTHER-TO-CHILD TRANSMISSION OF HIV			
Antenatal care coverage Source: MICS, 2006		90%	
Estimated number of births per year Source: UN Population Division, 2008		10,000	
Estimated number of HIV+ pregnant women Source: UNAIDS/WHO, 2009		<100 [<100 - <200]*	
Number and % of HIV+ pregnant women receiving ARVs for PMTCT Source: MOH, 2006	35		
PROVIDE PAEDIATRIC HIV TREATMENT			
Estimated number of children living with HIV Source: UNAIDS, 2008		<200	
Number and % of infants born to HIV+ women receiving cotrimoxazole prophylaxis within 2 months of birth	_	-	
Number and % of infants born to HIV+ women receiving a virological test for HIV diagnosis within 2 months of birth	_	-	
Estimated number of children in need of ART Source: UNAIDS/WHO, 2009		— [<100 – <200]*	
Number and % of children in need receiving ART Source: MOH, 2007	58		


PREVENT INFECTION AMONG ADOLESCENTS AND YOUNG PEOPLE

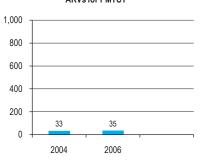
	• /				-
Estimated HIV prevalence among young people aged 15–24 Source: UNAIDS, 2008	M:	2.7%	F:	1.4%	
HIV prevalence among most-at-risk populations Source: UNAIDS, 2008	FSW:	24.1%	IDU:	-	
Knowledge of HIV prevention among young people aged 15–24 Source: MICS, 2006	M:	-	F:	41.0%	
Sex before age 15 among young people aged 15–19 Source: MICS, 2006	M:	-	F:	9.2%	
% of young people aged 15–24 who had sex with more than one partner in the last 12 months Source: MICS. 2006	M:	-	F:	3.4%	
Condom use at last sex among young people aged 15–24 with multiple partners Source: MICS, 2006	M:	-	F:	79.8%	
% of sex workers who used a condom with their most recent client Source: UNAIDS, 2008	M:	79%	F:	68%	
% of IDUs who used sterile equipment at last injection				-	
% of men who used a condom the last time they had sex with a male partner Source: UNAIDS, 2008				89%	

PROTECT AND SUPPORT CHILDREN AFFECTED BY HIV AND AIDS

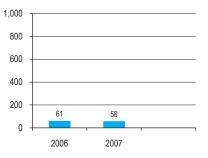
Estimated number of children orphaned by all causes Source: UNAIDS, 2008	8,900
Estimated number of children orphaned by AIDS	-
Estimated number of double orphans by all causes Source: UNAIDS, 2008	<500
Orphan school attendance ratio	-
% of orphans receiving external support	-

M/F = male/female; FSW = female sex workers; IDU = injecting drug users. Dash (-) means data not available.
* Represents the uncertainty range around the estimates.

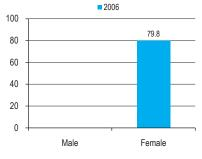




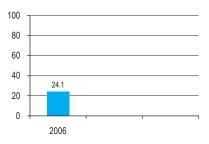
Number of children in need receiving ART



% of young people aged 15–24 with multiple partners and who used a condom at last sex



HIV prevalence among female sex workers (%)



1.5

1.0



Children and AIDS fact sheet: Swaziland

Estimated adult HIV prevalence rate		26.1%
Source: UNAIDS, 2008		
PREVENT MOTHER-TO-CHILD TRANSMISSION OF HIV	V	
Antenatal care coverage Source: DHS, 2006–2007		85%
Estimated number of births per year Source: UN Population Division, 2008		35,000
Estimated number of HIV+ pregnant women Source: UNAIDS/WHO, 2009	I	9,700 [6,000 – 12,000]*
Number and % of HIV+ pregnant women receiving ARVs for PMTCT 10 Source: MOH, 2008),811	>95% [87% - >95%]*
PROVIDE PAEDIATRIC HIV TREATMENT		
Estimated number of children living with HIV Source: UNAIDS, 2008		15,000
Number and % of infants born to HIV+ women receiving cotrimoxazole prophylaxis within 2 months of birth Source: MOH, 2008	3,238	85%
Number and % of infants born to HIV+ women receiving a virological test for HIV diagnosis within 2 months of birth Source: MOH, 2008	2,925	30%
Estimated number of children in need of ART Source: UNAIDS/WHO, 2009		3,200 [2,000 - 4,100]*
Number and % of children in need receiving ART 2 Source: MOH, 2008	2,897	89% [70% - >95%]*
PREVENT INFECTION AMONG ADOLESCENTS AND Y	OUNC	PEOPLE

Estimated HIV prevalence among young people aged 15-24

% of young people aged 15–24 with multiple

Number of HIV+ pregnant women receiving ARVs for PMTCT

8,221

2006

1,155

2006

8.772

2007

2,123

2007

Number of children in need receiving ART

10,811

2008

2,897

2008

15,000

12,000

9,000 6,000 3,000 0

5,000 4,000

3,000

2,000

1,000

Source: UNAIDS, 2008 FSW: IDU: HIV prevalence among most-at-risk populations _ Knowledge of HIV prevention among young people aged 15-24 M: 52.3% F: 52.1% Source: DHS. 2006-2007 4 9% F: 7.4% Sex before age 15 among young people aged 15–19 M: Source: DHS, 2006-2007 % of young people aged 15-24 who had sex with more than one partner in the last 12 months 9.8% F: 2.1% M: Source: DHS 2006-2007 Condom use at last sex among young people aged 15-24 with multiple partners M: 66.7% F: 50.7% Source: DHS. 2006-2007 98% % of sex workers who used a condom with their most recent client M٠ F١ Source: UNAIDS, 2008 % of IDUs who used sterile equipment at last injection % of men who used a condom the last time they had sex with a male partner

M:

5.8%

F: 22.6%

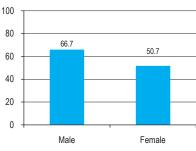
PROTECT AND SUPPORT CHILDREN AFFECTED BY HIV AND AIDS

Estimated number of children orphaned by all causes Source: UNAIDS, 2008	96,000
Estimated number of children orphaned by AIDS Source: UNAIDS, 2008	56,000
Estimated number of double orphans by all causes Source: UNAIDS, 2008	37,000
Orphan school attendance ratio Source: DHS, 2006–2007	0.97
% of orphans receiving external support Source: DHS, 2006-2007	41.2%

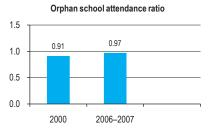
M/F = male/female; FSW = female sex workers; IDU = injecting drug users. Dash (-) means data not available.
* Represents the uncertainty range around the estimates.

Rev. December 2009

partners and who used a condom at last sex
2006–2007







Children and AIDS fact sheet: Syrian Arab Republic

Estimated adult HIV prevalence rate

PREVENT MOTHER-TO-CHILD TRANSMISSION OF HIV Antenatal care coverage Source: MICS, 2006		84%
Estimated number of births per year Source: UN Population Division, 2008		590,000
Estimated number of HIV+ pregnant women		-
Number and % of HIV+ pregnant women receiving ARVs for PMTCT Source: MOH, 2007	0	-
PROVIDE PAEDIATRIC HIV TREATMENT		
Estimated number of children living with HIV		-
Number and % of infants born to HIV+ women receiving cotrimoxazole prophylaxis within 2 months of birth	-	-
Number and % of infants born to HIV+ women receiving a virological test for HIV diagnosis within 2 months of birth	-	-
Estimated number of children in need of ART		-
Number and % of children in need receiving ART Source: MOH, 2007	4	-

PREVENT INFECTION AMONG ADOLESCENTS AND YOUNG PEOPLE

Estimated HIV prevalence among young people aged 15-24	M:	-	F:	-	
HIV prevalence among most-at-risk populations	FSW:	-	IDU:	-	
Knowledge of HIV prevention among young people aged 15–24 Source: MICS, 2006	M:	-	F:	7.2%	
Sex before age 15 among young people aged 15–19	M:	-	F:	-	
% of young people aged 15–24 who had sex with more than one partner in the last 12 months	M:	-	F:	-	
Condom use at last sex among young people aged 15–24 with multiple partners	M:	-	F:	-	
% of sex workers who used a condom with their most recent client	M:	-	F:	-	
% of IDUs who used sterile equipment at last injection				-	
% of men who used a condom the last time they had sex with a male partner				_	

PROTECT AND SUPPORT CHILDREN AFFECTED BY HIV AND AIDS

Estimated number of children orphaned by all causes	-
Estimated number of children orphaned by AIDS	-
Estimated number of double orphans by all causes	-
Orphan school attendance ratio	-
% of orphans receiving external support	-

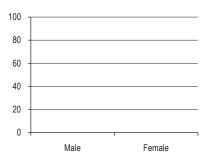
M/F = male/female; FSW = female sex workers; IDU = injecting drug users. Dash (-) means data not available. * Represents the uncertainty range around the estimates.

_

Number of children in need receiving ART

1,000	1
800	
600	
400	
400	
200	
200	4
0	+ <u> </u>
	2007

% of young people aged 15–24 with multiple partners and who used a condom at last sex



HIV prevalence among female sex workers (%)

100 -	
80 -	
60 -	
40 -	
20 -	
0 -	· · · · · · · · · · · · · · · · · · ·



Children and AIDS fact sheet: Tajikistan

Estimated adult HIV prevalence rate		0.3%	
Source: UNAIDS, 2008			
PREVENT MOTHER-TO-CHILD TRANSMISSION OF HIV			
Antenatal care coverage Source: Living Standards Measurement Survey, 2007		89%	
Estimated number of births per year Source: UN Population Division, 2008		193,000	
Estimated number of HIV+ pregnant women		-	
Number and % of HIV+ pregnant women receiving ARVs for PMTCT Source: MOH, 2008	21	-	
PROVIDE PAEDIATRIC HIV TREATMENT			
Estimated number of children living with HIV		-	
Number and % of infants born to HIV+ women receiving cotrimoxazole prophylaxis within 2 months of birth Source: MOH, 2007	1	-	
Number and % of infants born to HIV+ women receiving a virological test for HIV diagnosis within 2 months of birth Source: MOH, 2007	1	-	
Estimated number of children in need of ART Source: UNAIDS/WHO, 2009		-	
Number and % of children in need receiving ART Source: MOH, 2008	4	-	

PREVENT INFECTION AMONG ADOLESCENTS AND YOUNG PEOPLE

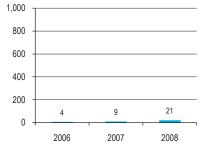
Estimated HIV prevalence among young people aged 15–24 Source: UNAIDS, 2008	M:	0.4%	F:	0.1%	
HIV prevalence among most-at-risk populations Source: UNAIDS, 2008	FSW:	3.7%	IDU:	23.5%	
Knowledge of HIV prevention among young people aged 15–24 Source: MICS, 2005	M:	-	F:	2.3%	
Sex before age 15 among young people aged 15–19	M:	-	F:	-	
% of young people aged 15–24 who had sex with more than one partner in the last 12 months	M:	-	F:	-	
Condom use at last sex among young people aged 15–24 with multiple partners	M:	-	F:	-	
% of sex workers who used a condom with their most recent client Source: UNAIDS, 2008	M:	-	F:	75%	
% of IDUs who used sterile equipment at last injection Source: UNAIDS, 2008				32%	
% of men who used a condom the last time they had sex with a male partner				-	

PROTECT AND SUPPORT CHILDREN AFFECTED BY HIV AND AIDS

Estimated number of children orphaned by all causes Source: UNAIDS, 2008	210,000
Estimated number of children orphaned by AIDS	-
Estimated number of double orphans by all causes Source: UNAIDS, 2008	12,000
Orphan school attendance ratio	-
% of orphans receiving external support	-

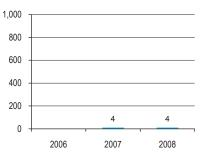
M/F = male/female; FSW = female sex workers; IDU = injecting drug users. Dash (-) means data not available.
* Represents the uncertainty range around the estimates.

Rev. December 2009

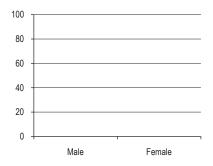


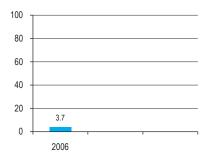
Number of HIV+ pregnant women receiving ARVs for PMTCT

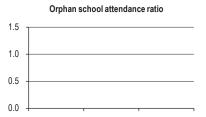
Number of children in need receiving ART



% of young people aged 15–24 with multiple partners and who used a condom at last sex







Children and AIDS fact sheet: Thailand

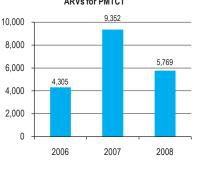
Estimated adult HIV prevalence rate	1.4%
Source: UNAIDS, 2008	

PREVENT MOTHER-TO-CHILD TRANSMISSION OF HIV Antenatal care coverage 98% Source: MICS, 2005-2006 Estimated number of births per year 977,000 Source: UN Population Division, 2008 Estimated number of HIV+ pregnant women 9,000 Source: UNAIDS/WHO, 2009 [2,700 - 17,000]* Number and % of HIV+ pregnant women receiving ARVs for PMTCT 5,769 _ Source: MOH, 2008 [33% - >95%]*

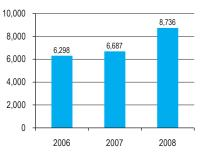
PROVIDE PAEDIATRIC HIV TREATMENT

Estimated number of children living with HIV Source: UNAIDS, 2008		14,000	
Number and % of infants born to HIV+ women receiving cotrimoxazole prophylaxis within 2 months of birth	-	-	
Number and % of infants born to HIV+ women receiving a virological test for HIV diagnosis within 2 months of birth	-	-	
Estimated number of children in need of ART Source: UNAIDS/WHO, 2009			
Number and % of children in need receiving ART Source: MOH, 2008	8,736		

Number of HIV+ pregnant women receiving ARVs for PMTCT



Number of children in need receiving ART



% of young people aged 15-24 with multiple

partners and who used a condom at last sex

PREVENT INFECTION AMONG ADOLESCENTS AND YOUNG PEOPLE

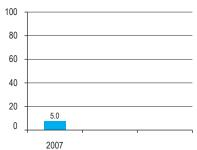
FREVENT INTECTION AMONG ADDLESCEN			ING FL	JFLL
Estimated HIV prevalence among young people aged 15–24 Source: UNAIDS, 2008	M:	1.2%	F:	1.2%
HIV prevalence among most-at-risk populations Source: UNAIDS, 2008	FSW:	5.0%	IDU: 2	8.8%
Knowledge of HIV prevention among young people aged 15–24 Source: MICS, 2005–2006	M:	-	F: 4	6.1%
Sex before age 15 among young people aged 15–19	M:	-	F:	-
% of young people aged 15–24 who had sex with more than one partner in the last 12 months	M:	-	F:	-
Condom use at last sex among young people aged 15–24 with multiple partners	M:	-	F:	-
% of sex workers who used a condom with their most recent client	M:	-	F:	-
% of IDUs who used sterile equipment at last injection				-
% of men who used a condom the last time they had sex with a male partner Source: UNAIDS, 2008				88%

PROTECT AND SUPPORT CHILDREN AFFECTED BY HIV AND AIDS

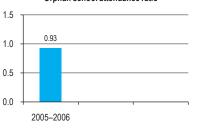
Estimated number of children orphaned by all causes Source: UNAIDS, 2008	1,300,000
Estimated number of children orphaned by AIDS	-
Estimated number of double orphans by all causes Source: UNAIDS, 2008	58,000
Orphan school attendance ratio Source: MICS, 2005–2006	0.93
% of orphans receiving external support Source: MICS, 2005–2006	21.4%

Male Female

HIV prevalence among female sex workers (%)



Orphan school attendance ratio



M/F = male/female; FSW = female sex workers; IDU = injecting drug users. Dash (-) means data not available. * Represents the uncertainty range around the estimates.

Children and AIDS fact sheet: The former Yugoslav Republic of Macedonia

<0.1%

Estimated adult HIV prevalence rate

Source: UNAIDS, 2008		
PREVENT MOTHER-TO-CHILD TRANSMISSION OF HIV Antenatal care coverage Source: Health Home Skopje, Institute for Mother and Child Health Protection, 2006		94%
Estimated number of births per year Source: UN Population Division, 2008		22,000
Estimated number of HIV+ pregnant women		-
Number and % of HIV+ pregnant women receiving ARVs for PMTCT Source: MOH, 2008	0	-
PROVIDE PAEDIATRIC HIV TREATMENT		
Estimated number of children living with HIV		-
Number and % of infants born to HIV+ women receiving cotrimoxazole prophylaxis within 2 months of birth Source: MOH, 2008	0	-
Number and % of infants born to HIV+ women receiving a virological test for HIV diagnosis within 2 months of birth Source: MOH, 2008	0	-
Estimated number of children in need of ART		-
Number and % of children in need receiving ART	1	-

PREVENT INFECTION AMONG ADOLESCENTS AND YOUNG PEOPLE

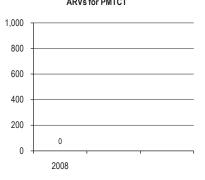
Estimated HIV prevalence among young people aged 15–24	M:	-	F:	-	
HIV prevalence among most-at-risk populations Source: UNAIDS, 2008	FSW:	0.0%	IDU:	0.8%	
Knowledge of HIV prevention among young people aged 15–24 Source: MICS, 2005–2006	M:	-	F:	26.6%	
Sex before age 15 among young people aged 15–19 Source: MICS, 2005–2006	M:	-	F:	0.6%	
% of young people aged 15–24 who had sex with more than one partner in the last 12 months Source: MICS, 2005–2006	M:	-	F:	1.1%	
Condom use at last sex among young people aged 15–24 with multiple partners Source: MICS, 2005–2006	M:	-	F:	36.2%	
% of sex workers who used a condom with their most recent client Source: UNAIDS, 2008	M:	93%	F:	75%	
% of IDUs who used sterile equipment at last injection Source: UNAIDS, 2008				73%	
% of men who used a condom the last time they had sex with a male partner Source: UNAIDS, 2008				56%	

PROTECT AND SUPPORT CHILDREN AFFECTED BY HIV AND AIDS

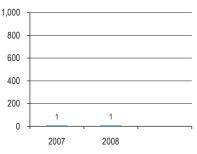
Estimated number of children orphaned by all causes	-
Estimated number of children orphaned by AIDS	-
Estimated number of double orphans by all causes	-
Orphan school attendance ratio	-
% of orphans receiving external support	_

M/F = male/female; FSW = female sex workers; IDU = injecting drug users. Dash (-) means data not available.
* Represents the uncertainty range around the estimates.

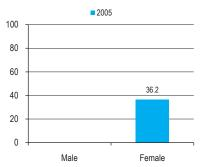
Number of HIV+ pregnant women receiving ARVs for PMTCT

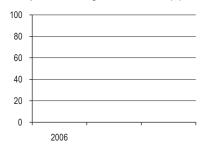


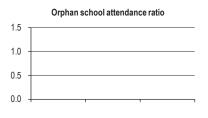
Number of children in need receiving ART



% of young people aged 15–24 with multiple partners and who used a condom at last sex







Children and AIDS fact sheet: Timor-Leste

Estimated adult HIV prevalence rate

Source: MOH, 2008

PREVENT MOTHER-TO-CHILD TRANSMISSION OF HIV Antenatal care coverage 61% Source: DHS, 2003 Estimated number of births per year 44,000 Source: UN Population Division, 2008 Estimated number of HIV+ pregnant women Number and % of HIV+ pregnant women receiving ARVs for PMTCT 1 Source: MOH, 2008 **PROVIDE PAEDIATRIC HIV TREATMENT** Estimated number of children living with HIV Number and % of infants born to HIV+ women receiving cotrimoxazole prophylaxis within 2 months of birth Number and % of infants born to HIV+ women receiving a virological test for HIV diagnosis within 2 months of birth Estimated number of children in need of ART Number and % of children in need receiving ART 3

PREVENT INFECTION AMONG ADOLESCENTS AND YOUNG PEOPLE

Estimated HIV prevalence among young people aged 15–24	M:	-	F:	-	
HIV prevalence among most-at-risk populations	FSW:	-	IDU:	-	
Knowledge of HIV prevention among young people aged 15–24	M:	-	F:	-	
Sex before age 15 among young people aged 15–19	M:	-	F:	-	
% of young people aged 15–24 who had sex with more than one partner in the last 12 months	M:	-	F:	-	
Condom use at last sex among young people aged 15–24 with multiple partners	M:	-	F:	-	
% of sex workers who used a condom with their most recent client	M:	-	F:	-	
% of IDUs who used sterile equipment at last injection				-	
% of men who used a condom the last time they had sex with a male partner				-	

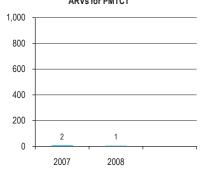
PROTECT AND SUPPORT CHILDREN AFFECTED BY HIV AND AIDS

Estimated number of children orphaned by all causes Source: UNAIDS, 2008	48,000	
Estimated number of children orphaned by AIDS	-	
Estimated number of double orphans by all causes Source: UNAIDS, 2008	3,800	
Orphan school attendance ratio	-	
% of orphans receiving external support	-	

M/F = male/female; FSW = female sex workers; IDU = injecting drug users. Dash (-) means data not available.
* Represents the uncertainty range around the estimates.

Number of HIV+ pregnant women receiving ARVs for PMTCT

_



Number of children in need receiving ART

1


,000	T		 	 	
800	-				
600	-				
400	-				
200	_				
٥		3			
0	-	2008		1	
		2000			

% of young people aged 15-24 with multiple partners and who used a condom at last sex

100	1	
80		
60		
40		
20		
0		
	Male	Female

HIV prevalence among female sex workers (%)

100 ·	
80 -	
60 ·	
40 -	
20 -	
0 -	· · · · · · · · · · · · · · · · · · ·



Children and AIDS fact sheet: Togo

Estimated adult HIV prevalence rate		3.3%	_
Source: UNAIDS, 2008			
PREVENT MOTHER-TO-CHILD TRANSMISSION OF HIV	/		
Antenatal care coverage Source: MICS, 2006		84%	
Estimated number of births per year Source: UN Population Division, 2008		213,000	
Estimated number of HIV+ pregnant women Source: UNAIDS/WHO, 2009		6,300 [3,100 – 9,800]*	
Number and % of HIV+ pregnant women receiving ARVs for PMTCT Source: MOH, 2008	1,127	18% [12% – 37%]*	
PROVIDE PAEDIATRIC HIV TREATMENT			
Estimated number of children living with HIV Source: UNAIDS, 2008		10,000	
Number and % of infants born to HIV+ women receiving cotrimoxazole prophylaxis within 2 months of birth Source: MOH, 2008	737	12%	
Number and % of infants born to HIV+ women receiving a virological test for HIV diagnosis within 2 months of birth	_	_	
Estimated number of children in need of ART Source: UNAIDS/WHO, 2009		3,100 [1,400 – 5,000]*	
Number and % of children in need receiving ART Source: MOH, 2008	672	22% [14% - 49%]*	

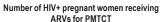
PREVENT INFECTION AMONG ADOLESCENTS AND YOUNG PEOPLE

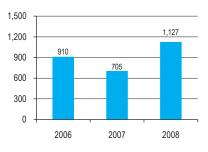
Estimated HIV prevalence among young people aged 15–24 Source: UNAIDS, 2008	M:	0.8%	F:	2.4%	
HIV prevalence among most-at-risk populations Source: UNAIDS, 2008	FSW:	29.3%	IDU:	-	
Knowledge of HIV prevention among young people aged 15–24 Source: MICS, 2006	M:	-	F:	15.3%	
Sex before age 15 among young people aged 15–19 Source: MICS, 2006	M:	-	F:	12.4%	
% of young people aged 15–24 who had sex with more than one partner in the last 12 months Source: MICS, 2006	M:	-	F:	2.7%	
Condom use at last sex among young people aged 15–24 with multiple partners Source: MICS, 2006	e M:	-	F:	50.1%	
% of sex workers who used a condom with their most recent client Source: UNAIDS, 2008	M:	76%	F:	84%	
% of IDUs who used sterile equipment at last injection				-	
% of men who used a condom the last time they had sex with a male partner Source: UNAIDS, 2008				60%	

PROTECT AND SUPPORT CHILDREN AFFECTED BY HIV AND AIDS

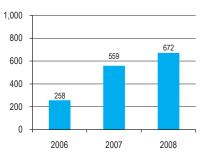
Estimated number of children Source: UNAIDS, 2008	orphaned by all causes	260,000
Estimated number of children Source: UNAIDS, 2008	orphaned by AIDS	68,000
Estimated number of double of Source: UNAIDS, 2008	orphans by all causes	23,000
Orphan school attendance rai Source: MICS, 2006	tio	0.94
% of orphans receiving extern Source: MICS, 2006	al support	6.0%

M/F = male/female; FSW = female sex workers; IDU = injecting drug users. Dash (-) means data not available.
* Represents the uncertainty range around the estimates.

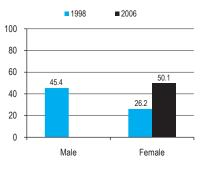




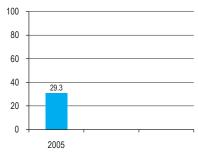
Number of children in need receiving ART



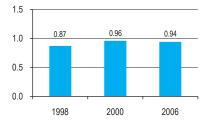
% of young people aged 15–24 with multiple partners and who used a condom at last sex



HIV prevalence among female sex workers (%)



Orphan school attendance ratio



Children and AIDS fact sheet: Tonga

Estimated adult HIV prevalence rate

PREVENT MOTHER-TO-CHILD TRANSMISSION OF HIV

Antenatal care coverage		-
Estimated number of births per year Source: UN Population Division, 2008	:	3,000
Estimated number of HIV+ pregnant women		-
Number and % of HIV+ pregnant women receiving ARVs for PMTCT	-	-

PROVIDE PAEDIATRIC HIV TREATMENT

Estimated number of children living with HIV		-
Number and % of infants born to HIV+ women receiving cotrimoxazole prophylaxis within 2 months of birth	-	_
Number and % of infants born to HIV+ women receiving a virological test for HIV diagnosis within 2 months of birth	-	_
Estimated number of children in need of ART		-
Number and % of children in need receiving ART Source: MOH, 2008	0	-

PREVENT INFECTION AMONG ADOLESCENTS AND YOUNG PEOPLE

Estimated HIV prevalence among young people aged 15–24	M:	-	F:	-
HIV prevalence among most-at-risk populations	FSW:	-	IDU:	-
Knowledge of HIV prevention among young people aged 15–24	M:	-	F:	-
Sex before age 15 among young people aged 15–19	M:	-	F:	-
% of young people aged 15–24 who had sex with more than one partner in the last 12 months	M:	-	F:	-
Condom use at last sex among young people aged 15–24 with multiple partners	M:	-	F:	-
% of sex workers who used a condom with their most recent client	M:	-	F:	-
% of IDUs who used sterile equipment at last injection				-
% of men who used a condom the last time they had sex with a male partner				_
PROTECT AND SUPPORT CHILDREN AFFEC	IED BI	HIV	AND A	IDS

timated number of children orphaned by all causes

Estimated number of children orphaned by AIDS	-
Estimated number of double orphans by all causes	-
Orphan school attendance ratio	-
% of orphans receiving external support	_

M/F = male/female; FSW = female sex workers; IDU = injecting drug users. Dash (–) means data not available. * Represents the uncertainty range around the estimates.

Number of HIV+ pregnant women receiving ARVs for PMTCT

_

1,000	1
800	
600	
400	
200	
0	ļ,

Number of children in need receiving ART


1,000	1
800	
600	
400	
200	
0	+ · · · · · · · · · · · · · · · · · · ·
	2008

% of young people aged 15–24 with multiple partners and who used a condom at last sex

100	T		
80	-		
60	+		
40			
20	+		
0	ļ		1
		Male	Female

HIV prevalence among female sex workers (%)

100 -	
80 -	
60 -	
40 -	
20	
0 -	ļ



Children and AIDS fact sheet: Trinidad and Tobago

Estimated adult HIV prevalence rate	1.5%	
Source: UNAIDS, 2008		
PREVENT MOTHER-TO-CHILD TRANSMISSION OF HIV		
Antenatal care coverage Source: MICS, 2006	96%	
Estimated number of births per year Source: UN Population Division, 2008	20,000	
Estimated number of HIV+ pregnant women	-	
Number and % of HIV+ pregnant women receiving ARVs for PMTCT		
PROVIDE PAEDIATRIC HIV TREATMENT Estimated number of children living with HIV	-	
Number and % of infants born to HIV+ women receiving cotrimoxazole		
prophylaxis within 2 months of birth		
Number and % of infants born to HIV+ women receiving a virological test for HIV diagnosis within 2 months of birth		
Estimated number of children in need of ART	-	
Number and % of children in need receiving ART		

PREVENT INFECTION AMONG ADOLESCENTS AND YOUNG PEOPLE

TREVENT IN ECTION AMONG ADDLESCENT				LOFL	
Estimated HIV prevalence among young people aged 15–24 Source: UNAIDS, 2008	M:	0.3%	F:	1.0%	
HIV prevalence among most-at-risk populations	FSW:	-	IDU:	-	
Knowledge of HIV prevention among young people aged 15–24 Source: MICS, 2006	M:	-	F:	53.6%	
Sex before age 15 among young people aged 15–19 Source: MICS, 2006	M:	-	F:	4.7%	
% of young people aged 15–24 who had sex with more than one partner in the last 12 months Source: MICS, 2006	M:	-	F:	3.4%	
Condom use at last sex among young people aged 15–24 with multiple partners Source: MICS, 2006	M:	-	F:	67.1%	
% of sex workers who used a condom with their most recent client	M:	-	F:	-	
% of IDUs who used sterile equipment at last injection				-	
% of men who used a condom the last time they had sex with a male partner Source: UNAIDS, 2008				47%	

PROTECT AND SUPPORT CHILDREN AFFECTED BY HIV AND AIDS

Estimated number of children orphaned by all causes Source: UNAIDS, 2008	20,000
Estimated number of children orphaned by AIDS	-
Estimated number of double orphans by all causes Source: UNAIDS, 2008	<1,000
Orphan school attendance ratio	-
% of orphans receiving external support	-

M/F = male/female; FSW = female sex workers; IDU = injecting drug users. Dash (–) means data not available. * Represents the uncertainty range around the estimates.

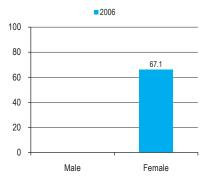
Rev. December 2009

Number of HIV+ pregnant women receiving ARVs for PMTCT		
1,000 ·		
800 -		
600 ·		
400 ·		
200 ·		
0 -	· · · · · · · · · · · · · · · · · · ·	

Number of children in need receiving ART


1,000	
800	
600	
400	
200	
0	ļ,

% of young people aged 15–24 with multiple partners and who used a condom at last sex



HIV prevalence among female sex workers (%)

100 -	
80 -	
60 -	
40 -	
20 -	
0 -	· · · · · · · · · · · · · · · · · · ·



Children and AIDS fact sheet: Tunisia

Estimated adult HIV prevalence rate		0.1%	
Source: UNAIDS, 2008			-
PREVENT MOTHER-TO-CHILD TRANSMISSION OF HIV			
Antenatal care coverage Source: MICS, 2006		96%	
Estimated number of births per year Source: UN Population Division, 2008		164,000	
Estimated number of HIV+ pregnant women Source: UNAIDSWHO, 2009		<100 [<100]*	
Number and % of HIV+ pregnant women receiving ARVs for PMTCT Source: MOH, 2008	1	[2% – 7%]*	
PROVIDE PAEDIATRIC HIV TREATMENT			
Estimated number of children living with HIV		-	
Number and % of infants born to HIV+ women receiving cotrimoxazole prophylaxis within 2 months of birth	-	-	
Number and % of infants born to HIV+ women receiving a virological test for HIV diagnosis within 2 months of birth	_	-	
Estimated number of children in need of ART Source: UNAIDS/WHO, 2009		 [<100]*	
Number and % of children in need receiving ART Source: MOH, 2008	10	_ [38% - >95%]*	

PREVENT INFECTION AMONG ADOLESCENTS AND YOUNG PEOPLE

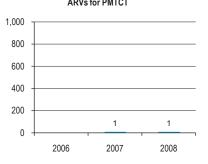
Estimated HIV prevalence among young people aged 15–24 Source: UNAIDS, 2008	M:	0.1%	F:	<0.1%
HIV prevalence among most-at-risk populations Source: UNAIDS, 2008	FSW:	0.0%	IDU:	-
Knowledge of HIV prevention among young people aged 15–24	M:	-	F:	-
Sex before age 15 among young people aged 15–19	M:	-	F:	-
% of young people aged 15–24 who had sex with more than one partner in the last 12 months	M:	_	F:	-
Condom use at last sex among young people aged 15–24 with multiple partners	M:	-	F:	-
% of sex workers who used a condom with their most recent client	M:	-	F:	-
% of IDUs who used sterile equipment at last injection				-
% of men who used a condom the last time they had sex with a male partner				-

PROTECT AND SUPPORT CHILDREN AFFECTED BY HIV AND AIDS

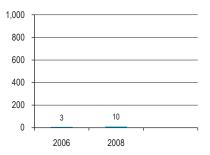
Estimated number of children orphaned by all causes Source: UNAIDS, 2008	130,000
Estimated number of children orphaned by AIDS	-
Estimated number of double orphans by all causes Source: UNAIDS, 2008	3,900
Orphan school attendance ratio	-
% of orphans receiving external support	-

M/F = male/female; FSW = female sex workers; IDU = injecting drug users. Dash (-) means data not available.
* Represents the uncertainty range around the estimates.

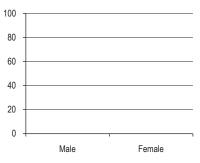
Number of HIV+ pregnant women receiving ARVs for PMTCT



Number of children in need receiving ART




% of young people aged 15–24 with multiple partners and who used a condom at last sex



HIV prevalence among female sex workers (%)

100		 	
80		 	
60			
40			
20			
0		 	
	2007		



Children and AIDS fact sheet: Turkey

Estimated adult HIV prevalence rate

PREVENT MOTHER-TO-CHILD TRANSMISSION OF HIV Antenatal care coverage Source: DHS, 2008		92%
Estimated number of births per year Source: UN Population Division, 2008		1,348,000
Estimated number of HIV+ pregnant women		-
Number and % of HIV+ pregnant women receiving ARVs for PMTCT Source: MOH, 2006	4	-
PROVIDE PAEDIATRIC HIV TREATMENT Estimated number of children living with HIV		_
Number and % of infants born to HIV+ women receiving cotrimoxazole prophylaxis within 2 months of birth	_	-
Number and % of infants born to HIV+ women receiving a virological test for HIV diagnosis within 2 months of birth	_	-
Estimated number of children in need of ART		-
Number and % of children in need receiving ART Source: MOH, 2007	9	-

PREVENT INFECTION AMONG ADOLESCENTS AND YOUNG PEOPLE

Estimated HIV prevalence among young people aged 15–24	M:	-	F:	-	
HIV prevalence among most-at-risk populations Source: UNAIDS, 2008	FSW:	1.6%	IDU:	1.5%	
Knowledge of HIV prevention among young people aged 15–24	M:	-	F:	-	
Sex before age 15 among young people aged 15–19	M:	-	F:	-	
% of young people aged 15–24 who had sex with more than one partner in the last 12 months	M:	-	F:	-	
Condom use at last sex among young people aged 15–24 with multiple partners	M:	-	F:	-	
% of sex workers who used a condom with their most recent client Source: UNAIDS, 2008	M:	-	F:	33%	
% of IDUs who used sterile equipment at last injection Source: UNAIDS, 2008				10%	
% of men who used a condom the last time they had sex with a male partner Source: UNAIDS, 2008				37%	

PROTECT AND SUPPORT CHILDREN AFFECTED BY HIV AND AIDS

Estimated number of children orphaned by all causes	-
Estimated number of children orphaned by AIDS	-
Estimated number of double orphans by all causes	-
Orphan school attendance ratio	-
% of orphans receiving external support	-

_ 400

1,000 800 600

200

0

_

4 2006

Number of children in need receiving ART

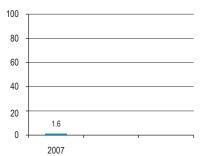
Number of HIV+ pregnant women receiving ARVs for PMTCT

1,000			
,			
800			
600	-		
400			
200			
	9	9	
0			
	2006	2007	

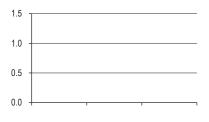
% of young people aged 15–24 with multiple partners and who used a condom at last sex

100				
80				
60				
40			 	
20				
0	<u> </u>			
		Male	Female	

HIV prevalence among female sex workers (%)



Orphan school attendance ratio



M/F = male/female; FSW = female sex workers; IDU = injecting drug users. Dash (-) means data not available.
* Represents the uncertainty range around the estimates.

Rev. December 2009

Children and AIDS fact sheet: Turkmenistan

Estimated adult HIV prevalence rate		<0.1%
Source: UNAIDS, 2008		
PREVENT MOTHER-TO-CHILD TRANSMI	SSION OF HIV	
Antenatal care coverage Source: MICS, 2006		99%
Estimated number of births per year Source: UN Population Division, 2008		111,000
Estimated number of HIV+ pregnant women		-
Number and % of HIV+ pregnant women receiving ARVs for PM1 Source: MOH, 2006	TCT 0	-
PROVIDE PAEDIATRIC HIV TREATMENT		
Estimated number of children living with HIV		-
Number and % of infants born to HIV+ women receiving cotrimox	azole	
prophylaxis within 2 months of birth	-	-
Number and % of infants born to HIV+ women receiving a virolog	ical	
test for HIV diagnosis within 2 months of birth	-	-
Estimated number of children in need of ART		
		-
Number and % of children in need receiving ART	0	-
Source: MOH, 2006		

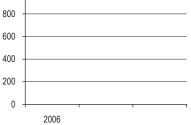
PREVENT INFECTION AMONG ADOLESCENTS AND YOUNG PEOPLE

Estimated HIV prevalence among young people aged 15–24	M:	-	F:	-	
HIV prevalence among most-at-risk populations	FSW:	-	IDU:	-	
Knowledge of HIV prevention among young people aged 15–24 Source: MICS, 2006	M:	-	F:	4.8%	
Sex before age 15 among young people aged 15–19	M:	-	F:	-	
% of young people aged 15–24 who had sex with more than one partner in the last 12 months	M:	-	F:	-	
Condom use at last sex among young people aged 15–24 with multiple partners	M:	_	F:	-	
% of sex workers who used a condom with their most recent client	M:	-	F:	-	
% of IDUs who used sterile equipment at last injection				-	
% of men who used a condom the last time they had sex with a male partner				-	
PROTECT AND SUPPORT CHILDREN AFFECTED BY HIV AND AIDS					

Estimated number of children orphaned by all causes	-
Estimated number of children orphaned by AIDS	-
Estimated number of double orphans by all causes	-
Orphan school attendance ratio	-
% of orphans receiving external support	-

Number of HIV+ pregnant women receiving ARVs for PMTCT 1,000

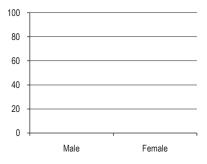
1




Number of children in need receiving ART

000	Т				
800	+			 	 -
600	+		 	 	 -
400	+		 		-
200	+				
0	1			-	h
		2006			

% of young people aged 15–24 with multiple partners and who used a condom at last sex



HIV prevalence among female sex workers (%)



Orphan school attendance ratio 1.5 1.0 0.5 0.0

M/F = male/female; FSW = female sex workers; IDU = injecting drug users. Dash (-) means data not available. * Represents the uncertainty range around the estimates.

Children and AIDS fact sheet: Tuvalu

Estimated adult HIV prevalence rate

PREVENT MOTHER-TO-CHILD TRANSMISSION OF HIV

Antenatal care coverage		97%
Source: DHS, 2007		
Estimated number of births per year		0
Source: UN Population Division, 2008		
Estimated number of HIV+ pregnant women		-
Number and % of HIV+ pregnant women receiving ARVs for PMTCT	-	-

PROVIDE PAEDIATRIC HIV TREATMENT . . .

Estimated number of children living with HIV		-
Number and % of infants born to HIV+ women receiving cotrimoxazole prophylaxis within 2 months of birth	_	_
Number and % of infants born to HIV+ women receiving a virological test for HIV diagnosis within 2 months of birth	_	_
Estimated number of children in need of ART		-
Number and % of children in need receiving ART Source: MOH, 2008	0	-

PREVENT INFECTION AMONG ADOLESCENTS AND YOUNG PEOPLE

Estimated HIV prevalence among young people aged 15–24	M:	-	F:	-
HIV prevalence among most-at-risk populations	FSW:	-	IDU:	-
Knowledge of HIV prevention among young people aged 15–24	M:	-	F:	-
Sex before age 15 among young people aged 15–19	M:	-	F:	-
% of young people aged 15–24 who had sex with more than one partner in the last 12 months	M:	-	F:	-
Condom use at last sex among young people aged 15–24 with multiple partners	M:	-	F:	-
% of sex workers who used a condom with their most recent client	M:	-	F:	-
% of IDUs who used sterile equipment at last injection				-
% of men who used a condom the last time they had sex with a male partner Source: UNAIDS, 2008				63%
PROTECT AND SUPPORT CHILDREN AFFECTED BY HIV AND AIDS Estimated number of children orphaned by all causes -				
Estimated number of children orphaned by AIDS				-
Estimated number of double orphans by all causes				-

Number of HIV+ pregnant women receiving ARVs for PMTCT

_

1,000	
800	
600	
400	
200	
0	· · · · · · · · · · · · · · · · · · ·

Number of children in need receiving ART

1,000	1
800	
600	
400	
200	
0	ļ,
	2008


% of young people aged 15-24 with multiple partners and who used a condom at last sex

100	1	
80		
60		
40		
20		
0	-	. <u> </u>
	Male	Female

HIV prevalence among female sex workers (%)

100 -	
80 -	
60 -	
40 -	
20 -	
0 -	

Orphan school attendance ratio



M/F = male/female; FSW = female sex workers; IDU = injecting drug users. Dash (-) means data not available.
* Represents the uncertainty range around the estimates.

Orphan school attendance ratio

% of orphans receiving external support

Rev. December 2009

Children and AIDS fact sheet: Uganda

Estimated adult HIV prevalence rate		5.4%	_
Source: UNAIDS, 2008			-
PREVENT MOTHER-TO-CHILD TRANSMISSION OF HI	V		
Antenatal care coverage Source: DHS, 2006		94%	
Estimated number of births per year Source: UN Population Division, 2008		1,466,000	
Estimated number of HIV+ pregnant women Source: UNAIDS/WHO, 2009	[44	82,000 120,000]*	
Number and % of HIV+ pregnant women receiving ARVs for PMTCT 4	1,598	50%	

PROVIDE PAEDIATRIC HIV TREATMENT

Source: MOH, 2008

Estimated number of children living with HIV Source: UNAIDS, 2008		130,000	
Number and % of infants born to HIV+ women receiving cotrimoxazole prophylaxis within 2 months of birth	-	_	
Number and % of infants born to HIV+ women receiving a virological test for HIV diagnosis within 2 months of birth	-	-	
Estimated number of children in need of ART Source: UNAIDS/WHO, 2009		42,000 [23,000 - 60,000]*	
Number and % of children in need receiving ART Source: MOH, 2008	13,413	32% [23% – 59%]*	

PREVENT INFECTION AMONG ADOLESCENTS AND YOUNG PEOPLE

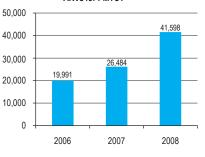
					-
Estimated HIV prevalence among young people aged 15–24 Source: UNAIDS, 2008	M:	1.3%	F:	3.9%	
HIV prevalence among most-at-risk populations	FSW:	-	IDU:	-	
Knowledge of HIV prevention among young people aged 15–24 Source: DHS, 2006	M:	38.2%	F:	31.9%	
Sex before age 15 among young people aged 15–19 Source: DHS, 2006	M:	13.9%	F:	11.8%	
% of young people aged 15–24 who had sex with more than one partner in the last 12 months Source: DHS, 2006	M:	9.3%	F:	1.7%	
Condom use at last sex among young people aged 15–24 with multiple partners Source: DHS, 2006	M:	45.2%	F:	39.4%	
% of sex workers who used a condom with their most recent client	M:	-	F:	-	
% of IDUs who used sterile equipment at last injection				-	
% of men who used a condom the last time they had sex with a male partner				_	

PROTECT AND SUPPORT CHILDREN AFFECTED BY HIV AND AIDS

Estimated number of children orphaned by all causes Source: UNAIDS, 2008	2,500,000
Estimated number of children orphaned by AIDS Source: UNAIDS, 2008	1,200,000
Estimated number of double orphans by all causes Source: UNAIDS, 2008	620,000
Orphan school attendance ratio Source: DHS, 2006	0.96
% of orphans receiving external support Source: DHS, 2006	10.7%

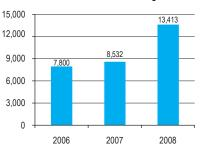
M/F = male/female; FSW = female sex workers; IDU = injecting drug users. Dash (-) means data not available.
* Represents the uncertainty range around the estimates.

Number of HIV+ pregnant women receiving ARVs for PMTCT

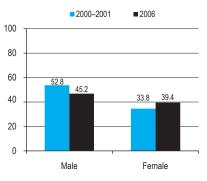



Number of children in need receiving ART

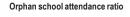
[36% - 95%]*

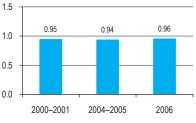


% of young people aged 15–24 with multiple partners and who used a condom at last sex









Children and AIDS fact sheet: Ukraine

Estimated adult HIV prevalence rate		1.6%	
Source: UNAIDS, 2008			
PREVENT MOTHER-TO-CHILD TRANSMISSION	OF HIV		
Antenatal care coverage Source: DHS, 2007		99%	
Estimated number of births per year Source: UN Population Division, 2008		459,000	
Estimated number of HIV+ pregnant women Source: UNAIDS/WHO, 2009		2,600 [1,200 – 4,100]*	
Number and % of HIV+ pregnant women receiving ARVs for PMTCT Source: MOH, 2008	3,368	* [82% – >95%]*	
PROVIDE PAEDIATRIC HIV TREATMENT			
Estimated number of children living with HIV			
		_	
Number and % of infants born to HIV+ women receiving cotrimoxazole			
prophylaxis within 2 months of birth	2,817	>95%	
Source: MOH, 2008			
Number and % of infants born to HIV+ women receiving a virological test for HIV diagnosis within 2 months of birth	1.473	57%	
Source: MOH, 2008	1,+70	5170	
Estimated number of children in need of ART Source: UNAIDS/WHO, 2009		 [<500 – 1,600]*	
Number and % of children in need receiving ART	1,256	_	
Source: MOH, 2008		[80% - >95%]*	
DREVENT INFECTION AMONG ADOL ESCENTS			

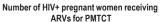
PREVENT INFECTION AMONG ADOLESCENTS AND YOUNG PEOPLE

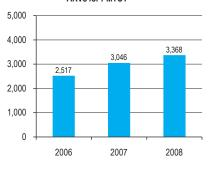
	• /				
Estimated HIV prevalence among young people aged 15–24 Source: UNAIDS, 2008	M:	1.5%	F:	1.5%	
HIV prevalence among most-at-risk populations Source: UNAIDS, 2008	FSW:	4.0%	IDU:	61.2%	
Knowledge of HIV prevention among young people aged 15–24 Source: DHS, 2007	M:	42.8%	F:	44.8%	
Sex before age 15 among young people aged 15–19 Source: DHS, 2007	M:	2.9%	F:	1.0%	
% of young people aged 15–24 who had sex with more than one partner in the last 12 months Source: DHS, 2007	M:	16.2%	F:	3.1%	
Condom use at last sex among young people aged 15–24 with multiple partners Source: DHS, 2007	M:	63.7%	F:	62.7%	
% of sex workers who used a condom with their most recent client Source: UNAIDS, 2008	M:	-	F:	86%	
% of IDUs who used sterile equipment at last injection Source: UNAIDS, 2008				84%	
% of men who used a condom the last time they had sex with a male partner Source: UNAIDS, 2008				39%	

PROTECT AND SUPPORT CHILDREN AFFECTED BY HIV AND AIDS

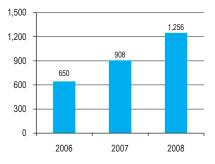
Estimated number of children orphaned by all causes Source: UNAIDS, 2008	1,000,000
Estimated number of children orphaned by AIDS	-
Estimated number of double orphans by all causes Source: UNAIDS, 2008	41,000
Orphan school attendance ratio Source: State Statistics Committee, 2005	0.98
% of orphans receiving external support	-

M/F = male/female; FSW = female sex workers; IDU = injecting drug users. Dash (-) means data not available.
* Represents the uncertainty range around the estimates.

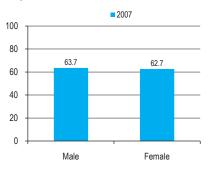




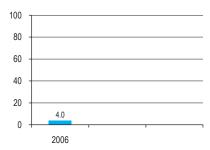
Number of children in need receiving ART



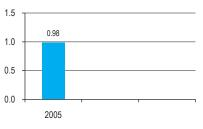
% of young people aged 15–24 with multiple partners and who used a condom at last sex



HIV prevalence among female sex workers (%)







Rev. December 2009

Children and AIDS fact sheet: United Arab Emirates

Estimated adult HIV prevalence rate

PREVENT MOTHER-TO-CHILD TRANSMISSION OF HIV

Antenatal care coverage	-	
Estimated number of births per year Source: UN Population Division, 2008	63,000	
Estimated number of HIV+ pregnant women	-	
Number and % of HIV+ pregnant women receiving ARVs for PMTCT	-	

PROVIDE PAEDIATRIC HIV TREATMENT . . .

Estimated number of children living with HIV		-
Number and % of infants born to HIV+ women receiving cotrimoxazole prophylaxis within 2 months of birth	-	-
Number and % of infants born to HIV+ women receiving a virological test for HIV diagnosis within 2 months of birth	-	-
Estimated number of children in need of ART		-
Number and % of children in need receiving ART	-	-

PREVENT INFECTION AMONG ADOLESCENTS AND YOUNG PEOPLE

Estimated HIV prevalence among young people aged 15–24	M:	-	F:	-	
HIV prevalence among most-at-risk populations	FSW:	-	IDU:	-	
Knowledge of HIV prevention among young people aged 15–24	M:	-	F:	-	
Sex before age 15 among young people aged 15–19	M:	-	F:	-	
% of young people aged 15–24 who had sex with more than one partner in the last 12 months	M:	_	F:	-	
Condom use at last sex among young people aged 15–24 with multiple partners	M:	_	F:	-	
% of sex workers who used a condom with their most recent client	M:	-	F:	-	
% of IDUs who used sterile equipment at last injection				-	
% of men who used a condom the last time they had sex with a male partner				-	

PROTECT AND SUPPORT CHILDREN AFFECTED BY HIV AND AIDS

Estimated number of children orphaned by all causes	-
Estimated number of children orphaned by AIDS	-
Estimated number of double orphans by all causes	-
Orphan school attendance ratio	-
% of orphans receiving external support	-

M/F = male/female; FSW = female sex workers; IDU = injecting drug users. Dash (-) means data not available. * Represents the uncertainty range around the estimates.

Number of HIV+ pregnant women receiving ARVs for PMTCT 1,000 800 600 400 200 0

_

Number of children in need receiving ART


1,000 ·	
800 -	
600 ·	
400 -	
200 -	
0 -	

% of young people aged 15–24 with multiple partners and who used a condom at last sex

100		
80		
60		
40		
20		
0		·
	Male	Female

HIV prevalence among female sex workers (%)

100 -	
80 -	
60 -	
40 -	
20 -	
0 -	· · · · · · · · · · · · · · · · · · ·



Children and AIDS fact sheet: United Republic of Tanzania

6.2%

Estimated adult HIV prevalence rate Source: UNAIDS, 2008

PREVENT MOTHER-TO-CHILD TRANSMISSION OF HIV

Antenatal care coverage		76%	
Source: HMIS, 2007–2008			
Estimated number of births per year		1,771,000	
Source: UN Population Division, 2008			
Estimated number of HIV+ pregnant women		-	
Source: UNAIDS/WHO, 2009		[40,000 - 130,000]*	
Number and % of HIV+ pregnant women receiving ARVs for PMTCT	70,944	-	
Source: MOH, 2008		[53% - >95%]*	

PROVIDE PAEDIATRIC HIV TREATMENT

Estimated number of children living with HIV Source: UNAIDS, 2008		140,000	
Number and % of infants born to HIV+ women receiving cotrimoxazole prophylaxis within 2 months of birth	_	_	
Number and % of infants born to HIV+ women receiving a virological test for HIV diagnosis within 2 months of birth	_	_	
Estimated number of children in need of ART Source: UNAIDS/WHO, 2009		40,000 [20,000 - 66,000]*	
Number and % of children in need receiving ART Source: MOH, 2008	12,822	32% [20% - 65%]*	

PREVENT INFECTION AMONG ADOLESCENTS AND YOUNG PEOPLE

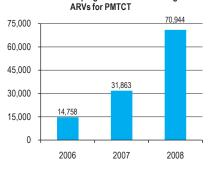
Estimated HIV prevalence among young people aged 15–24 Source: UNAIDS, 2008	M:	0.5%	F:	0.9%	
HIV prevalence among most-at-risk populations	FSW:	-	IDU:	-	
Knowledge of HIV prevention among young people aged 15–24 Source: HMIS, 2007–2008	M:	41.5%	F:	39.2%	
Sex before age 15 among young people aged 15–19 Source: HMIS, 2007-2008	M:	10.8%	F:	10.7%	
% of young people aged 15–24 who had sex with more than one partner in the last 12 months Source: HMIS, 2007–2008	M:	9.3%	F:	2.5%	
Condom use at last sex among young people aged 15–24 with multiple partners Source: HMIS, 2007–2008	M:	36.9%	F:	-	
% of sex workers who used a condom with their most recent client	M:	-	F:	-	
% of IDUs who used sterile equipment at last injection				-	
% of men who used a condom the last time they had sex with a male partner				_	

PROTECT AND SUPPORT CHILDREN AFFECTED BY HIV AND AIDS

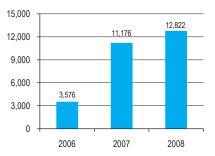
Estimated number of children orphaned by all causes Source: UNAIDS, 2008	2,600,000
Estimated number of children orphaned by AIDS Source: UNAIDS, 2008	970,000
Estimated number of double orphans by all causes Source: UNAIDS, 2008	490,000
Orphan school attendance ratio Source: HMIS, 2007–2008	0.97
% of orphans receiving external support Source: HMIS, 2007–2008	7.0%

M/F = male/female; FSW = female sex workers; IDU = injecting drug users. Dash (-) means data not available.
* Represents the uncertainty range around the estimates.

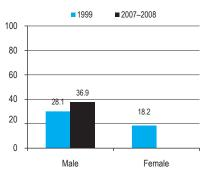
Number of HIV+ pregnant women receiving



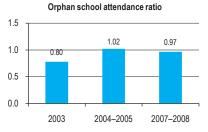
Number of children in need receiving ART



% of young people aged 15-24 with multiple partners and who used a condom at last sex







Children and AIDS fact sheet: Uruguay

Estimated adult HIV prevalence rate		0.6%
Source: UNAIDS, 2008		
PREVENT MOTHER-TO-CHILD TRANSMISSION OF HI	V	
Antenatal care coverage Source: Health Situation in the Americas, PAHO/WHO, 2007		97%
Estimated number of births per year Source: UN Population Division, 2008		50,000
Estimated number of HIV+ pregnant women		-
Number and % of HIV+ pregnant women receiving ARVs for PMTCT Source: MOH, 2006	53	-
PROVIDE PAEDIATRIC HIV TREATMENT		
Estimated number of children living with HIV		-
Number and % of infants born to HIV+ women receiving cotrimoxazole		
prophylaxis within 2 months of birth Source: MOH, 2006	70	-
Number and % of infants born to HIV+ women receiving a virological		
test for HIV diagnosis within 2 months of birth Source: MOH, 2006	70	-
Estimated number of children in need of ART		-
Number and % of children in need receiving ART Source: MOH, 2006	160	-

PREVENT INFECTION AMONG ADOLESCENTS AND YOUNG PEOPLE

Estimated HIV prevalence among young people aged 15–24 Source: UNAIDS, 2008	M:	0.6%	F:	0.3%	
HIV prevalence among most-at-risk populations	FSW:	-	IDU:	-	
Knowledge of HIV prevention among young people aged 15–24	M:	-	F:	-	
Sex before age 15 among young people aged 15– 19	M:	-	F:	-	
% of young people aged 15– 24 who had sex with more than one partner in the last 12 months	M:	-	F:	-	
Condom use at last sex among young people aged 15– 24 with multiple partners	M:	-	F:	-	
% of sex workers who used a condom with their most recent client	M:	-	F:	-	
% of IDUs who used sterile equipment at last injection				-	
% of men who used a condom the last time they had sex with a male partner				-	

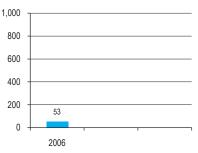
PROTECT AND SUPPORT CHILDREN AFFECTED BY HIV AND AIDS

Estimated number of children orphaned by all causes Source: UNAIDS, 2008	46,000
Estimated number of children orphaned by AIDS	-
Estimated number of double orphans by all causes Source: UNAIDS, 2008	1,000
Orphan school attendance ratio	-
% of orphans receiving external support	-

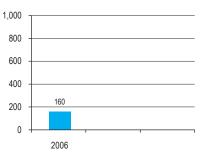
M/F = male/female; FSW = female sex workers; IDU = injecting drug users. Dash (-) means data not available.
* Represents the uncertainty range around the estimates.

Rev. December 2009

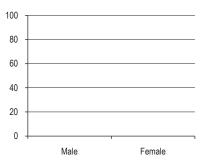
Number of HIV+ pregnant women receiving ARVs for PMTCT




Number of children in need receiving ART




% of young people aged 15–24 with multiple partners and who used a condom at last sex



HIV prevalence among female sex workers (%)





Children and AIDS fact sheet: Uzbekistan

Estimated adult HIV prevalence rate Source: UNAIDS, 2008		0.1%
PREVENT MOTHER-TO-CHILD TRANSMISSION OF HIV	/	
Antenatal care coverage Source: MICS, 2006		99%
Estimated number of births per year Source: UN Population Division, 2008		553,000
Estimated number of HIV+ pregnant women Source: UNAIDS/WHO, 2009		<500 [<200 - <1,000]*
Number and % of HIV+ pregnant women receiving ARVs for PMTCT Source: MOH, 2007	95	 [17% – 74%]*
PROVIDE PAEDIATRIC HIV TREATMENT		
Estimated number of children living with HIV		-
Number and % of infants born to HIV+ women receiving cotrimoxazole prophylaxis within 2 months of birth	-	-
Number and % of infants born to HIV+ women receiving a virological test for HIV diagnosis within 2 months of birth	-	-
Estimated number of children in need of ART Source: UNAIDS/WHO, 2009		_ [<100 – <200]*
Number and % of children in need receiving ART Source: MOH, 2007	225	

PREVENT INFECTION AMONG ADOLESCENTS AND YOUNG PEOPLE

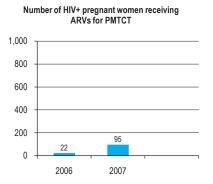
Estimated HIV prevalence among young people aged 15–24 Source: UNAIDS: 2008	M:	0.1%	F:	0.1%	
HIV prevalence among most-at-risk populations Source: UNAIDS, 2008	FSW:	4.7%	IDU:	17.9%	
Knowledge of HIV prevention among young people aged 15–24 Source: MICS, 2006	M:	-	F:	31.0%	
Sex before age 15 among young people aged 15–19	M:	-	F:	-	
% of young people aged 15–24 who had sex with more than one partner in the last 12 months Source: MICS, 2006	M:	-	F:	0.1%	
Condom use at last sex among young people aged 15–24 with multiple partners	M:	_	F:	-	
% of sex workers who used a condom with their most recent client Source: UNAIDS, 2008	M:	-	F:	65%	
% of IDUs who used sterile equipment at last injection Source: UNAIDS, 2008				23%	
% of men who used a condom the last time they had sex with a male partner Source: UNAIDS, 2008				61%	

PROTECT AND SUPPORT CHILDREN AFFECTED BY HIV AND AIDS

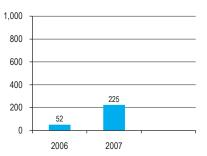
Estimated number of children orphaned by all causes Source: UNAIDS, 2008	690,000	
Estimated number of children orphaned by AIDS	-	
Estimated number of double orphans by all causes Source: UNAIDS, 2008	32,000	
Orphan school attendance ratio	-	
% of orphans receiving external support	-	

M/F = male/female; FSW = female sex workers; IDU = injecting drug users. Dash (-) means data not available.
* Represents the uncertainty range around the estimates.

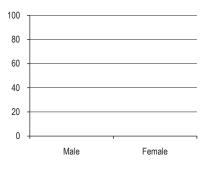
Rev. December 200

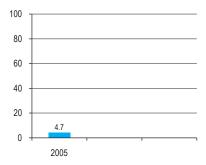


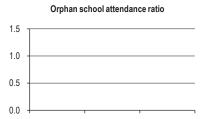
Number of children in need receiving ART



% of young people aged 15–24 with multiple partners and who used a condom at last sex







Children and AIDS fact sheet: Vanuatu

Estimated adult HIV prevalence rate

PREVENT MOTHER-TO-CHILD TRANSMISSION OF HIV		
Antenatal care coverage Source: MICS, 2007		84%
Estimated number of births per year Source: UN Population Division, 2008		7,000
Estimated number of HIV+ pregnant women		-
Number and % of HIV+ pregnant women receiving ARVs for PMTCT	-	-

PROVIDE PAEDIATRIC HIV TREATMENT . . .

Estimated number of children living with HIV		-
Number and % of infants born to HIV+ women receiving cotrimoxazole prophylaxis within 2 months of birth	_	-
Number and % of infants born to HIV+ women receiving a virological test for HIV diagnosis within 2 months of birth	-	-
Estimated number of children in need of ART		-
Number and % of children in need receiving ART Source: MOH, 2008	1	-

PREVENT INFECTION AMONG ADOLESCENTS AND YOUNG PEOPLE

Estimated HIV prevalence among young people aged 15-24	M:	-	F:	-	
HIV prevalence among most-at-risk populations	FSW:	-	IDU:	-	
Knowledge of HIV prevention among young people aged 15–24 Source: MICS, 2007	M:	-	F:	15.4%	
Sex before age 15 among young people aged 15–19	M:	-	F:	-	
% of young people aged 15–24 who had sex with more than one partner in the last 12 months	M:	-	F:	-	
Condom use at last sex among young people aged 15–24 with multiple partners	M:	-	F:	-	
% of sex workers who used a condom with their most recent client	M:	-	F:	-	
% of IDUs who used sterile equipment at last injection				-	
% of men who used a condom the last time they had sex with a male partner				_	

PROTECT AND SUPPORT CHILDREN AFFECTED BY HIV AND AIDS

Estimated number of children orphaned by all causes	-
Estimated number of children orphaned by AIDS	-
Estimated number of double orphans by all causes	-
Orphan school attendance ratio	-
% of orphans receiving external support	-

Number of HIV+ pregnant women receiving ARVs for PMTCT

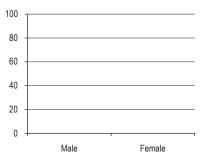
_

1,000	
800	
600	
400	
200	
0	· · · · · · · · · · · · · · · · · · ·


Number of children in need receiving ART

1,000	1
800	
600	
400	+
200	
200	1
0	
	2008


% of young people aged 15–24 with multiple partners and who used a condom at last sex



HIV prevalence among female sex workers (%)



Orphan school attendance ratio



M/F = male/female; FSW = female sex workers; IDU = injecting drug users. Dash (-) means data not available.
* Represents the uncertainty range around the estimates.

Children and AIDS fact sheet: Venezuela (Bolivarian Republic of)

_

Estimated adult HIV prevalence rate

PREVENT MOTHER-TO-CHILD TRANSMISSION OF HIV

Antenatal care coverage	-	
Estimated number of births per year Source: UN Population Division, 2008	599,000	
Estimated number of HIV+ pregnant women Source: UNAIDS/WHO, 2009	2,400 [1,200 – 4,100]*	
Number and % of HIV+ pregnant women receiving ARVs for PMTCT Source: MOH, 2006	310 – [8% − 27%]*	

PROVIDE PAEDIATRIC HIV TREATMENT

PREVENT INFECTION AMONG ADOLESCENTS AND YOUNG PEOPLE

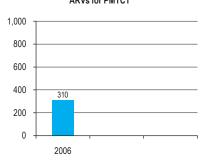
Estimated HIV prevalence among young people aged 15–24	M:	-	F:	-	
HIV prevalence among most-at-risk populations	FSW:	-	IDU:	-	
Knowledge of HIV prevention among young people aged 15–24	M:	-	F:	-	
Sex before age 15 among young people aged 15–19	M:	-	F:	-	
% of young people aged 15–24 who had sex with more than one partner in the last 12 months	M:	-	F:	-	
Condom use at last sex among young people aged 15–24 with multiple partners	M:	-	F:	-	
% of sex workers who used a condom with their most recent client	M:	-	F:	-	
% of IDUs who used sterile equipment at last injection				-	
% of men who used a condom the last time they had sex with a male partner				-	

PROTECT AND SUPPORT CHILDREN AFFECTED BY HIV AND AIDS

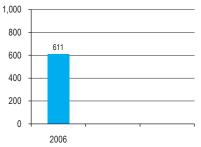
Estimated number of children orphaned by all causes Source: UNAIDS, 2008	430,000
Estimated number of children orphaned by AIDS	-
Estimated number of double orphans by all causes Source: UNAIDS, 2008	12,000
Orphan school attendance ratio	-
% of orphans receiving external support	-

M/F = male/female; FSW = female sex workers; IDU = injecting drug users. Dash (-) means data not available. * Represents the uncertainty range around the estimates.

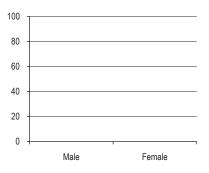
Rev. December 2009




Number of children in need receiving ART




% of young people aged 15–24 with multiple partners and who used a condom at last sex



HIV prevalence among female sex workers (%)





Children and AIDS fact sheet: Viet Nam

Estimated adult HIV prevalence rate	0.5%
Source: UNAIDS, 2008	
PREVENT MOTHER-TO-CHILD TRANSMISSION OF HIV	1
Antenatal care coverage Source: MICS, 2006	91%
Estimated number of births per year Source: UN Population Division, 2008	1,494,000
Estimated number of HIV+ pregnant women Source: UNAIDS/WHO, 2009	3,300 [1,600 – 5,100]*
Number and % of HIV+ pregnant women receiving ARVs for PMTCT 1 Source: MOH, 2008	,354 – _{[27% – 87%]*}
PROVIDE PAEDIATRIC HIV TREATMENT Estimated number of children living with HIV	-
Number and % of infants born to HIV+ women receiving cotrimoxazole prophylaxis within 2 months of birth	
Number and % of infants born to HIV+ women receiving a virological test for HIV diagnosis within 2 months of birth	
Estimated number of children in need of ART Source: UNAIDS/WHO, 2009	
Number and % of children in need receiving ART 1 Source: MOH, 2008	,462 – [58% – >95%]*

PREVENT INFECTION AMONG ADOLESCENTS AND YOUNG PEOPLE

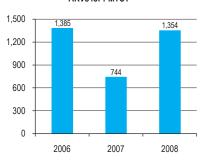
Estimated HIV prevalence among young people aged 15–24	M:	0.6%	F:	0.3%	
Source: UNAIDS, 2008		0.070	г.	0.3%	
HIV prevalence among most-at-risk populations Source: UNAIDS, 2008	FSW:	4.2%	IDU:	23.1%	
Knowledge of HIV prevention among young people aged 15–24 Source: MICS, 2006	M:	-	F:	43.6%	
Sex before age 15 among young people aged 15–19 Source: AIS, 2005	M:	0.3%	F:	0.5%	
% of young people aged 15–24 who had sex with more than one partner in the last 12 months Source: AIS, 2005	M:	0.3%	F:	0.0%	
Condom use at last sex among young people aged 15–24 with multipl partners	le M:	-	F:	-	
% of sex workers who used a condom with their most recent client Source: UNAIDS, 2008	M:	-	F:	97%	
% of IDUs who used sterile equipment at last injection Source: UNAIDS, 2008				89%	
% of men who used a condom the last time they had sex with a male partner Source: UNAIDS, 2008				61%	

PROTECT AND SUPPORT CHILDREN AFFECTED BY HIV AND AIDS

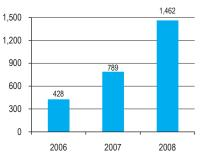
Estimated number of children orphaned by all causes Source: UNAIDS, 2008	1,500,000
Estimated number of children orphaned by AIDS	-
Estimated number of double orphans by all causes Source: UNAIDS, 2008	57,000
Orphan school attendance ratio	-
% of orphans receiving external support	-

M/F = male/female; FSW = female sex workers; IDU = injecting drug users. Dash (-) means data not available.
* Represents the uncertainty range around the estimates.

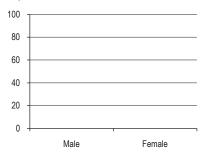
Number of HIV+ pregnant women receiving ARVs for PMTCT



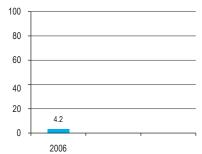
Number of children in need receiving ART




% of young people aged 15-24 with multiple partners and who used a condom at last sex



HIV prevalence among female sex workers (%)





Children and AIDS fact sheet: Yemen

Estimated adult HIV prevalence rate

PREVENT MOTHER-TO-CHILD TRANSMISSION OF HIV Antenatal care coverage Source: MICS, 2006		47%	
Estimated number of births per year Source: UN Population Division, 2008		846,000	
Estimated number of HIV+ pregnant women		-	
Number and % of HIV+ pregnant women receiving ARVs for PMTCT Source: MOH, 2008	3	-	
PROVIDE PAEDIATRIC HIV TREATMENT			
Estimated number of children living with HIV		-	
Number and % of infants born to HIV+ women receiving cotrimoxazole prophylaxis within 2 months of birth Source: MOH, 2008	1	-	
Number and % of infants born to HIV+ women receiving a virological test for HIV diagnosis within 2 months of birth Source: MOH, 2008	0	-	
Estimated number of children in need of ART		-	
Number and % of children in need receiving ART Source: MOH, 2008	9	-	

PREVENT INFECTION AMONG ADOLESCENTS AND YOUNG PEOPLE

Estimated HIV prevalence among young people aged 15-24	M:	-	F:	-	
HIV prevalence among most-at-risk populations	FSW:	-	IDU:	-	
Knowledge of HIV prevention among young people aged 15–24 Source: MICS, 2006	M:	-	F:	1.5%	
Sex before age 15 among young people aged 15–19	M:	-	F:	-	
% of young people aged 15–24 who had sex with more than one partner in the last 12 months	M:	-	F:	-	
Condom use at last sex among young people aged 15–24 with multiple partners	M:	-	F:	-	
% of sex workers who used a condom with their most recent client	M:	-	F:	-	
% of IDUs who used sterile equipment at last injection				-	
% of men who used a condom the last time they had sex with a male partner				-	

PROTECT AND SUPPORT CHILDREN AFFECTED BY HIV AND AIDS

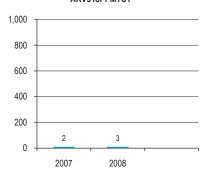
Estimated number of children orphaned by all causes	-
Estimated number of children orphaned by AIDS	-
Estimated number of double orphans by all causes	-
Orphan school attendance ratio	-
% of orphans receiving external support	_

M/F = male/female; FSW = female sex workers; IDU = injecting drug users. Dash (-) means data not available.
* Represents the uncertainty range around the estimates.

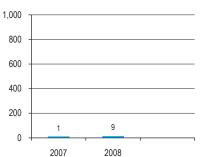
Rev. December 2009

Number of HIV+ pregnant women receiving ARVs for PMTCT

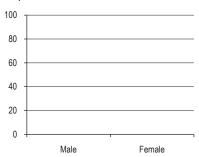
_



Number of children in need receiving ART




% of young people aged 15–24 with multiple partners and who used a condom at last sex



HIV prevalence among female sex workers (%)

100 -	
80 -	
60 -	
40 -	
20 -	
0 -	· · · · · · · · · · · · · · · · · · ·



Children and AIDS fact sheet: Zambia

Estimated adult HIV prevalence rate		15.2%	
Source: UNAIDS, 2008			
PREVENT MOTHER-TO-CHILD TRANSMISSION OF	HIV		
Antenatal care coverage Source: DHS. 2007		94%	
Estimated number of births per year		542.000	
Source: UN Population Division, 2008		542,000	
Estimated number of HIV+ pregnant women		70,000	
Source: UNAIDS/WHO, 2009		[38,000 - 96,000]*	
Number and % of HIV+ pregnant women receiving ARVs for PMTCT Source: MOH, 2008	41,286	59% [43% – >95%]*	

PROVIDE PAEDIATRIC HIV TREATMENT

Estimated number of children living with HIV Source: UNAIDS, 2008		95,000	
Number and % of infants born to HIV+ women receiving cotrimoxazole prophylaxis within 2 months of birth Source: MOH, 2008	19,040	27%	
Number and % of infants born to HIV+ women receiving a virological test for HIV diagnosis within 2 months of birth Source: MOH, 2008	19,044	27%	
Estimated number of children in need of ART Source: UNAIDS/WHO, 2009		34,000 [18,000 - 47,000]*	
Number and % of children in need receiving ART Source: MOH, 2008	18,040	53% [38% – >95%]*	

PREVENT INFECTION AMONG ADOLESCENTS AND YOUNG PEOPLE

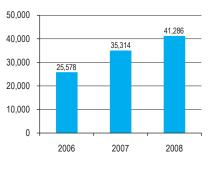
	• /				
Estimated HIV prevalence among young people aged 15–24 Source: UNAIDS, 2008	M:	3.6%	F:	11.3%	
HIV prevalence among most-at-risk populations Source: UNAIDS, 2008	FSW:	65.4%	IDU:	-	
Knowledge of HIV prevention among young people aged 15–24 Source: DHS, 2007	M:	36.9%	F:	34.0%	
Sex before age 15 among young people aged 15–19 Source: DHS, 2007	M:	16.2%	F:	12.3%	
% of young people aged 15–24 who had sex with more than one partner in the last 12 months Source: DHS, 2007	M:	8.8%	F:	1.5%	
Condom use at last sex among young people aged 15–24 with multiple partners Source: DHS, 2007	M:	43.1%	F:	41.5%	
% of sex workers who used a condom with their most recent client Source: UNAIDS, 2008	M:	72%	F:	82%	
% of IDUs who used sterile equipment at last injection				-	
% of men who used a condom the last time they had sex with a male partner				_	

PROTECT AND SUPPORT CHILDREN AFFECTED BY HIV AND AIDS

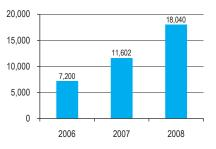
Estimated number of children orphaned by all causes Source: UNAIDS, 2008	1,100,000
Estimated number of children orphaned by AIDS Source: UNAIDS, 2008	600,000
Estimated number of double orphans by all causes Source: UNAIDS, 2008	390,000
Orphan school attendance ratio Source: DHS, 2007	0.93
% of orphans receiving external support Source: DHS, 2007	15.7%

M/F = male/female; FSW = female sex workers; IDU = injecting drug users. Dash (-) means data not available.
* Represents the uncertainty range around the estimates.

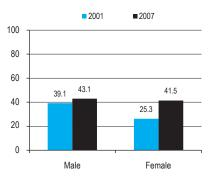
Number of HIV+ pregnant women receiving ARVs for PMTCT

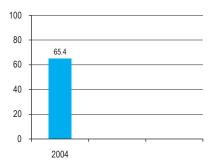


Number of children in need receiving ART

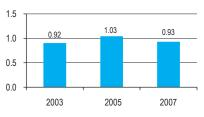


% of young people aged 15-24 with multiple partners and who used a condom at last sex





Orphan school attendance ratio



Children and AIDS fact sheet: Zimbabwe

Estimated adult HIV prevalence rate	15.3%
Source: UNAIDS, 2008	

PREVENT MOTHER-TO-CHILD TRANSMISSION OF HIV				
	Antenatal care coverage Source: DHS, 2005–2006		94%	
	Estimated number of births per year Source: UN Population Division, 2008		378,000	
	Estimated number of HIV+ pregnant women Source: UNAIDS/WHO, 2009		53,000 [29,000 – 73,000]*	
	Number and % of HIV+ pregnant women receiving ARVs for PMTCT Source: MOH, 2008	18,756	36% [26% - 64%]*	

PROVIDE PAEDIATRIC HIV TREATMENT

Estimated number of children living with HIV Source: UNAIDS, 2008		120,000	
Number and % of infants born to HIV+ women receiving cotrimoxazole prophylaxis within 2 months of birth Source: MOH, 2008	9,816	19%	
Number and % of infants born to HIV+ women receiving a virological test for HIV diagnosis within 2 months of birth	-	-	
Estimated number of children in need of ART Source: UNAIDS/WHO, 2009		37,000 [22,000 – 50,000]*	
Number and % of children in need receiving ART Source: MOH, 2008	13,254	36% [27% - 60%]*	

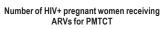
PREVENT INFECTION AMONG ADOLESCENTS AND YOUNG PEOPLE

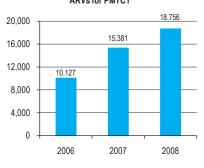
THEFENT IN ECHON ANONG ADDEEDDENT					
Estimated HIV prevalence among young people aged 15–24 Source: UNAIDS, 2008	M:	2.9%	F:	7.7%	
HIV prevalence among most-at-risk populations	FSW:	-	IDU:	-	
Knowledge of HIV prevention among young people aged 15–24 Source: DHS, 2005–2006	M:	45.6%	F:	43.7%	
Sex before age 15 among young people aged 15–19 Source: DHS, 2005–2006	M:	5.2%	F:	4.9%	
% of young people aged 15–24 who had sex with more than one partner in the last 12 months Source: DHS, 2005–2006	M:	7.1%	F:	0.9%	
Condom use at last sex among young people aged 15–24 with multiple partners Source: DHS, 2005-2006	M:	59.4%	F:	37.9%	
% of sex workers who used a condom with their most recent client Source: UNAIDS, 2008	M:	4%	F:	-	
% of IDUs who used sterile equipment at last injection				-	
% of men who used a condom the last time they had sex with a male partner				-	

PROTECT AND SUPPORT CHILDREN AFFECTED BY HIV AND AIDS

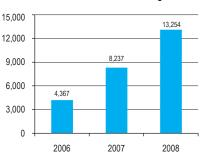
Estimated number of children orphaned by all causes Source: UNAIDS, 2008	1,300,000
Estimated number of children orphaned by AIDS Source: UNAIDS, 2008	1,000,000
Estimated number of double orphans by all causes Source: UNAIDS, 2008	600,000
Orphan school attendance ratio Source: DHS, 2005–2006	0.95
% of orphans receiving external support Source: DHS, 2005–2006	31.2%

M/F = male/female; FSW = female sex workers; IDU = injecting drug users. Dash (-) means data not available.
* Represents the uncertainty range around the estimates.

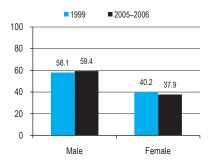




Number of children in need receiving ART

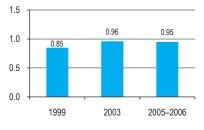


% of young people aged 15–24 with multiple partners and who used a condom at last sex





Orphan school attendance ratio



Acronyms Used in the Country Fact Sheets

AIDS	acquired immunodeficiency syndrome
AIS	AIDS Indicator Survey
ART	antiretroviral therapy
ARV	antiretroviral (drugs)
BSS	Behavioral Surveillance Survey
DHS	Demographic and Health Survey
EIM	Enquête Intégrale Auprès des Ménages (Comoros)
ENDEMAIN	Encuesta Demográfica y de Salud Materna e Infantil (Ecuador)
ENDESA	Encuesta Nicaragüense de Demografía y Salud
ENENSE	Enquête nationale sur l'état nutritionnel et le suivi des indicateurs de survie de l'enfant (Guinea)
FESAL	Encuesta Nacional de Salud Familiar (El Salvador)
FHS	Family Health Survey (Occupied Palestinian Territory)
FSW	female sex worker
GMHS	Ghana Maternal Health Survey
HIV	human immunodeficiency virus
HIV+	HIV-positive
HMIS	HIV/AIDS and Malaria Indicator Survey
IDSR	Inquérito Demográfico e de Saúde Reprodutiva (Cape Verde)
IDU	injecting drug user
INE	Instituto Nacional de Estatística (Cape Verde)
MICS	multiple indicator cluster surveys
MIS	Malaria Indicator Survey
МОН	Ministry of Health
NFHS	National Family Health Survey (India)
PAPFAM	Pan Arab Project for Family Health
РМТСТ	prevention of mother-to-child transmission (of HIV)
PNDS	Pesquisa Nacional de Demografia e Saúde da Mulher e da Criança (Brazil)
RHS	Reproductive Health Survey
SINASC	Sistema de Informações sobre Nascidos Vivos (Brazil)
UN	United Nations
UNAIDS	Joint United Nations Programme on HIV/AIDS
WHO	World Health Organization

United Nations Children's Fund 3 United Nations Plaza New York, NY 10017, USA Tel.: (+1 212) 326-7000 pubdoc@unicef.org www.unicef.org

UNAIDS Secretariat 20, avenue Appia CH-1211 Geneva 27 Switzerland Tel.: (+41 22) 791-3666 Fax: (+41 22) 791-4187 unaids@unaids.org www.unaids.org

World Health Organization 20, avenue Appia CH-1211 Geneva 27 Switzerland Tel.: (+ 41 22) 791-2111 Fax: (+ 41 22) 791-3111 info@who.int; publications@who.int www.who.int

Visit the Unite for Children, Unite against AIDS website www.uniteforchildren.org or contact us by email: aidscampaign@unicef.org



© United Nations Children's Fund (UNICEF)

ISBN: 978-92-806-4477-7

December 2009